DOCKETED	
Docket Number:	21-IEPR-06
Project Title:	Building Decarbonization and Energy Efficiency
TN #:	239131
Document Title:	Presentation - California Industrial Natural Gas Demand
Description:	S1.1C Melissa Jones, CEC
Filer:	Raquel Kravitz
Organization:	California Energy Commission
Submitter Role:	Commission Staff
Submission Date:	8/2/2021 11:03:08 AM
Docketed Date:	8/2/2021



California Energy Commission

California Industrial Natural Gas Demand Melissa Jones, Senior Energy Policy Specialist August 3, 2021



Gas Demand In California

- Residential & Small Commercial Space and water heating
- Commercial Restaurants, educational facilities, commercial laundries, health care, food processing, etc.
- Industrial Fuel and process heat
- Electric generation
 - Electric system reliability
 - o Renewable integration
- Transportation fuels
 - Oil refineries
 - CNG/RNG fueling stations
- Gas delivered to customers via extensive gas infrastructure



















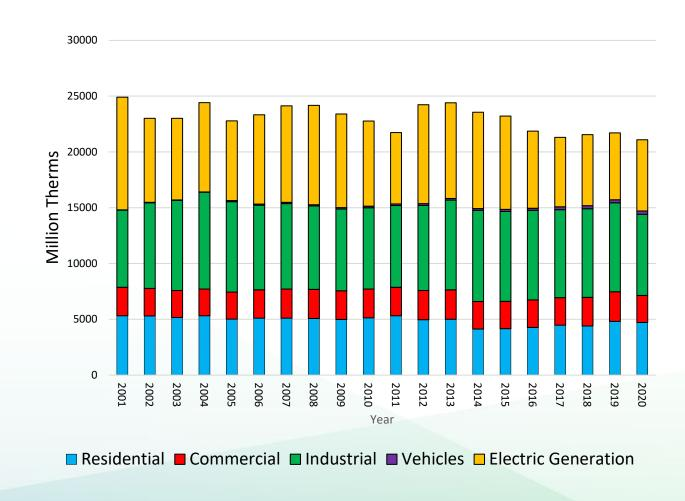


Images courtesy of the CEC, energystar.gov, Sacramento State University, National Park Service, UC Davis Medical Center, and CA Department of Industrial Relations.



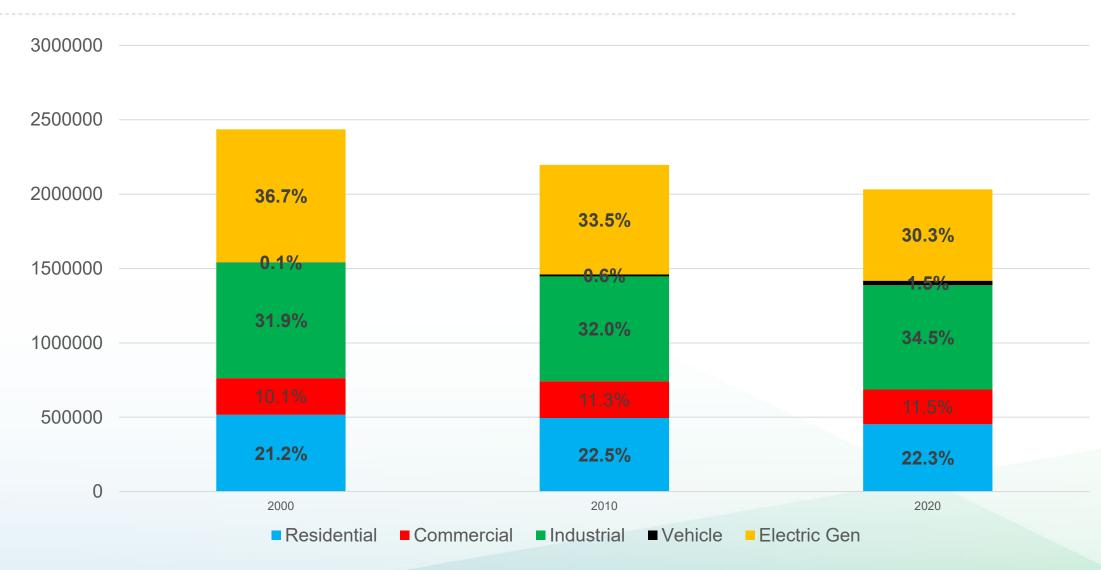
California Natural Gas Consumption Estimates (MM Therms)

- Annual gas demand varies from year to year depending on weather and economic conditions
- EG gas demand varies the most with weather and hydro conditions
- Non-EG demand relatively flat over the last two decades
- 2020 dip in industrial demand with COVID as refining was down



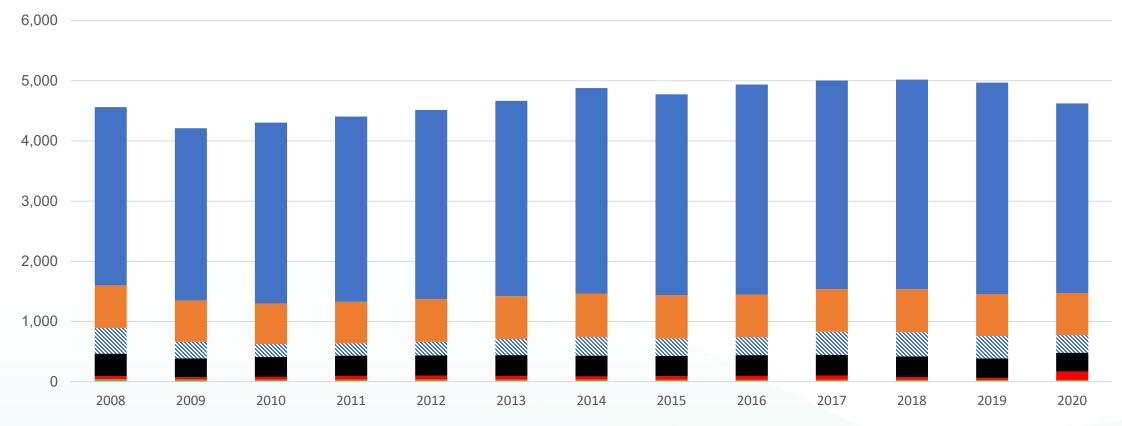


California Natural Gas Consumption





Industrial Demand by High-Level NAICS Subsectors (MMTherms)



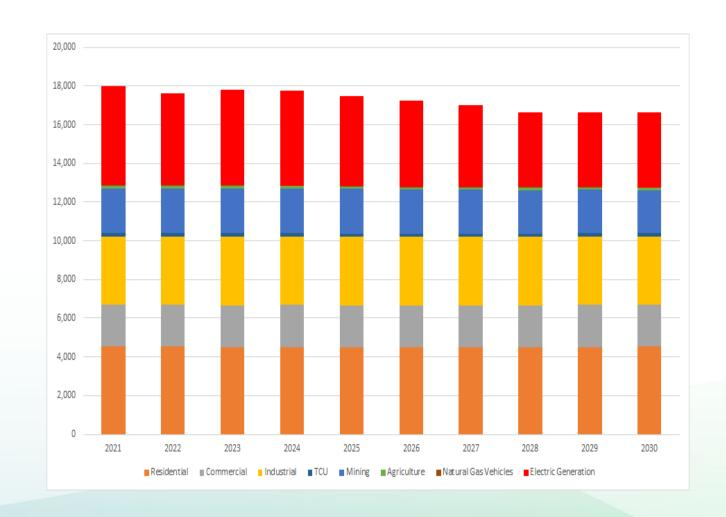
№ 211, 213 Oil and Gas Extraction

- 33 Prim & Fab Metal, Machinery, Comp & Electronic, Semicond, Electrical & Trans Equip, Furniture, Misc Mfg
- ■23 Construction
- ■212 Nonmetallic Mineral Mining and Quarrying, Metal Ore Mining
- ■51 Publishing



California Gas Demand 2020 - 2030 Baseline Forecast (MMTherms)

- CEC 2019 IEPR Forecast shows slight decline for residential commercial and industrial through 2030
- CEC Plexos modeling shows declining EG demand
- PG&E and SoCalGas forecasting decline of about 1% per year
- Industrial & Mining ranges from 31% to 33% of total gas demand





Thank You!