

2016 Building Energy Efficiency Standards

2016 STAFF WORKSHOP ON DRAFT LANGUAGE

LOW RISEDOCKETEDRESIDENTIAL14-BSTD-01TN 74154NOV 03 2014

MANDATORY AND PRESCRIPTIVE REQUIREMENTS

Bruce A. Wilcox, PE November 3, 2014

Agenda

150.0 - MANDATORY FEATURES AND DEVICES

- Air Conditioner Filter Dryer
- 150.1 PERFORMANCE AND PRESCRIPTIVE COMPLIANCE
 - Attics
 - Ducts
 - Walls
- 150.2 ADDITIONS AND ALTERATIONS
 - Exceptions



Acknowledgement

This Energy Commission Staff proposal is based heavily on the work of the California Statewide Codes and Standards Enhancement (CASE) Program that is funded, in part, by California utility customers under the auspices of the California Public Utilities Commission.



CASE Reports are posted on CEC's rulemaking website:

http://www.energy.ca.gov/title24/2016standards/prerulemaking/docum ents/2014-07-21_workshop/final_case_reports/

In some instances, Staff's proposal varies from the Statewide CASE Team proposed code changes



Air Conditioner Filter Dryer

Air conditioner Liquid Line Filter Driers

Shall be installed if required by manufacturers specifications



Proposed Code Change for Attics and Ducts

2 Prescriptive Package Options in CZ 1, 2, 4, 8-16, based on Ducts and Duct Location

- 1. Ducts in a High Performance Vented Attic (HPA)
 - Roof Deck Insulation Options
 - R-38 Ceiling Insulation

OR

• Ducts: R-8 Insulation, Tested 5% Leakage

2. No Ducts or Air Handlers in any Attic (attic same as 2013)

- Ducts in Conditioned Space (DCS)
 - Locate ducts and air handler in conditioned space
 - HERS verification of no duct leakage to outside
 OR
- Ducts in Other Unconditioned Spaces
 - Locate ducts and/or air handler in basement or crawl space
 OR
- Ductless HVAC systems

Except Additions of 700 ft2 or less



High Performance Vented Attic Insulation

Roof Deck Insulation Options

Continuous Insulation Above the Roof Rafters

- R6 for Roofing with Air Space (e. g. tile)
- R8 for Roofing with no Air Space (e. g. asphalt shingles)

OR

Below Deck Insulation at the Roof Rafters

- For Roofing with Air Space (e. g. tile) R13
- For Roofing with no Air Space R18
- No radiant barrier

And

Ceiling Insulation R38



Ducts

1. Ducts in a High Performance Vented Attic (HPA)

- R8 duct insulation
- Tested 5% Leakage

2. Other Ducts

No change from 2013 requirements





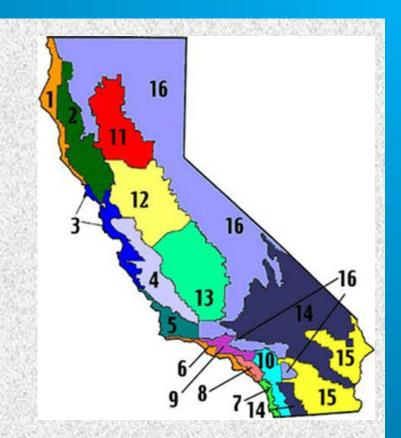
2013 Title 24 Requirements

Mandatory

- Duct leakage rate: 6% verified
- R-30 ceiling insulation

Prescriptive Requirements

- Ceiling insulation:
 - R-30 (CZ 2-10) or
 - R-38 (CZ 1,11-16)
- Duct insulation:
 - R-6 (CZ 1-10,12,13) or
 - R-8 (CZ 11, 14-16)





2013 Performance Approach Standard Design Assumptions

- Ducts and equipment located in unconditioned space
 - 100% in attic for single-story
 - 65% in attic/35% in conditioned space for 2 or more stories
- Supply duct surface area is 27% of Conditioned Floor Area
- 1 to 300 attic ventilation
 - Higher with whole house fan



2013 Performance Compliance Options

- Ducts located outside of the attic
- Roof deck insulation: above- and below-deck
- Low solar absorptivity cool roof
- Verified Low Leakage Air Handler and reduced duct leakage
- Increased duct insulation, buried ducts
- Verified duct design for reduced duct surface area
- Increased attic insulation, raised heel truss



- 2012 IECC for comparison

Ceiling insulation: R-38 for most of CA

Allows R-30 if insulation uncompressed at edges (i.e., raised heel truss)

Supply ducts insulation R-8 in attic

Duct sealing (Mandatory): Total leakage shall be ≤ 4 cfm25 per 100 s.f. CFA

For a 2100 s.f. home with 3.5 ton system, matches 6% duct leakage requirement in Title 24

Air handlers shall have an air leakage of

≤ 2% of design air flow rate



Current CA standard practice

- Ducts and air handler in vented attic
- Insulation at the ceiling
- Measured duct leakage rate consistently less than 6%
- Duct insulation is a mix of R-4.2, R-6 and R-8
- No duct design, default area



High Performance Vented Attic Advantages

- Reduces attic temperature
- Incremental changes to standard practice
- No change to duct and air handler location
- Package of measures will provide similar savings to having ducts in conditioned space



Present Value of Energy Savings

HPA package: R-13 Below Roof Deck, R-38 at Ceiling, R8 Ducts with 5% Leakage

Climate Zone	Benefit: TDV Energy Cost Savings + Other Cost Savings (2017 PV\$)	Cost: Total Incremental Cost (2017 PV\$)	Lifecycle Savings (2017 PV\$)	Benefit to Cost Ratio
1	\$1,441	\$1,042	\$399	1.4
2	\$1,444	\$995	\$449	1.5
3	\$710	\$995	-\$285	0.7
4	\$1,640	\$995	\$645	1.6
5	\$594	\$995	-\$401	0.6
6	\$782	\$995	-\$213	0.8
7	\$343	\$995	-\$652	0.3
8	\$1,825	\$995	\$830	1.8
9	\$3,032	\$995	\$2,037	3.0
10	\$2,708	\$995	\$1,713	2.7
11	\$3,605	\$589	\$3,016	6.1
12	\$3,059	\$753	\$2,306	4.1
13	\$4,531	\$753	\$3,778	6.0
14	\$3,125	\$670	\$2 <i>,</i> 455	4.7
15	\$5 <i>,</i> 389	\$589	\$4,800	9.1
16	\$2,711	\$958	\$1,753	2.8

Note: A positive Life Cycle Savings means the measure is cost effective



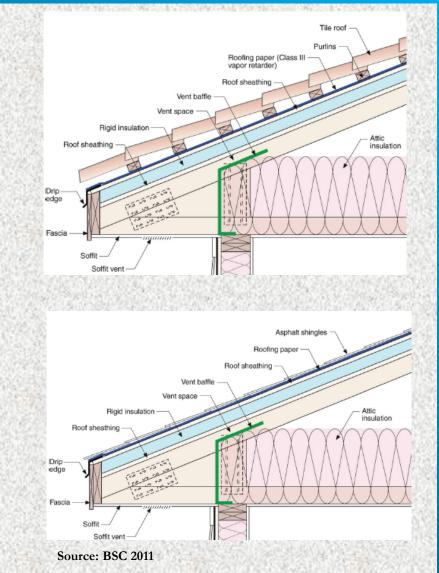
Above Deck Insulation

Product types

- Polystyrene: EPS (expanded) and XPS (extruded)
- Polyisocyanurate
- Polyurethane

Industry discussions

- Roof product fire rating
- Roof product attachment and ventilation
- Moisture management





Above deck foam board





Above Deck Insulated Tile







Below deck fiber insulation





Below deck spray foam insulation





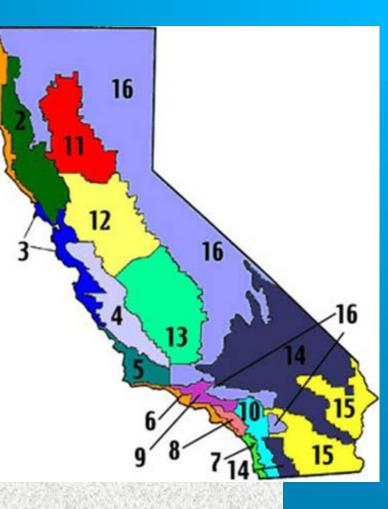
Proposed Code Change for Walls

- Prescriptive U-factor 0.050 for exterior walls
 - Example: 2x6 with R19 cavity insulation and R6 sheathing
 - o CZs 1-6 and 8-16
 - Applies to all low-rise residential buildings except:
 - For additions, extensions of existing wood framed walls may retain the dimensions of the existing walls and shall install cavity insulation of R-15 in a 2x4 and R-19 for a 2x6 framing.



Effective	CA CZ	CA CZ	CA CZ	
Code	2-10	11-13	1, 14-16	
2008 Prescriptive	R-13	R-19	R-21	
2013	Maximum U-factor: 0.065			
Prescriptive	(R-15+4 or R-13+5)			
	(5+5)	

Note: These climate zones are California specific.





Methodology for Savings Analysis

Energy and Life Cycle Costs

- CBECC-Res energy simulation
- Analysis using 2016 TDV
- Prototype buildings
 - Res: 2,700 SF (2-story) and 2,100 SF (1-story)
 55/45 weighting for applicability of prototypes statewide
- Baseline:
 - Minimally compliant with 2013 Prescriptive Requirements
 (U: 0.065 aka 2x4" studs w/ R15 cavity + R4 continuous insulation, no QII)

Incremental Cost Scenarios

	2013 Prescriptive Baseline						
S	Stud	Cavity	Exterior		Incremental Cost		Cavity Insulation Type
	2x4	R15	R4 (1")	0.065	-	-	High density batt
	2x6	R21	R4 (1")	0.051	\$463	\$0.26	Loose-fill cellulose or high density batt
	2x6	R23	R4 (1")	0.049	\$507	\$0.29	High density batt or mineral wool
	2x6	R19	R6 (1.25")	0.048	\$477	\$0.27	Low density fiberglass batt
	2x6	R23	R5 (1")	0.047	\$887	\$0.50	High density batt or mineral wool
ŝ	2x6	R21	R6 (1.25")	0.046	\$783	\$0.44	Loose-fill cellulose or high density batt
N OS	2x4	R15	R10 (2")	0.045	\$989	\$0.56	High density batt
	2x6	R23	R6 (1.25")	0.044	\$827	\$0.47	High density batt or mineral wool
	CONTRACT.	A THE PLANT WALLEY	A COLORADO AND A CALL AND A CALL	THE PROPERTY OF A DECK	CONTRACTOR OF SHITLES		ACAT PERSONAL ACCOUNTS AND ACC

These scenarios all assume 16" O.C. framing

Title 24 2016 Stan<u>dards</u>



Present Value of Energy Savings

Prescriptive Wall Cost Effective in All Climate Zones except 7

Framing: 2x6 @ 16" o. c. Cavity Insulation: R19 batt Continuous Sheathing: R6 U-factor: 0.0480 Incremental Cost: \$0.27/ft2-wall

Climate Zone	Net Present Value
1	\$884
2	\$580
3	\$285
4	\$482
5	\$247
6	\$50
7	-\$192
8	\$137
9	\$519
10	\$594
11	\$1,420
12	\$1,107
13	\$1,433
14	\$1,326
15	\$1,506
16	\$1,333



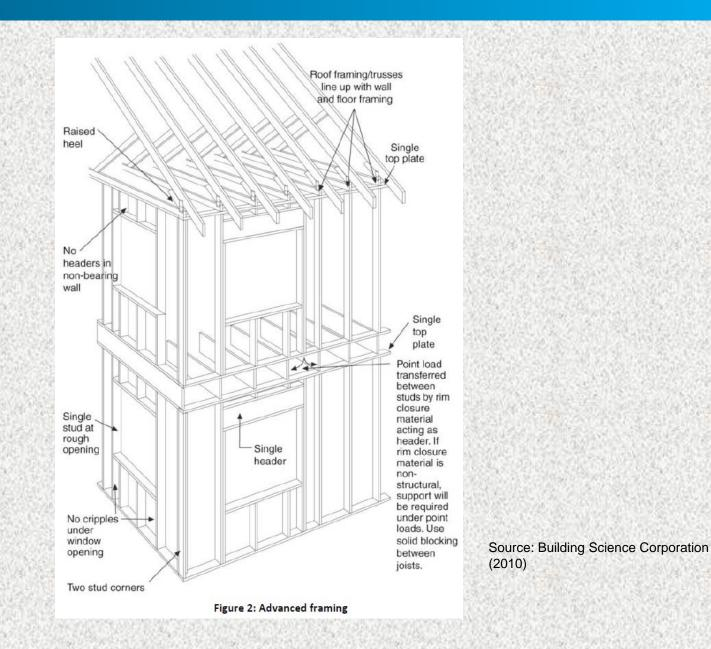
Proposed Prescriptive Standard Wall

U-factor of 0.050

- Climate Zones **1-6 and 8-16**, all but San Diego coast (CZ 7)
- Cost effective using
 - 2x6 @ 16"OC, R19 + R6 (.048)
- Many other wood frame options:
 - 2x4 @ 16"OC, R15 + R8 (.050)
 - 2x6 @ 16" OC, R21 + R5 (.048)
 - 2x6 AWF R19 + R4 (.050)



Advanced Framing





Advanced Framing

Benefits:

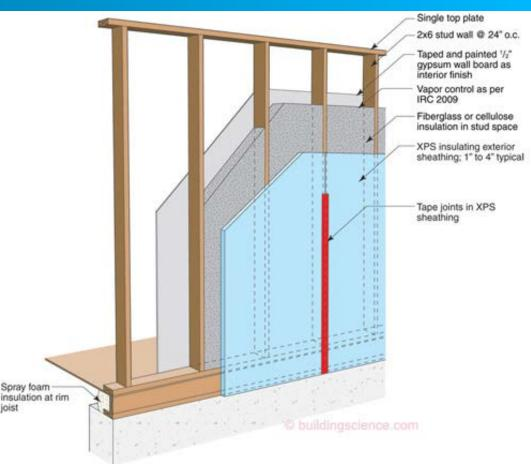
- Reduces material costs
- Reduces labor (after learning curve)
- Reduces thermal bridging (lower framing factor)
- Dry wall clips can reduce drywall cracking

Challenges:

- Learning curve
- Additional upfront planning more important to reap full benefits

Additional Builder Resources:

APA Construction Guide: Advanced Framing M400



Source: Building Science Corporation (2003)



Questions?

