Stakeholder Experience and New Ideas to Better Capture the Benefits DOCKET of Renewable Energy

12-IEP-1D

RECD. APR 20 2012

APR 12 2012

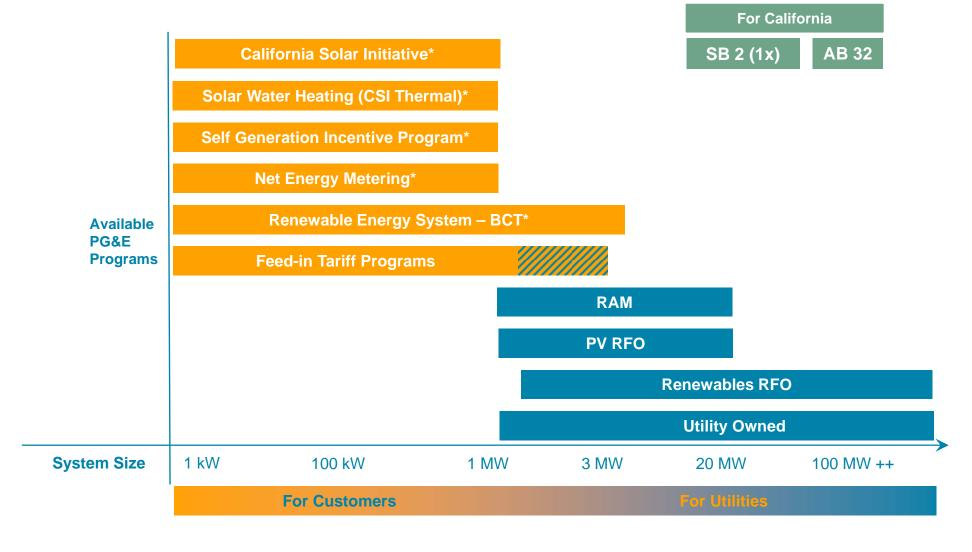
DATE

Aaron J. Johnson **Director Renewable Energy Policy & Strategy**

Workshop on Benefits of Renewable Energy CEC: 2012 Integrated Energy Policy Update April 12, 2012

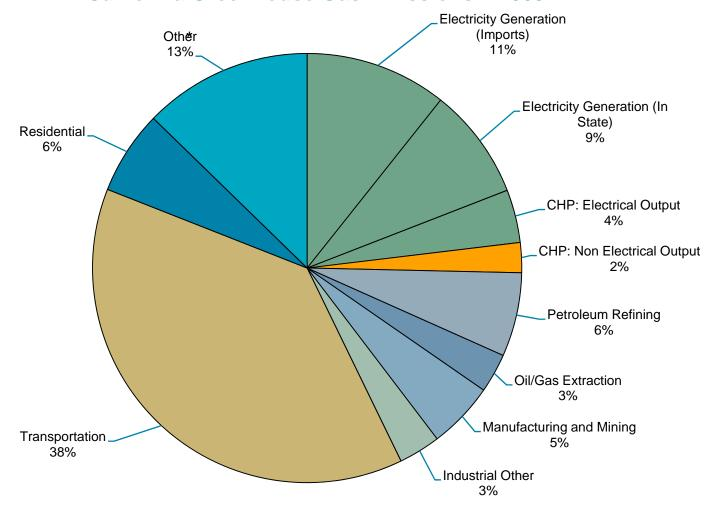


Renewable Energy Programs



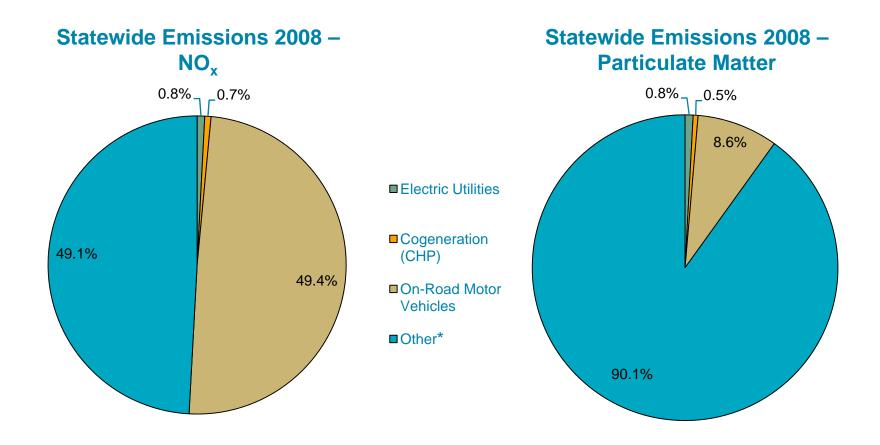
GHG Emissions by Sector – Statewide

California Greenhouse Gas Emissions - 2009



Source: Data from ARB Greenhouse Gas Inventory: http://www.arb.ca.gov/cc/inventory/data/tables/ghg_inventory or http://www.arb.ca.gov/cc/inventory/data/tables/ghg_inventory_sector_00-09_sum_2011-10-26.pdf, "Inventory by Economic Sector" showing Total Gross Emissions of 452.97 million metric tons of CO₂-equivalent, accessed April 9, 2012.

Air Pollutant Emissions by Sector – Statewide



Source: data from ARB air-pollutant emission inventory, at: http://www.arb.ca.gov/app/emsinv/emssumcat_query.php?F_YR=2008&F_DIV=-4&F_SEASON=A&SP=2009&F_AREA=CA

*Note: "Other" category includes but is not limited to, ocean going vessels, off-road equipment, trains, farm equipment, manufacturing and fuel combustion, food and agricultural processing, managed burning and disposal, mineral processes, construction and demolition

PGSE

Evaluation Criteria for Renewable Contracts

PG&E considers a variety of factors consistent with criteria adopted by the CPUC when determining the value of a renewable technology bidding into the RPS competitive solicitations. Other procurement programs established by the CPUC are first-comefirst served (small generator feed-in tariff) or are selected primarily upon cost factors (Renewable Auction Mechanism).

