

DOCKET

10-IEP-1G

DATE

RECD. JUL 26 2010

ENVIRONMENTAL SCAN

ENERGY EFFICIENCY OCCUPATIONS

South Central Region

SEPTEMBER 2009



CENTERS OF EXCELLENCE

South Central Region

Ventura County Community College District 71 Day Road Ventura, CA 93003 (805) 648-8976 sdwyer@vcccd.edu

www.coeccc.net/energy





Mission: The Centers of Excellence, in partnership with business and industry, deliver regional workforce research customized for community college decision making and resource development.

Vision: We aspire to be the premier source of regional economic and workforce information and insight for community colleges.

© 2009 Chancellor's Office, California Community Colleges Centers of Excellence, Economic and Workforce Development Program

Please consider the environment before printing. This document is designed for double-sided printing.

Contents

Acknowledgements4
Executive Summary5
Introduction6
Industry Overview7
Occupational Overview13
Employer Needs and Challenges18
College Response and Issues22
Community Support and Resources24
Conclusion and Recommendations26
References
Appendix A: How to Utilize this Report29
Appendix B: Defining Industries for Energy Efficiency Research30
Appendix C: Study Methodology and Sample Data31
Appendix D: Concentration of Energy Efficiency Employers32
Appendix E: Energy Efficiency Investments in ARRA35
Appendix F: California's Key Legislative and Policy Initiatives36
Appendix G: Energy Efficiency Programs Provided by Local Utilities38
Appendix H: "Energy Efficiency, Innovation and Job Creation in California"44
Appendix I: Occupational Profiles45
Appendix J: Career and Education Pathways in Green Energy56
Appendix K: Examples of Industry Certifications in the Energy Efficiency Sector57

Acknowledgements

The Centers of Excellence would like to thank our research partners on this study: Josh Williams and Jaime Barrah with BW Research Partnership and Richard Della Valle Statewide Director of the California Community College Environmental Training Centers.

The Centers would also like to thank and recognize our industry partners who supported this project by providing subject matter expertise, information on firms in the energy efficiency sector, and input on the survey instrument used for the workforce study:

Carlos Hernandez, Southern California Edison

Lynne Pelzek, San Diego Gas & Electric a Sempra Energy Utility

Charles Segerstrom, PG&E, Energy Training Center

Rodney Davis, Southern California Gas Company, Energy Resource Center

David Jump, Building Commissioning Association

Cheryl Collart, Ventura County Regional Energy Alliance

Kara Davis, U.S. Green Building Council, (C4) California Central Coast Chapter

Pat Colburn, California Building Performance Contractors Association

Todd McKinney and David McKinney, Southern California ASHRAE

Kirstin Pinit and Beth Littlehales, California Commissioning Collaborative

The Centers would also like to thank the firms in the energy efficiency sector who took the time to complete the survey, which provided critical information about the workforce needs and requirements of employers. This information will be vital for South Central Region community colleges that are developing and strengthening training and education programs.

The Centers would also like to thank Elaine Gaertner for her review and editing of the final report. A special thanks to John Carrese and Jennifer Oliver, San Francisco Bay and Silicon Valley COE Directors who took the lead on this project, conducting the initial project scope, partnership development, and background research.

Based on a 2009 survey of South Central Region firms who employ Energy Efficiency workers, as many as 2,300 new jobs will be added over the next three years in eight demand occupations.

Executive Summary

The Centers of Excellence in collaboration with research and industry partners studied the energy efficiency sector in the South Central Region and across the state. The South Central Region serves San Luis Obispo, Santa Barbara, Ventura and north Los Angeles Counties. Major industry segments of the energy efficiency sector include:

- Utilities and energy resource management, including municipal agencies
- Design and/ or construction of new buildings or residences
- Energy retrofitting, improving energy efficiency in existing homes
- Retro-commissioning, improving energy efficiency in existing buildings and facilities
- Facility or building operations and maintenance

A workforce survey was conducted with employers to better understand the projected demand for energy efficiency occupations and the workforce needs of employers. The research objectives of this study were to:

- Estimate the current number and size of firms, as well as geographic concentration.
- Project future job growth over the next one-to-three years in energy efficiency occupations relevant to community colleges.
- Identify employer needs and challenges for hiring and training employees
- Define skill sets and education requirements needed for key occupations.
- Identify career ladders and lattices.
- Obtain current and future salary ranges for the key occupations.
- Identify industry interest in accessing community college education and training programs.

Over 160 South Central Region employers responded to the survey, which yielded a rich set of data that is highlighted in this report. Eight energy efficiency occupations that are most relevant to community colleges were the focus of the employer survey.

Employers in the energy efficiency sector are projected to increase employment substantially over the next three years, creating several thousand jobs with an energy efficiency focus. Many of these new jobs will be created to weatherize and retrofit homes and buildings, which is being fueled in part by the hundreds of millions of dollars coming to California and the South Central Region from the American Recovery and Reinvestment Act of 2009.

Out of the eight occupations studied, energy auditors or home energy raters are expected to grow the fastest adding over 130 jobs in the next three years and project managers for construction or design work are expected to add the most jobs, over 1,050 in the next three years.

The survey results also indicate that the majority of employers experience great or some difficulty in finding qualified applicants for all eight occupations. Sixty one percent of the survey respondents expressed difficulty in finding qualified HVAC mechanics, technicians or installers. Additionally, two out of three employers experience difficulty in finding building operators or building engineers and resource conservation or energy efficiency managers.

In the South Central Region only three colleges reported that they either have existing programs or are creating new programs that prepare students for the energy efficiency occupations studied in this report. As a result, more training is needed. Fortunately several colleges have already begun to develop new programs that will help address the growing demand for energy efficiency services.

The findings from this study support the creation, adaptation and expansion of energy efficiency courses and programs at South Central community colleges. These programs will provide meaningful employment opportunities for hundreds of students, support the expansion of energy efficiency firms, and help restore the health of the regional economy.

Introduction

The California Community Colleges System has charged the Economic and Workforce Development (EWD) Network with identifying industries and occupations with unmet employee development needs and with initiating partnerships that hold potential for the colleges' programs.

Why study Energy Efficiency occupations? Workers who make new and existing homes and buildings more energy efficient perform valuable work in our economy and can make a good living doing so. Their work helps homeowners and businesses save energy and money. Research shows that the money saved is used to buy goods and services, which stimulates the regional economy and creates more jobs across all industry sectors. And, using less energy (which is still primarily generated by fossil fuels) also reduces green house gas (GHG) emissions and reduces our dependence on foreign oil. Everything invested in creating a more energy efficient environment can have a positive impact on our society and economy.

The construction and operation of residential and commercial buildings in the U.S. accounts for 39 percent of our total energy use. This compares to the industrial sector at 33 percent and the transportation sector at 28 percent of total U.S. energy use. Because buildings are such a significant consumer of energy and contributor to greenhouse gas emissions, they also need to be a focal point for any potential solutions. As California's legislation and policy move in the direction of requiring that buildings become more energy efficient, the cluster of energy efficiency jobs that perform this work will be in great demand.

In 2008, the Centers of Excellence partnered with multiple utilities agencies including Southern California Edison, Southern California Gas Company, Pacific Gas and Electric (PG&E), and others. The COE also worked with several industry associations,³ Lawrence Berkeley National Laboratory (LBNL), the California Community Colleges Environmental Training Centers (ETC),

_

¹Energy Information Administration, www.eia.doe.gov, 2008.

²Research from the USGBC found LEED-certified buildings use 32 percent less electricity than non-certified buildings and save 305 metric tons of GHG emissions every year.

³ United States Green Building Council (USGBC); U.S. Green Building Council, (C4) California Central Coast Chapter; California Association of Building Performance Contractors (CABPC); Ventura County Regional Energy Alliance (VCREA).

and BW Research Partnership to survey firms throughout the state who most likely have employees in eight energy efficiency occupations featured in this study. The data released in this study is for the South Central Region serving the eight community colleges in San Luis Obispo, Santa Barbara, Ventura and north Los Angeles Counties.

This study was designed to identify the workforce needs and requirements of employers related to these occupations so community colleges can develop the courses and programs most needed by employers. The segment of the energy efficiency workforce being studied in detail in this report is primarily the technician level/mid-level occupations most closely aligned with community college education programs, as opposed to professional level occupations.

Primary research was conducted with firms in the energy efficiency sector in the South Central Region.^{4,5} Employers were surveyed from February through June 2009, resulting in 163 responses. The workforce study focused on gathering the following information using both quantitative and qualitative data:

- The current number and size of firms, as well as geographic concentration.
- Future job growth over the next one to three years in energy efficiency occupations relevant to community colleges.
- Employer needs and challenges for hiring and training employees.
- Skill sets and education requirements needed for key occupations.
- Career ladders and lattices within the energy efficiency sector.
- Current and future salary ranges for the key occupations.
- Industry interest in accessing community college education and training programs.

In addition, a survey of community college programs related to energy efficiency occupations was conducted. The survey results identify existing as well as planned college courses and programs and can be used to inform program expansion and/or adaptation in the region.

Industry Overview

Defining the Energy Efficiency Sector

A central challenge in preparing this report about emerging energy efficiency occupations was identifying the employers that hire technical and mid-level energy efficiency workers. Although most of the secondary research examines the different job titles and occupations that are affected by the new focus on energy efficiency, there is less discussion about which industries employ these occupations.

Although occupations like Resource Conservation/Energy Efficiency Manager could be found in just about any large business, this study focused on the industries with the greatest concentration of energy efficiency occupational opportunities. The following three industries fit this criterion: Building or Facility Operations and Maintenance; Building Design and Construction; and Public

⁴See definition of energy efficiency sector on page 9.

⁵The South Central Region includes the San Luis Obispo, Santa Barbara, Ventura and north Los Angeles Counties.

or Private Utilities or Agencies. See Appendix B for more information regarding these industries and the types of firms surveyed for this study.

Public or Private Utilities or Agencies

Compliance, regulation, program administration, resource management, and auditing.

Building Design and Construction

Project management, design, building, installation, auditing, and retrofitting.

Building or Facility Operations and Maintenance.

Maintenance, operation, and systems controls.

For the purposes of this study, the energy efficiency sector was defined as those firms that:

- a) Deliver energy efficiency services as their primary focus, ⁶ or
- b) Are public or private utilities or agencies who hire energy efficiency workers, or
- c) Are large customers of energy utilities who hire energy efficiency workers.⁷

Eight Occupations Studied

Energy Auditor/Home Energy Rater

Construction/Design Project Manager

Building Performance/Retrofitting Specialist

HVAC Technicians/Installers

Resource Conservation/Energy Efficiency Manager

Building Controls Systems Technicians

Compliance Analyst/Energy Regulation Specialist

Building Operators/Engineers

U.S. Energy Efficiency Workforce

A 2008 study by the American Council for an Energy-Efficient Economy (ACEEE) estimated the size of the 2004 workforce in the U.S. energy efficiency market to be 1.6 million employees, with approximately one million of these workers employed in the buildings sector.⁸

Within the buildings category, investments in the appliance and electronics sector generated the most jobs (more than 370,000), followed by efficiency-related jobs in residential construction and renovation (316,000) and commercial construction and renovation (301,000). Other significant levels of employment are associated with investments in the industrial sector, which generated an estimated 351,000 jobs. Efficiency investments in the utility-sector employed roughly 139,000 workers. These estimates include jobs in manufacturing, sales, installation and other services.

Real-time data to advance California Community Colleges

8

⁶Energy efficiency services include, but are not limited to: energy audits, installations, maintenance, operation, designing and/or building, resource management, compliance/regulation, and consulting.

 $^{^{7}}$ Includes commercial buildings, schools, retail facilities, industrial facilities.

⁸"The Size of the U.S. Energy Efficiency Market: Generating a More Complete Picture," American Council for an Energy-Efficient Economy, 2008.

9Ibid.

Types of Employers, Number and Location of Firms in the South Central Region

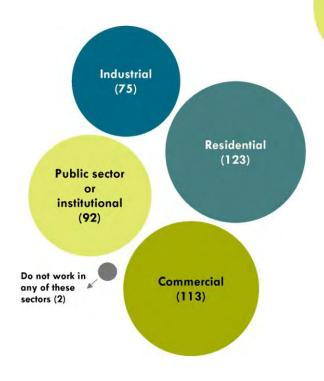
In the South Central Region, it is estimated that just over 1,100 firms employ energy efficiency workers in one or more of the eight occupations studied. Of these, 163 responded to the survey. Fifty-five percent of employers identify themselves as involved directly with energy efficiency work, while 45 percent said they were indirectly involved.¹⁰

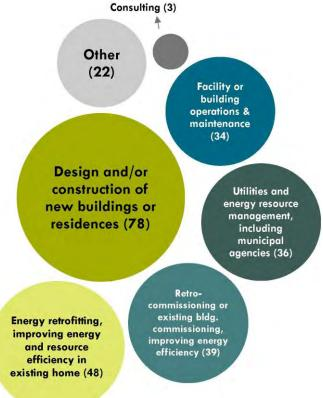
Employers identified their firm as part of one or more of the industries in the graphic to the right. The graphic shows that more firms are involved in the design and/or construction of new buildings than any other specialty.

(Note: Total exceeds 163 responses, since multiple responses were allowed.)

Employers were also asked to identify the sectors within energy efficiency that they serve. Firms were allowed to pick all sectors that apply to their firm's services. The graphic below to the right shows that more firms provide services in the commercial and residential sector than in the industrial or public sector.

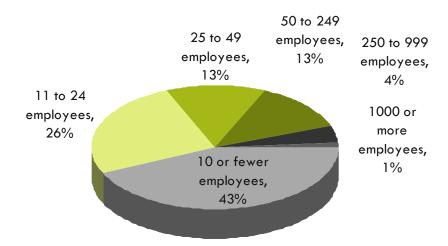
(Note: Total exceeds 163 responses, since multiple responses were allowed.)





¹⁰See Appendix C for methodology on estimating number of firms.

The survey data reveals that most firms are relatively small — 69% employ few than 25 employees — with a significant portion (43% or almost half) employing 10 or fewer employees. More data on the size of firms is shown in the pie chart below.



Over half of the energy efficiency employers surveyed were located in Los Angeles County, 18 percent in Ventura County, 12 percent in Santa Barbara County, and just under 14 percent in San Luis Obispo County. A map of employer concentrations by county can be found in Appendix D.

Follow-on Study with Lawrence Berkeley National Lab (LBNL)

Because more than 900 employer responses were collected for this study in the north part of the state, there is much more analysis that can be done to understand the characteristics of the energy efficiency sector. Towards that end, the Centers of Excellence will conduct a follow-on study in partnership with Lawrence Berkeley National Lab (LBNL) that will focus in greater detail on the characteristics of the energy efficiency sector and the workforce needs and requirements to educate, train and mobilize a highly skilled workforce.

Current Forces Driving Growth in Energy Efficiency

Federal Legislation

On February 17, 2009 President Obama signed into law the American Recovery and Reinvestment Act of 2009. The new law makes major investments in energy efficiency, totaling **approximately \$30 billion**. This is a major commitment from the federal government — both in terms of spending on projects and tax incentives to homeowners — that will create hundreds of thousands of jobs in the U.S. and hundreds of jobs in the South Central Region. A summary of the Energy Efficiency related provisions in the Reinvestment Act can be found in Appendix E.

State Legislation and Policy

California has moved aggressively to establish a legislative and policy framework that puts energy efficiency center stage in the effort to meet the state's increasing energy needs and fight global warming.

In 2005, the California Public Utilities Commission (CPUC) and the California Energy Commission (CEC) released their "Energy Action Plan II" which clearly identified energy efficiency as California's top priority energy resource. The report states that "cost effective

energy efficiency is the resource of first choice for meeting California's energy needs. Energy efficiency is the least cost, most reliable and most environmentally-sensitive resource, and minimizes our contribution to climate change." California's Public Utilities Code requires utilities to first meet their "unmet resource needs through all available energy efficiency and demand reduction resources that are cost effective, reliable and feasible." A summary of California's key legislative and policy initiatives related to Energy Efficiency can be found in Appendix F.

Utility Energy Efficiency Programs

During 2006-08, California's Investor Owned Utilities (IOUs) embarked on the single-largest energy efficiency campaign in U.S. history, with a \$2 billion investment by California's energy ratepayers for energy efficiency programs. The CPUC estimates that the amount of energy saved over the three years eliminated the need to build three large power plants. Pacific Gas and Electric (PG&E), invested over \$1 billion between 2006-2008 in energy efficiency programs for customers. These programs range from residential energy efficiency incentives to demand response initiatives to efficiency programs for commercial and industrial customers. In March of 2009, PG&E filed proposed programs with the CPUC for 2009-2011, with a possible budget of over \$1.8 billion.

Southern California Gas Company (SoCalGas) provides natural gas service to much of Southern and Central California. Energy-efficiency programs, ranging from residential energy-efficiency rebates to incentives for large energy-efficiency projects up to \$1 million each, accounted for \$120 million between 2006-2008. For 2009-2011, SoCalGas is looking to expand their set of energy-efficiency programs to meet the needs of more residential and commercial customers.

Southern California Edison (SCE) serves a population of nearly 14 million via 4.9 million customer accounts in a 50,000-square-mile service area within Central, Coastal and Southern California. Edison SmartConnect is a \$1.6 billion program authorized by the California Public Utilities Commission. It was launched September 2009 and will continue through 2012. The SmartConnect program is described as a "key step in transforming the electrical system to a smart grid." Smart meters will replace outdated technology and provide SCE customers with new options and information and help them better manage their energy use. SCE anticipates that customers' use of the new meters will reduce demand on the electricity grid by about 1,000 megawatts, the amount of energy produced at an average power plant. Sustained energy conservation is expected to reduce emissions of greenhouse gases and smog-forming pollutants by a minimum of 365,000 metric tons per year – the equivalent of removing 79,000 cars from the road. A summary of energy efficiency programs sponsored by PG&E, SoCalGas and SCE can be found in Appendix G.

Significance of Energy Efficiency for the State and Regional Economy

The economy is experiencing a severe recession. Banks are failing, credit markets are frozen, home foreclosures are on the rise, and consumer purchasing power is in decline. California's unemployment rate stands at 12.1 percent as of August 2009. The four counties in the South Central Region, during this same time frame are experiencing unemployment rates ranging from a

¹¹Public Utilities Code Section 454.5(b)(9)(C)

¹² San Francisco Chronicle, "PG&E gets cash advance to pay backlog of energy-saving rebates", March14, 2009.

¹³ SCE Press Release, September 2009, www.edison.com/pressroom

¹⁴ SCE Press Release, September 2009, www.edison.com/pressroom

¹⁵ California Employment Development Department, Labor Market Information Division, County Unemployment Rates

high of 12.6 percent in Los Angeles County to a low of 8.5 percent in Santa Barbara County. San Luis Obispo County is still experiencing single digit unemployment of 9.4 percent, while Ventura County has slipped into double digit unemployment at 11.2 percent. The tri-counties of San Luis Obispo, Santa Barbara and Ventura are reporting combined unemployment of over 80,000 workers. Most economists predict that the recession will continue through 2010.

The energy efficiency sector has great potential to be a positive economic driver in California and the South Central Region at a time when the economy is in desperate need of job creation. Investments in energy efficiency programs will create jobs for thousands of people performing energy audits, retrofitting homes and buildings, installing advanced HVAC systems, and managing energy resources.

Investing in energy efficiency initiatives can become a regional and state-wide economic development strategy. Some renewable energy industries, such as wind, are only viable where the energy source exists in abundance. In contrast, energy efficiency initiatives can be executed everywhere — in every home, every commercial or public building, and every industrial facility. And energy efficiency jobs can't be outsourced. As Van Jones, former President of Green For All and newly appointed Special Advisor for Green Jobs, Enterprise and Innovation for the Obama Administration says, "...you can't take a building you want to weatherize, put it on a ship to China, and then have them do it and send it back." ¹⁶

Appendix H contains a summary of the 2008 report by the Center for Energy, Resources and Economic Sustainability (CERES) at UC Berkeley. The report outlines the job creation that has resulted in California from energy efficiency investments over the past thirty years. The report also highlights the potential for even greater job creation in the future, when continued investments and technological innovation are combined.

¹⁶ Van Jones quoted in "Hot, Flat, and Crowded," Thomas L. Friedman, p. 306, 2008.

Occupational Overview

Occupations Studied

The occupations chosen for inclusion in the survey had to be found in the energy efficiency sector (as defined on page 9 of this report) and one that community colleges could address in their education offerings. 17 The eight occupations studied, as well as current and projected employment in the South Central Region, are listed in Table 1 on the following page. Occupational profiles for the eight occupations can be found in Appendix I.

Qualifying the Employment Estimates

The combined occupational employment in the South Central Region for the eight energy efficiency occupations studied, totals at least 1,225 jobs (count of known employment from the 163 survey respondents) and could be as high as 13,441 jobs. 18 The latter figure is an extrapolated estimate of employment, based on survey responses and an estimate of the total number of firms in the energy efficiency sector in the South Central Region (1,108).

Several factors may influence how close actual employment levels are to the employment estimates included in this report. The estimated occupational employment totals and projections included here assume that the sample of firms who responded to the survey is representative of the population of firms in terms of occupational staffing and job outlook.

However, there are several ways the sample may differ from the population. These include, but are not limited to: 1) survey respondents may be more engaged in Energy Efficiency work than non-respondents, 2) we may have included some firms in our estimate of firms, who would not self-identify as a firm that hires energy efficiency workers, and/or we may have excluded some firms who would self-identify as a firm that hires energy efficiency workers, and 3) the size of responding firms in the sample may be different in some way from the population of firms that hire energy efficiency workers.

Projected Growth for Each Occupation

Based on projecting survey responses to the population of firms, the estimated combined growth of the eight occupations over the next 12 months could result in as many as 720 new jobs for the South Central Region economy. 19

Based on projecting survey responses to the population of firms, the estimated combined growth of these eight occupations over the next three years could result in as many as 2,300 new jobs for the South Central Region economy.

Employers expect the anticipated economic recovery to strengthen the demand for energy efficiency occupations, as seven of the eight occupations show employment growth expectations of 19 percent or higher over the next 3 years.

¹⁹Employers were asked how many additional employees they expected to hire over the next 12 months and three years for each of the eight occupations studied. Their responses and the distribution of employers employing each occupation were used to project the number of new jobs to be added within the South Central Region.

¹⁷Occupations were identified through executive interviews with industry leaders, ETC Statewide Director, community college faculty and Deans, and the Energy Services occupational framework developed by ATEEC in 2008.

¹⁸Employment data from the 163 survey respondents is summarized in Appendix C.

Table 1: Estimated 2009 Employment and Projected Employment

(12-month and 3-Year Growth for Each Occupation)

Energy Efficiency Occupations	2009 Employment Estimate	12-month Projected Growth	Growth Rate	3-year Projected Growth	Growth Rate
Resource conservation or energy efficiency managers assess current energy and resource consumption and develop strategies to reduce usage.	410	30	8%	170	41%
Project managers for construction or design work are responsible for communicating with project partners and ensuring that the project is completed in a timely manner and within budget.	2,060	270	13%	1,060	51%
HVAC mechanics, technicians or installers install, repair and maintain heating, ventilation, air-conditioning and refrigeration systems.	1,020	120	11%	240	24%
Energy auditors or home energy raters are responsible for collecting, analyzing and validating energy usage in the field and preparing reports on a building or home's total energy profile.	240	40	17%	130	54%
Compliance analyst or energy regulation specialists evaluate if projects are meeting regulatory requirements and/or incentives and provide recommendations as needed to meet compliance.	370	100	26%	170	45%
Building performance or retrofitting specialists are contractors who improve the efficiency of homes or buildings by installing insulation, windows, lighting and other energy efficient products.	890	130	15%	470	53%
Building operators or building engineers troubleshoot, install, replace, and repair building energy systems and controls to optimize energy efficiency.	430	0	0%	0	1%
Building controls systems technician combine some of the traditional skill sets of building technicians with advanced skills in controls programming, networking, and systems integration.	340	30	9%	60	19%
Total, All Occupations (totals may not add due to rounding)	5,770	720		2,300	

Other highlights include:

- The largest growth occupations over the next 12 months are project managers for construction or design work with as many as 270 new jobs projected, followed by building performance or retrofitting specialists with as many as 130 new jobs projected in each occupation over the same period.
- The largest growth occupations over the next three years are project managers for construction or design work with as many as 1,060 new jobs projected, followed by building performance or retrofitting specialists with as many as 470 new jobs projected, over the same period.
- The fastest growth rate over 12 months is projected for compliance analyst or energy regulation specialists (26%), followed by energy auditors or home energy raters (17%).
- The fastest growth rate over three years is projected for energy auditors or home energy raters (54%), followed by building performance or retrofitting specialists (53%)

Occupational Skill and Knowledge Requirements

Employers were asked to identify the industry segment that their firm is most closely aligned with and then asked about the skills and areas of knowledge important to them when hiring employees.

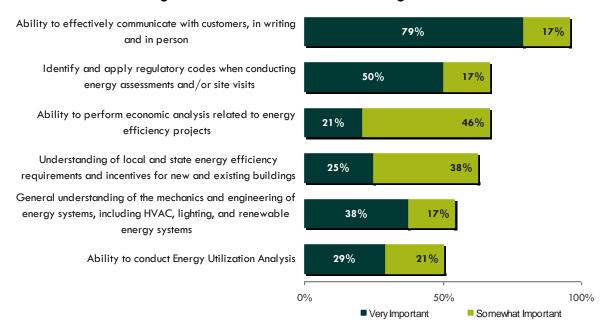


Figure 1: Utilities and Resource Management

- Employers who work in utilities and resource management responded that the ability to communicate with customers is the most valued skill in an employee (79% very important).
- Employers indicated that additional very important skills are: ability to identify and apply regulatory codes when conducting energy assessments (50%); and having a general understanding of the mechanics and engineering of energy systems (38%).

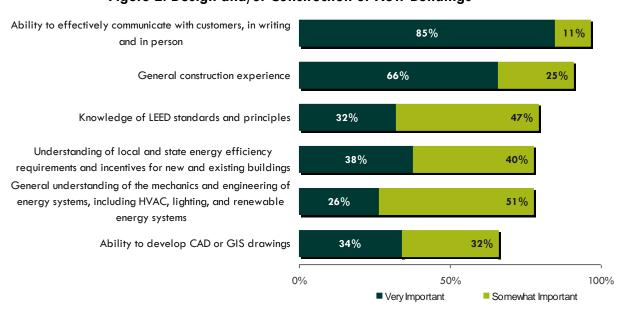


Figure 2: Design and/or Construction of New Buildings

- Employers who work in Design and/or Construction of New Buildings responded that the ability to communicate with customers is the most valued skill (96%).
- Employers indicated that additional very important skills are: general construction experience (66%); understanding of local and state energy efficiency requirements and incentives for new and existing buildings (38%); and the ability to develop CAD or GIS drawings (34%).

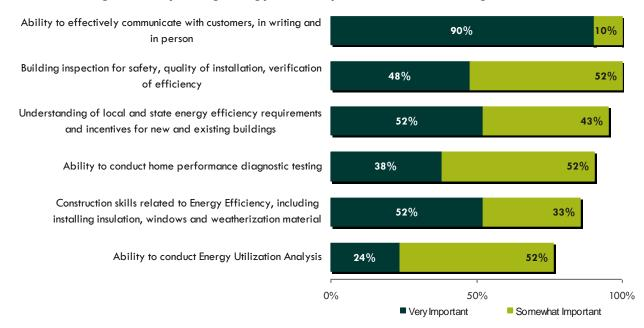


Figure 3: Improving Energy Efficiency in Homes (Retrofitting Homes)

• Employers who work in Retrofitting Homes responded communicating with customers is the most valued skill in an employee (100%) and that additional very important skills are understanding of local and state energy efficiency requirements and incentives (52%); construction skills related to energy efficiency (52%); and building inspection (48%)

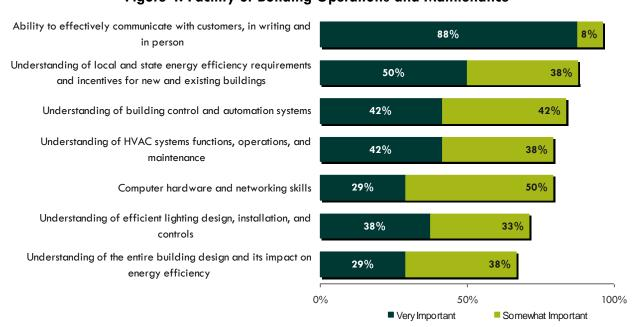
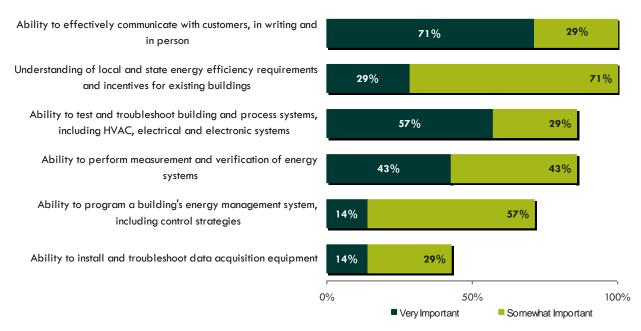


Figure 4: Facility or Building Operations and Maintenance

- Employers in Facility or Building Operations and Maintenance expressed that communicating
 with customers is the most valued skill in an employee (88% very important).
- Employers indicated that additional very important skills are: understanding of local and state energy efficiency requirements and incentives for new and existing buildings (50%); understanding of building control and automation systems (42%) and understanding of HVAC systems functions, operations, and maintenance (42%).

Figure 5: Improving Energy Efficiency in Existing Buildings (Retro-Commissioning)



• Seven employers who work in retro-commissioning/existing building commissioning responded to this question and indicated communication with customers and understanding of local and state energy efficiency requirements and incentives are important skills in an employee.

Career Pathways

The survey results show that in the near future energy efficiency occupations will be in demand. Employers will need additional skilled workers for performing energy audits, retrofitting homes and buildings, installing advanced HVAC systems, and managing energy resources for businesses and public agencies.

Energy efficiency jobs pay well and provide opportunities for advancement along a career pathway of increasing skills and wages. Most energy efficiency jobs are middle-skill jobs requiring more education than high school, but less than a four-year degree—and are well within reach for lower-skilled and low-income workers, as long as they have access to effective training programs and appropriate supports. Most of the eight energy efficiency occupations studied for this report are existing jobs that are changing as industries transition to a clean energy economy.²⁰

Lawrence Berkeley National Lab (LBNL) is currently conducting a needs assessment of the energy efficiency services workforce in the U.S. and in eleven states, including California. One component

²⁰Adapted from "Green Collar Jobs," Green For All, www.greenforall.org

of the research is estimating the size of the energy efficiency services industry (EESI) nationally and in the selected states. Early results indicate that there are over 5,500 jobs in California for Program Administrator Staff, Program Management Contractor Staff and Program Support Contractors. These positions represent the professional and management jobs in the EESI. Significant growth is projected for Program Management Contractor Staff and Program Support Contractors in the range of 65% from 2007-2010.²¹ Technical workers who begin in the eight occupations studied here could pursue career advancement opportunities into these management and professional jobs with additional education and experience. Appendix J contains an example of a Career and Education Pathway for energy efficiency occupations and some examples of Industry Certifications that, if attained, can help workers advance into skilled positions with higher pay.

Employer Needs and Challenges

Utilities and energy efficiency service providers in California report a serious problem in attracting trained and experienced professional and technician personnel with expertise to perform energy efficiency work. The shortage of available and experienced personnel may be a key bottleneck constraining the ability of program administrators, service providers and facility owners to effectively ramp up their energy efficiency activities and efforts to meet growing demand.²²

Hiring Difficulties

Over 50 percent of employers responding to the survey indicated difficulty in hiring for eight occupations studied as shown in Figure 6. The level of difficulty finding qualified applicants for the energy efficiency occupations only strengthens the overall demand for these positions.

- Almost 60% of employers experience difficulty hiring qualified compliance analysts or energy regulation specialists
- 2 out of 3 employers experience difficulty finding building operators or building engineers and resource conservation or energy efficiency managers.

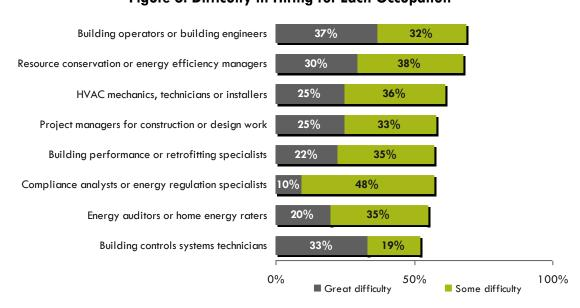


Figure 6: Difficulty in Hiring for Each Occupation

²¹"Energy Efficiency Services Industry: Commercial/Industrial Workforce Requirements," C. Goldman et al, 2009. ²² Ibid.

In the bubble chart below, the relationship between difficulty in hiring and expected growth for each of the eight occupations is revealed. The area of each bubble represents the size of current employment for each occupation.

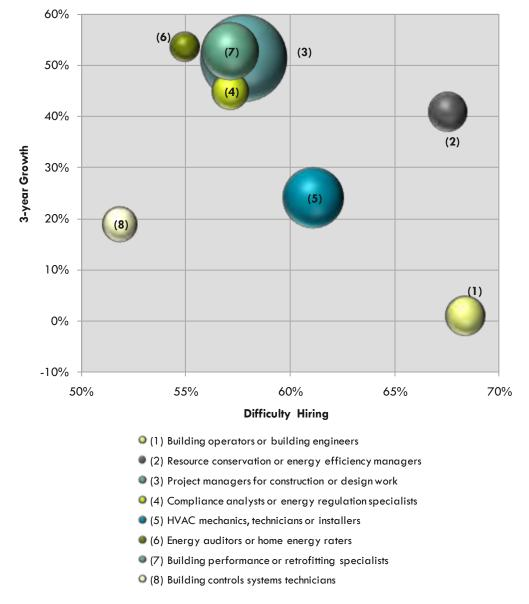


Figure 7: Difficulty in Hiring and Expected Growth for Each Occupation

- Project managers for construction or design work, the largest occupation, are expected to
 experience significant job growth over the next three years (51%), and have a high level of
 reported difficulty in finding qualified applicants (58% experience great or some difficulty)
- HVAC mechanics, technicians or installers, the second largest occupation are expected to grow 24% over the next three years and have a high level of reported difficulty in finding qualified applicants (61%).

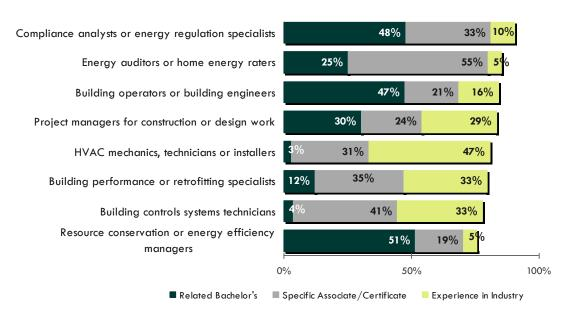
- Energy auditors, the smallest of all the occupations are expected to grow the fastest over the next three years (54%) and have a moderate to high level of reported difficulty in finding qualified applicants (55%).
- Building operators or building engineers have the highest level of reported difficulty in finding qualified applicants (69%) and the lowest projected growth rate (1%) of all eight occupations over the next three years.

Education and Experience Preferences

When asked about their preferences for hiring candidates with different educational backgrounds, employers indicated that they are mixed on whether these occupations can be developed at a community college or if universities need to be part of the training mix. In particular:

- The majority of surveyed employers (55%) prefer energy auditors or home energy raters have an associate degree or program certificate specific to the position.
- Forty-one percent of employers prefer building controls systems technicians to have an associate degree or program certificate specific to the occupation.
- Forty seven percent of employers surveyed prefer hands on experience in the industry for HVAC mechanics, technicians or installers.
- Over half (51%) of the employers surveyed preferred a Bachelor's degree for resource conservation or energy efficiency managers

Figure 8: Education and Experience preferences for each of the eight occupations

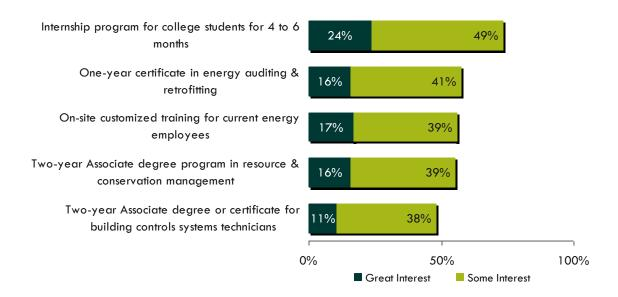


Workforce Development Opportunities

Employers expressed great interest in education and training programs that can be developed by community colleges. The employer responses are summarized in Figure 9 below:

- Seventy three percent of employers expressed great or some interest in an internship program for community college students.
- Almost 60% of employers expressed great or some interest in a one-year certificate program in energy auditing and retrofitting
- The majority of employers surveyed (56%) expressed great or some interest in on-site customized training for current energy employees
- Over half of the employers (55%) surveyed expressed great or some interest in a twoyear Associate degree program in resource and conservation management
- Almost half of the employers (49%) expressed great or some interest in a two-year
 Associate degree or certificate program for building controls systems technicians

Figure 9: Employer Interest in Community College Programs



College Response and Issues

The following section details the current and planned education and training programs offered by community colleges in the South Central Region, to prepare the needed workforce identified in this report. Program challenges and issues were also analyzed.

College Program Selection Criteria

Only college programs or courses related to the eight energy efficiency occupations studied in this scan are included in this section. Programs that do not prepare students for these occupations were not included, such as: agriculture (horticulture, organic gardening), social science or earth science, and renewable energy (solar, wind, etc).

The task of identifying energy efficiency-related programs offered at South Central regional colleges was not easy, since potential courses, certificates and degrees are buried within a host of programs with differing titles. The initial search involved a review of the California Community College Chancellor's Office Inventory of Approved Programs.²³ The nine programs shown in Table 2 below are the most likely candidates related to the eight occupations studied, based on the Taxonomy of Programs (TOP) and their related codes.

Table 2: Potential Community College Programs
Related to Energy Efficiency Occupations with TOP Code

Top Code	Inventory of Approved Programs
301.00	Environmental Science (Natural science, biology, geology) and mostly transfer degree oriented
302.00	Environmental Studies (Social science based, or biological/earth science based)
303.00	Environmental Technology (Hazardous materials control, environmental compliance, pollution control technology)
945.00	Industrial Systems Technology and Maintenance (Facilities Maintenance Technology/Management)
946.00	Environmental Controls Technology (HVAC/Commercial HVAC)
946.10	Energy Systems Technology (Energy Management/ Energy Technology)
952.00	Construction Crafts Technology
957.00	Civil and Construction Management Technology
957.20	Construction Inspection

To further identify college programs, an online survey was disseminated to colleges through the South Central Regional Consortium. A total of three colleges responded to the survey.

²³https://misweb.cccco.edu/webproginv/prod/invmenu.htm

South Central Region College Programs Related to Energy Efficiency Occupations

Three of the 8 colleges located in the South Central Region were identified as offering energy efficiency programs, certificates, or courses. Colleges were asked to provide the following:

- Current course, certificate, or program offerings in energy efficiency related topics.
- Number of current enrollments versus capacity for the course/program.
- Future energy efficiency courses/programs being planned.
- Contact information for the lead person at the college.

Current College Programs, Certificates, or Courses Related to Energy Efficiency Occupations

Table 3 below shows the colleges that offer courses, certificates and degree programs related to the eight occupations studied. The legend below indicates the meaning of the letters/symbols in the chart:

Types of Education/Training Program	X = Course C = Certificate Program(s) D = Degree Program(s)
	D - Degree Program(s)

Table 3: Current College Programs, Certificates, or Courses

	ENERGY EFFICIENCY OCCUPATIONS							
COLLEGE	Energy Auditor or Home Energy Rater	Building Performance or Retro- fitting Specialist	Compliance Analyst or Energy Regulation Specialist	Project Manager for Construction or Design Work	HVAC Mechanic, Technician or Installer	Resource Conservation or Energy Efficiency Manager	Building Controls Systems Technician	Building Operator or Building Engineer
Antelope Valley					C – D			
Canyons	С		D	C – D	С			
Santa Barbara City	x -c	x – c						

Community Support and Resources

There are excellent opportunities for regional colleges and the California Community Colleges Environmental Training Centers to partner with employers, industry associations, workforce partners and community organizations to meet the workforce needs of employers who hire energy efficiency workers. It will take well developed partnerships to prepare the thousands of skilled workers that will be needed based on the survey results. The table below and on the following page summarizes the existing and potential partnerships that can be leveraged.

Organization	Service Area (Type of Organization)	Contribution to Partnership
American Society of Heating, Refrigerating & Air Conditioning Engineers (ASHRAE) www.ashrae.org	Southern California Chapter (Industry Association)	Access to Employers, Industry Standards, Job Descriptions
Building Commissioning Association, (BCA) www.bcxa.org	Southwest Chapter (Industry Association)	Access to Employers, Industry Standards, Job Descriptions, Industry Certification for Certified Commissioning Professional
Building Owners & Managers Association (BOMA) www.bomasacramento.org	Greater Los Angeles Chapter (Industry Association)	Access to Employers, Industry Standards, Job Descriptions
California Building Performance Contractors Association (CBPCA) www.cbpca.org	Statewide (Industry Association)	Access to Employers, Industry Standards, Job Descriptions, Building Performance Certifications and Training for HERS raters
California Commissioning Collaborative (CCC) www.cacx.org	Statewide (Industry Association)	Access to Employers, Industry Standards, Job Descriptions
California Labor Federation AFL-CIO, Workforce and Economic Development Program www.wed-works.org	Statewide (Labor, Workforce & Economic Development Program)	Access to Labor Unions, Training Facilities through Union Locals
Environmental Training Centers, California Community Colleges* www.EnvTraining.org	Statewide (Economic & Workforce Development Program)	Technical Assistance, Curriculum Development, Training on energy auditing, regulatory compliance, and energy management/conservation.
International Facility Management Association (IFMA) www.ifmasac.org	Central Coast Chapter (Industry Association)	Access to Employers, Industry Standards, Job Descriptions, Training and Industry Certifications
Southern California Edison www.sce.com	Central & Southern California (Employer)	Industry Standards, Job Descriptions, Access to Employees for Training
Pacific Gas & Electric (PG&E) www.pge.com	Statewide (Employer)	Industry Standards, Job Descriptions, Access to Employees for Training, Training Centers (San Francisco, Stockton)
Ventura County Regional Energy Alliance* www.vcenergy.org	Ventura County (Public Agency)	Access to local sustainable energy initiatives and training services
Ventura County Economic Development Association* (VCEDA) www.vceda.org	Ventura County (Economic Development Agency)	Access to local and regional employers and political leaders.
UC Santa Barbara, Institute for Energy Efficiency http://iee.ucsb.edu	Statewide (Research & Development, Educational Institution)	Access to fellowships, seminars & lecture series, information and resources
UC Davis, Energy Efficiency Center http://eec.ucdavis.edu/	Statewide (Research & Development,	Access to internships, fellowships and job postings and forums, workshops, guest

Organization	Service Area (Type of Organization)	Contribution to Partnership
	Educational Institution)	lectures, and events
US Green Building Council (USGBC) www.usgbc-ncc.org	C4 California Central Coast Chapter (Industry Association)	Access to Employers, Industry Standards, Job Descriptions, LEED Certification Training
Workforce Investment Boards* (Ventura, Santa Barbara and San Luis Obispo Counties)	Central Coast (Workforce Development)	Access to Job Seekers, Training Funds, Employment Resources

^{*} Existing Partnership

Two relatively new initiatives are particularly noteworthy for the South Central Region. They are the Workforce Investment Board regional collaborative and the recently announced (August 2009) Green Coast Innovation Zone.

Workforce Investment Board Collaboration

The Workforce Investment Boards from Ventura, Santa Barbara, San Luis Obispo and Monterey Counties are in the early stages of a multi-county collaboration designed to leverage resources, partner on regional projects and generally establish a Central Coast presence of employer and job seeker services. The geographic similarities of this WIB collaborative and the South Central Region suggest increased opportunity for productive and successful partnerships between these respective WIBs and South Central regional colleges.

Green Coast Innovation Zone (GCiZ)

The Green Coast Innovation Zone (GCiZ) is a "regional strategy to leverage public and private assets and natural resources to stimulate innovation and entrepreneurship through research, business incubation, focused workforce development and policy development. The GCiZ will focus on the emerging green economy including renewable energy, and other technologies that promote sustainability as well as public engagement in the process of going green."²⁴ This is a tri-County effort (San Luis Obispo, Santa Barbara and Ventura) and, again represents an exciting opportunity for partnership and collaboration for South Central regional colleges.

²⁴ Green Coast Innovation Zone White Paper, August 2009

Conclusion and Recommendations

Employers in the energy efficiency sector are projected to increase employment substantially over the next three years in the South Central Region and across the state. The survey results indicate that the majority of employers are having difficulty hiring qualified candidates in all eight energy efficiency occupations studied.

This study also reveals that there are only three colleges in the South Central Region that are currently offering or developing courses and/or programs to prepare students for the energy efficiency occupations studied in this report.

According to the survey results, employers indicated that they were most comfortable with community college training for three occupations: (1) Energy Auditors or Home Energy Raters, (2) Resource Conservation or Energy Efficiency Managers, and (3) Building Controls Systems Technicians. All three occupations are projected to experience significant growth in the next three years. Two out of three employers surveyed reported great or some difficulty finding qualified applicants for resource conservation or energy efficiency managers. Over half of the employers reported great or some difficulty finding qualified energy auditors or home energy raters and building control systems technicians. As such, these three occupations should be the top priority when considering where to allocate limited resources.

Additionally over half of the employers surveyed expressed an interest in on-site customized training for current energy employees. This employer interest in community college training and services presents an opportunity for industry outreach, more in-depth study of workforce needs, and responsive curriculum and program development.

The good news is that colleges have already begun to anticipate employer needs for energy efficiency workers. Two of the eight colleges surveyed are already planning new courses or programs that will prepare students for these in-demand occupations. These new certificate programs will add students to the "pipeline" as soon as the fall 2010, and will continue to do so over the next year and beyond.

At least half of the South Central colleges have Construction Technology courses and/or programs. These colleges are ideally suited to address the training and educational needs for project managers for construction or design work; building performance or retrofitting specialists; energy auditors or home energy raters; and compliance analysts or energy regulation specialists.

South Central Community Colleges are well positioned to build a pipeline of skilled workers, create and expand industry partnerships, and meet regional workforce needs. The Center of Excellence recommends the following action steps to promote the development of a skilled energy efficiency workforce.

Recommendations

1. Build a pipeline of skilled workers.

- Create, adapt, or expand energy efficiency courses and programs at South Central Region community colleges to meet the projected demand for the eight occupations studied.
- Incorporate basic skills elements into new and existing curricula and/or programs to address the employer identified need for effective communication skills.
- Work with the Environmental Training Centers to develop model curriculum, aligned with industry standards and certifications that can be shared regionally. Utilize survey results on critical skills required by employers as a starting point.
- Raise awareness of college and secondary school career counselors about energy efficiency occupations.
- Promote energy efficiency courses and programs to unemployed/underemployed returning students who have experience in construction trades, engineering or business.

2. Create and expand industry partnerships.

- Collaborate regionally on grants to fund program development, partnerships with industry and equipment needed to expand programs on energy efficiency.
- Establish regional advisory boards to assist multiple, adjacent colleges, to identify in an on-going way, the employment skills and education requirements of employers.
- Build off of the industry partnerships developed by the Centers of Excellence for this study, to expand outreach to employers and identify potential adjunct faculty.
- Identify employers who want to partner with colleges to develop student internship programs. Three out of four employers surveyed indicated interest in developing such programs.

3. Provide on-going professional development for college faculty.

- Work with the Environmental Training Centers for technical assistance and training resources for faculty.
- Identify employers who can develop faculty internship programs and/or assist colleges with equipment donations for program development.

References

Advanced Technology Environmental and Energy Center (ATEEC), "Defining Energy Technologies and Services," 2008

American Council for an Energy-Efficient Economy, "The Size of the U.S. Energy Efficiency Market: Generating a More Complete Picture," 2008

Bureau of Labor Statistics, Dictionary of Occupational Titles, www.occupationalinfo.org

Bureau of Labor Statistics, Occupational Outlook Handbook, 2008-2009, www.bls.gov

California Public Utilities Commission, Long Term Energy Efficiency Strategic Plan, 2008

California Employment Development Department, Labor Market Information Division, www.labormarketinfo.edd.ca.gov

Center for American Progress, www.americanprogress.org

Center for Energy, Resources and Economic Sustainability (CERES) at UC Berkeley, "Energy Efficiency, Innovation and Job Creation in California," October 2008

Center for Urban Economic Development, University of Illinois at Chicago, "Career Ladders and Training Gaps in CCAP Workforce Impact Areas: Energy Efficiency, Landscape/Horticulture, and Recycling/Reuse," January 2009

City of Sacramento, "Creating a Sustainable City: 2009 Implementation Plan"

Energy Information Administration, www.eia.doe.gov, 2008

Environmental Defense Fund, Green Jobs Guidebook, 2008

Green For All, www.greenforall.org

GreenerBuildings.com, www.greenerbuildings.com/news/2008

"Hot, Flat, and Crowded," Thomas L. Friedman, p.306, 2008

Lawrence Berkeley National Lab, "Energy Efficiency Services Industry: Commercial/Industrial Workforce Requirements," C. Goldman et al, 2009.

news.cnet.com

New York City Apollo Alliance, report by Urban Agenda, "Growing Green Collar Jobs: Energy Efficiency," 2007

Sacramento Business Journal, "West Sacramento mulls green building rules," June 26, 2009, Michael Shaw.

San Francisco Chronicle, February 12, 2009; March14, 2009

U.S. Green Building Council, www.usgbc.org

Appendix A: How to Utilize this Report

This report is designed to provide current industry data to:

- Define potential strategic opportunities relative to an industry's emerging trends and workforce needs;
- Influence and inform local college program planning and resource development;
- Promote a future-oriented and market responsive way of thinking among stakeholders; and,
- Assist faculty, Economic Development and CTE administrators, and Community and Contract Education programs in connecting with industry partners.

The information in this report has been validated by employers and also includes a listing of what programs are already being offered by colleges to address those workforce needs. In some instances, the labor market information and industry validation will suggest that colleges might not want to begin or add programs, thereby avoiding needless replication and low enrollments.

About the Centers of Excellence

The Centers of Excellence (COE), in partnership with business and industry, deliver regional workforce research customized for community college decision making and resource development. This information has proven valuable to colleges in beginning, revising, or updating economic development and Career Technical Education (CTE) programs, strengthening grant applications, assisting in the accreditation process, and in supporting strategic planning efforts.

The Centers of Excellence Initiative is funded in part by the Chancellor's Office, California Community Colleges, Economic and Workforce Development Program. The total grant amount (grant number 08-305-022 for \$205,000) represents funding for multiple projects and written reports through the Northern California Center of Excellence. The Centers aspire to be the premier source of regional economic and workforce information and insight for California's community colleges.

More information about the Centers of Excellence is available at www.coeccc.net.

Important Disclaimer

All representations included in this report have been produced from primary research and/or secondary review of publicly and/or privately available data and/or research reports. Efforts have been made to qualify and validate the accuracy of the data and the reported findings; however, neither the Centers of Excellence, COE host District, nor California Community Colleges Chancellor's Office are responsible for applications or decisions made by recipient community colleges or their representatives based upon components or recommendations contained in this study.

Appendix B: Defining Industries for Energy Efficiency Research

One of the central challenges in getting feedback from employers in emerging occupations is understanding where the employers exist under current industry classifications that are largely unprepared for these emerging occupations. In looking at emerging energy efficiency occupations, this problem is particularly relevant. Although most of the secondary research examines the different job titles and occupations that are impacted by the new focus on energy efficiency there is much less discussion about which industries employ these occupations.

For this study, the Centers of Excellence focused on the industries with the greatest concentration of energy efficiency occupational opportunities. The following three industries were selected using these criteria in our search for energy efficiency employers:

- 1. Utilities and Energy Resource Management includes employers in public & private Utilities & Agencies responsible for Consulting and Planning for Energy Conservation and Resource Management (NAICS definition: 221 Utilities, 54135 Environmental consulting, 924 Administration of Environmental Programs (Public Sector), 92613 Administration & Regulation of Electricity, Gas, and other Utilities (Public Sector) This would include those occupations that are engaged in assessment and planning for energy efficiency. This industry would largely account for those positions in the public sector as well as those consultants that are guiding energy efficiency planning.
- 2. Design and or Construction of Buildings (NAICS definition: 23 Construction Residential, Commercial or Industrial), 5413 Architecture, Engineering and Design Services). This includes those occupations that are focused on building and designing more energy efficient homes, buildings and facilities. From a sector perspective we included employers who are focused on residential, commercial and industrial building development.
- 3. Facility/Building Operations and Maintenance (NAICS definition: 8113 Commercial & Industrial Equipment Repair and Maintenance, 53131 Real Estate Property Managers & Large Employers with Large Facilities) This includes those employers that hire individuals who can repair and maintain the new energy efficiency systems that are used in new and retrofitted buildings and facilities. This would include those individuals who are operating and maintaining new HVAC systems.

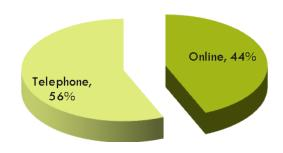
In many ways, the energy efficiency sector does not constitute an independent industry since the main activities, rather than being new efforts, often consist of a shift from standard practice to a more energy-efficient approach to design, building construction, and building operation (Goldman, 2008). At the same time, over the past 25 years, there have emerged new occupations, with new skill-sets that are not addressed within the traditional design, construction, and building operations professions and trades. Examples are energy auditing, resource conservation/energy efficiency manager, and building controls systems technician. (Goldman, LBNL, 2008; Centers of Excellence, 2009).

Appendix C: Study Methodology and Sample Data

About the Survey

The Centers of Excellence in multiple regions, in partnership with BW Research, Inc., collected workforce data on energy efficiency occupations through an in-depth survey. The survey was conducted online and by telephone during the months of March, April, May, and June of 2009.

For the South Central Region, 44 percent of the survey responses were submitted online; 56 percent were conducted by telephone.



About the Respondents

One hundred sixty-three (163) employers, representing a combined workforce of more than 13,400 South Central Region based employees, responded to the survey. The respondent's industry, size of firm, and regional location were recorded where possible. Caution should be used in generalizing results to the entire population of employers to the degree that the sample may differ from the universe.

These respondents came from carefully selected industries targeted as containing energy efficiency firms or energy efficiency-related firms. South Central Region employers in the following North American Industrial Classification sectors were asked to participate in the survey:

NAICSTitle	NAICSTitle
221 Utilities	541320 Landscape Architectural Services
236	541330 Engineering Services
238160 Roofing Contractors 238210 Electrical Contractors	541340 Drafting Services
238220 Plumbing, Heating, and Air Conditioning Contractors 238310 Building Finishing Contractors 238350 Finish Carpentry Contractors	541350 Building Inspection Services 811310 Commercial and Industrial Machinery and Equipment Repair and Maintenance
238990 All Other Specialty Trade Contractors 531311 Residential Property Managers 531312 Nonresidential Property Managers	921

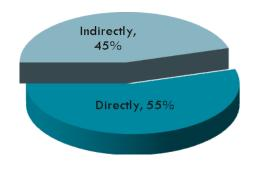
Employers were asked a series of questions to verify their firm met the study's energy efficiency definition:

Energy efficiency work could include, but is not limited to: energy audits, assessments, installations, maintenance, operation, designing and/or building, and consulting.

541310...... Architectural Services

Respondents were asked if their firm was involved in these kinds of energy efficiency efforts, either directly as a primary part of their business or indirectly in installing products or providing services that are energy efficient and reduce consumption.

Fifty-five percent of respondents identified their work as directly involved in energy efficiency, as a primary part of their business, while 45 percent responded that their firm was indirectly involved in energy efficiency work.



The following table details the current employment and growth expectations from the survey sample of employers.

Table 3: Sample 2009 Employment and Projected Employment (12-month and 3-Year Growth for Each Occupation)

Energy Efficiency Occupations	2009 Employment Estimate	12-month Projected Growth	Growth Rate	3-year Projected Growth	Growth Rate
Project managers for construction or design work	2,060	270	13%	1,060	51%
Building performance or retrofitting specialists	890	130	15%	470	53%
Resource conservation or energy efficiency managers	410	30	8%	170	41%
HVAC mechanics, technicians or installers	1,020	120	11%	240	24%
Energy auditors or home energy raters	240	40	17%	130	54%
Compliance analyst or energy regulation specialists	370	100	26%	170	45%
Building operators or building engineers	430	0	0%	0	1%
Building controls systems technician	340	30	9%	60	19%
Total, All Occupations	5,770	720		2,300	

Study Methodology: Universe of Firms

To estimate the total number of firms in the South Central Region serving San Luis Obispo, Santa Barbara, Ventura and north Los Angeles Counties, the following were considered.

 Using the NAICS codes already identified for the study as having the most relevance for energy efficiency work, business listings were acquired from InfoUSA.

- A database of businesses was also developed by the Centers of Excellence using more conventional research methods, including online searches and industry contacts.
- Additional groups of energy efficiency firms were identified through partnerships with industry associations (see below for list) that provided invaluable information about their organizations and members.
 - O United States Green Building Council (USGBC) California Central Coast Chapter
 - Ventura County Regional Energy Alliance (VCREA)

These inputs were analyzed and adjusted for relevance to the energy efficiency field, duplication of records, and firms that may not be located in the South Central Region or are no longer doing business. The total number for each database was then combined into the universe of firms, estimate (1,108).

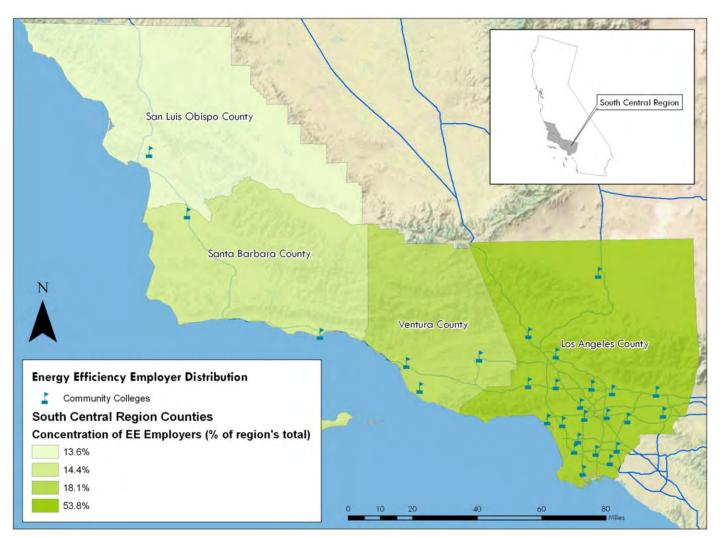
Study Methodology: Occupational Employment

Eight energy efficiency occupations were identified as high-growth and aligned with community college education programs. The combined employment in the South Central Region for the eight occupations totals at least 1,225 jobs (known employment from survey respondents) and could be as high as 13,441 jobs. The latter figure is an extrapolated estimate of employment, based on survey responses and an estimate of the total number of energy efficiency-related firms in the South Central Region. Margin of error for the 163 survey respondents (out of the universe of 1,108) is \pm 7.09 percent.

To arrive at the estimates of occupational employment currently, in 12 months and in three years, survey data for the sample was extrapolated to approximate the employment for the universe of firms.

- In the survey, respondents were asked how many individuals in each occupation were currently employed in permanent positions, full or part-time. This resulted in estimates for the distribution of employment across the sample, mean employment, and sample total employment.
- Respondents were then asked if their organization employs individuals in each of the 8 study occupations. These responses informed the percent of the sample firms employing each occupation.
- Employers were asked how many more or less of each occupation they expect to have at their location in 12 months and in three years. These responses resulted in occupational growth rates for both periods of time.

Using the percent of firms employing each occupation, mean employment from the sample, and the universe of firms estimate (see above), the current employment was estimated for each occupation. A similar method was used to calculate the approximate growth in the next 12 months and in three years. The current employment estimate was combined with the percent of firms employing each occupation, the occupational growth rate(s), and the universe of firms estimate to produce the projected employment total(s).



Appendix D: Concentration of Energy Efficiency Employers

Location of Survey Respondents	Percent of Sample
San Luis Obispo County	13.6%
Santa Barbara County	14.4%
Ventura County	18.1%
Los Angeles County	53.8%
Total	100%

NOTE: Concentration of employers could only be presented on a County level. As a result, all Los Angeles County employers are included in the concentration figures versus those in the north Los Angeles County service area (College of the Canyons and Antelope Valley College).

Appendix E: Energy Efficiency Investments in ARRA

Energy Efficiency Provision	Amount in ARRA
Weatherize homes of up to 1 million low-income residents (1), (4)	\$5 billion
Converting Federal Buildings to High-Performance Green Buildings	\$4.5 billion
Energy Efficiency and Conservation Block Grants to States	\$3.2 billion
State Energy Program (2)	\$3.1 billion
Tax credits for retrofitting existing homes (30% credit with a cap of \$1,500)	\$4.3 billion
Veterans Medical Facilities (non-recurring maintenance including energy projects)	\$1 billion
Public Housing Capital Fund (for improvement of energy efficiency and other capital and management activities)	\$4 billion
Energy and Green Retrofit investments in Elderly, Disabled and Section 8 Assisted Housing	\$250 million
Electricity delivery and energy reliability activities to modernize the electric grid (Smart Grid Technology) (3)	\$4.5 billion, including \$100 million provided for worker training activities.
Qualified Energy Conservation Bonds (QECBs) ²⁵	\$2.4 billion
Totals	\$32.35 billion

Sources: news.cnet.com; San Francisco Chronicle, February 12, 2009, "Energy and Efficiency intact in stimulus bill" by Martin LaMonica; greenforall.org; Center for American Progress.

Notes

- 1. Household eligibility is increased from 150 to 200 percent of the federal poverty income level and the per home maximum allowance is increased from \$ 2,500 to \$ 6,500. Low-income families will save an average of \$350 annually in reduced energy costs.
- Only to states that update their residential building codes, commercial building codes, create
 plans for enforcing building codes, and update regulations on utility energy efficiency
 programs.
- 3. To include demand response equipment, enhance security and reliability of the energy infrastructure, energy storage research, development, demonstration and deployment, and facilitate recovery from disruptions to the energy supply,
- 4. Green Jobs Act: \$500 million for training programs to build the green workforce is being funded by the Act.

²⁵ Build American Bonds (BABs) are another option. ARRA created these bonds to stimulate the economy by assisting state and local governments in financing capital projects at lower borrowing costs. This debt instrument can be used for clean energy and energy efficiency projects (www.energycenter.org).

Appendix F: California's Key Legislative and Policy Initiatives

AB 32: Assembly Bill 32 (AB32): The California Global Warming Solutions Act of 2006 mandates that California must reduce its green house emissions to 1990 levels by 2020. The bill sets a goal of approximately an 11% reduction from current emissions levels and nearly a 30% reduction from projected business-as-usual levels in 2020.

The California Air Resources Board's (CARB) Draft Scoping Plan for AB 32: Implementation states that "California will need to greatly expand on energy efficiency efforts to meet our greenhouse gas emission reduction goals." CARB's Draft Scoping Plan identifies energy efficiency as the second largest component of the State's overall emissions reduction program. (source: CPUC Energy Efficiency Strategic Plan)

Energy Efficiency and California Block Grants (AB 2176): In 2008, AB 2176 was amended to require the California Energy Commission (CEC) to administer funds allocated to the state from the federal Energy Independence and Security Act of 2007 (Energy Act) for energy efficiency projects. The bill stipulates that 60% of Energy Act funds be used to provide grants to cities and counties with relatively small populations, and the remaining 40% to be used to provide grants to entities eligible under the federal act.

The Warren-Alquist State Energy Resources Conservation and Development Act (AB 2309): This 2008 law requires the California Public Utilities Commission (CPUC) to authorize the investor-owned utilities (IOUs) to provide energy efficiency audits for owner-occupied residential buildings built before January 1, 2006 upon owner request and make recommendations to the owner on cost-effective energy saving measures.

Energy Efficiency and Water Programs (AB 2404): This law, enacted in 2008, requires the CPUC to report to the Legislature the outcome of a pilot project that was established by the CPUC to determine whether water conservation projects are cost-effective means to saving energy, and make recommendations as to whether the utilities could achieve cost-effective energy efficiency improvements via water conservation projects.

California Public Utilities Commission Long Term Energy Efficiency Strategic Plan, (2008): Sets forth a roadmap for energy efficiency in California through the year 2020 and beyond. At the heart of the Plan are four bold strategies for achieving the aggressive goals outlined in the document. These goals are outlined below:

California's Big Bold Energy Efficiency Strategies:

- All new residential construction in California will be zero net energy by 2020.
- All new commercial construction in California will be zero net energy by 2030.
- Heating, Ventilation and Air Conditioning (HVAC) will be transformed to ensure that its energy performance is optimal for California's climate.
- All eligible low-income customers will be given the opportunity to participate in the low income energy efficiency (LIEE) program by 2020.

Energy Action Plan II (2005): Established "loading order" for energy use in state, making energy efficiency the top priority energy resource.

State Building Codes- Title 24: California's Title 24 Building Energy Efficiency Standards regulates building sector policies (new and existing) in the areas of lighting and HVAC systems in commercial, government and residential buildings, as well as appliances used within those buildings. Title 24 which is updated every 3 years will continue to have a major impact on the growth of energy efficiency occupations, as the standards continue to become stricter and require higher levels of energy efficiency in the future.

California has adopted the first statewide green building code which will promote green building practices and energy efficient technologies. The provisions of the California Building Code will apply to every building in California. The new standards become guidelines starting July 2009 and a grace period will render the new code optional until 2010 so that industry and enforcement agencies have time to prepare for the new building standards.

Governor's Green Building Executive Order S-20-04: (2004) Directed state agencies to make state-owned facilities 20% more energy efficient by 2015.

Appendix G: Energy Efficiency Programs Provided by Local Utilities

Pacific Gas & Electric (PG&E)

Program	What it Provides	Website for Information
Residential Lighting Residential HVAC Residential Appliance 1-2-3 Cashback	Incentives and information for lighting equipment, cooling systems, and rebates for energy-efficient appliances.	http://www.pge.com/myhome/ http://www.pge.com/myhome/saveenergymone y/rebates/index.shtml
Commercial/Industrial Incentives & Rebates Real Time Metering Load Management C/I Efficiency Services	Efficiency program for commercial and industrial customers	http://www.pge.com/mybusiness/ http://www.pge.com/mybusiness/energysavings rebates/
Pacific Energy Center (San Francisco) Energy Training Center (Stockton)	Education center that provides technical information, design tools, and advice for energy efficiency.	http://www.pge.com/mybusiness/edusafety/tra ining/pec http://www.pge.com/mybusiness/edusafety/tra ining/stockton
Demand Response Programs	A variety of programs for small and larger business customers.	http://www.pge.com/mybusiness/energysavings rebates/demandresponse/
Incentives by Industry	Details on efficiency incentives for specific industries.	http://www.pge.com/mybusiness/energysavings rebates/incentivesbyindustry/
Agricultural and Food Processing	Incentive programs and services for agricultural customers.	http://www.pge.com/mybusiness/energysavings rebates/incentivesbyindustry/agriculture/

Southern California Edison (SCE) Energy Efficiency Programs

Program	What it Provides	Website for Information
Express Efficiency	Generous cash rebates for business customers toward the purchase and installation of qualified equipment that improves their facility's energy efficiency.	http://www.sce.com/ExpressEfficiency/express-efficiency
Non-Residential Energy Audit Program	Free assistance for small to medium business customers to assess their energy usage and energy cost, and available cash incentives.	http://www.sce.com/b-rs/small-medium/audit/non-residential-audit.htm
Standard Performance Contract	Financial incentives for businesses to offset the capital cost of installing new high efficiency equipment or systems.	http://www.sce.com/b-rs/large- business/spc/standard-performance- contracts.htm
Agricultural Energy Efficiency Program	Energy-efficient solutions for small and large farms, ranches, and dairies.	http://www.sce.com/b- rs/agriculture/agriculture.htm
California New Homes Program	Financial incentives to homebuilders who construct homes that exceed California's energy efficiency standards for new residential construction (Title 24).	http://www.sce.com/b-rs/bb/cali-new- homes/california-new-homes- program.htm
Direct Install Program	Free energy efficient products for small businesses, including free installation and long-term savings with no underlying costs.	http://www.sce.com/b-rs/small- medium/direct-install/direct-install.htm

Program	What it Provides	Website for Information
Pre-qualifies contractors who can improve the reliability and efficiency of customer A/C investment by providing maintenance services that will lengthen the life of their equipment and prevent the cost of unplanned downtime.		http://www.sce.com/b- rs/commercial/air-conditioning- quality.htm
Industrial Energy Efficiency Programs	Combines industrial energy expertise with incentives to help industrial customers save energy, money and the environment.	http://www.sce.com/b-rs/industrial/ieep.htm
Innovative Designs for Energy Efficiency Activities Program	Focus is on different marketing or delivery methods, different market segments, and/or different technologies from those offered in the SCE portfolio.	http://www.sce.com/AboutSCE/Regulat ory/eefilings/IDEEAProgram/default.ht m
Retro-Commissioning	Save commercial customers 5-20% on their energy bills. Experienced engineers work closely with customers and their staff to find cost-effective ways to optimize their building's performance, lower electricity bills and improve occupant comfort.	http://www.sce.com/b-rs/small- medium/
Savings By Design	Information and analysis tailored to the needs of customer projects to help them design the most efficient building possible. Helps offset the costs of energy-efficient buildings. Reward designers who meet ambitious energy efficiency targets.	http://www.sce.com/b-rs/bb/savings- by-design.htm
Community Partnerships	Dynamism and a keen awareness of energy efficiency best practices (i.e., enhancing the design, implementation and evaluation of energy saving technologies). Also execute substantive and vital business and community projects that save energy, money and the environment.	http://www.sce.com/business/energy- solutions/energy-efficiency- partnerships.htm
Demand Response Contracts	Demand response resources from a third party contractor.	http://www.sce.com/b-rs/demand- response-programs/demand-response- contracts.htm
Permanent Load Shifting (PLS)	Assist business customers with resources to acquire PLS enabling technologies to reduce their energy bills by shifting load from peak time periods when rates are higher to midand off-peak periods when rates are lower.	http://www.sce.com/pls/permanent- load-shifting.htm
Agriculture Pumping – Interruptible Program	Customers earn a year-round monthly bill credit when they agree to temporarily interrupt electric service to their equipment during a power emergency.	http://www.sce.com/b- rs/agriculture/agricultural-pumping- interruptible.htm
Auto Demand Response	Enables customers with Energy Management Systems to participate without manual intervention.	http://www.sce.com/b-rs/large- business/auto-demand-response.htm

Program	What it Provides	Website for Information
An interruptible rate designed for customers and aggregators (participants) whose monthly Maximum Demand or aggregated monthly Maximum Demand reaches or exceeds 200 kW and who commit to curtail at least 15% of their Maximum Demand, which shall not be less than 100 kW per period of Interruption.		http://www.sce.com/tou
TOU-BIP Event Status	Notifies customers that an interruption event is underway via the Remote Terminal Unit and the dedicated telephone.	http://www.sce.com/b-rs/large- business/event-status/tou-bip-event- status.htm
Capacity Bidding Program	Internet-based program that offers financial incentives to customers agreeing to reduce their energy use when SCE forecasts and calls a critical "event".	http://www.sce.com/cbp
Critical Peak Pricing	Rate discounts to customers for shifting or reducing electricity use during critical peak events in the summer season.	http://www.sce.com/b-rs/large- business/cpp/critical-peak-pricing.htm
Demand Bidding Program (DBP)	Internet-based bidding program that offers qualified participants (who have at least one service account with a demand of 200 kilowatts or greater) the opportunity to receive bill credits for voluntarily reducing load when a DBP event is called.	http://www.sce.com/dbp
Optional Binding Mandatory Curtailment Program	Exempts customers from rotating outages in exchange for partial power reductions from their entire circuit over a longer period.	http://www.sce.com/b-rs/large- business/optional-binding-mandatory- curtailment.htm
Summer Discount Plan	SCE installs a cycling device on customer's central air conditioner. In exchange, customers receive a credit on their summer season electric bills for permitting SCE to periodically turn off, or "cycle", their air conditioner(s).	http://www.sce.com/summerdiscount
Self Generation Incentive Program (SGIP)	Business customers with a demand of 30 kilowatts or more can receive a cash incentive from 60 cents to \$4.50 per watt for installing qualifying electricity generating equipment under SGIP.	http://www.sce.com/customergeneration/customer-generation.htm
Technical Assistance & Technology Incentives	Free demand response site assessments to eligible commercial and industrial customers and offers financial incentives for installing eligible demand response equipment that reduce electricity usage during periods of peak demand.	http://www.sce.com/b-rs/large- business/technical-assistance-technology- incentives.htm
Agricultural Technology Application Center (Tulare, CA)	Education center that provides energy solutions for an industry that is becoming more high-tech and complex every day.	http://www.sce.com/b-sb/energy- centers/

Program	What it Provides	Website for Information
Customer Technology Application Center (Irwindale, CA)	Education center that provides information about energy management and efficiency. It provides solutions tailored to business needs.	http://www.sce.com/b-sb/energy-centers/
Multifamily Energy Efficiency Rebate Program	Property owners and managers incentives on a broad list of energy efficiency improvements in lighting, HVAC, insulation and window categories. These improvements are to be used to retrofit existing multifamily properties of two or more units.	http://www.sce.com/residential/rebates -savings/multifamily/multifamily-energy- efficiency.htm
Energy Efficient Evaporative Cooling Rebate	\$600 for an energy efficient evaporative cooling system.	http://www.sce.com/residential/rebates -savings/heating-cooling/evaporative- cooling.htm
ENERGY STAR® Qualified Room Air Conditioner Rebate	\$50 back on an ENERGY STAR® qualified room air conditioner! This rebate is part of the Home Energy Efficiency Rebate Program (HEER).	http://www.sce.com/residential/rebates -savings/heating-cooling/energy-star- air-conditioners.htm
Whole House Fan Rebate	\$50 back on a Whole House Fan. This rebate is part of the HEER.	http://www.sce.com/residential/rebates -savings/heating-cooling/whole-house- fan.htm
Pool Pump & Motor Rebate	\$200 back for a Two-speed pool pump or Variable-speed pool pump purchased and installed from January 1, 2009 through December 31, 2009. This rebate is part of the HEER.	http://www.sce.com/residential/rebates -savings/pool/pool-pump-motor.htm
ENERGY STAR® Qualified Refrigerator Rebate	\$50 back on an ENERGY STAR® qualified refrigerator. This rebate is part of the HEER.	http://www.sce.com/residential/rebates -savings/appliance/energy-star- fridge.htm
Energy efficient Electric Water Heater Rebate	\$30 back for purchasing an energy efficient electric water heater. This rebate is part of the HEER.	http://www.sce.com/residential/rebates -savings/appliance/electric-water- heater.htm
Refrigerator and Freezer Recycling Program	\$50 for old, working refrigerator or freezer.	http://www.sce.com/residential/rebates -savings/appliance/fridge-freezer- recycling.htm
A/C Quality	Saves money on cooling bills and improves comfort by ensuring that central A/C systems are efficient and reliable.	http://www.sce.com/residential/rebates -savings/heating-cooling/air- conditioner-quality.htm
Energy Star® Lighting	From time to time, SCE works with manufacturers and retailers to make possible special discount prices on specific ENERGY STAR® qualified lighting products. You might see the SCE logo on packages at your favorite stores.	http://www.sce.com/residential/rebates -savings/lighting/energy-star- lighting.htm
SCE Operation Light Exchange	Allows residential customers to exchange halogen torchiere floor lamps and incandescent floor/table/desk lamps/night lights for new Energy Star labeled lamps.	www.scelampexchange.com

Program	What it Provides	Website for Information
Solar Incentives	Rebates on fixed and tracking photovoltaic (solar energy) systems, as part of the California Solar Initiative.	http://www.sce.com/residential/rebates -savings/csi/

Southern California Gas Energy Efficiency Programs

Program	What it Provides	Website for Information
Home Energy Efficiency Survey	An Energy Efficiency Survey to help customers identify where they can reduce consumption and lower their energy bills.	http://www.socalgas.com/residential/energysurvey/index.html
Residential Rebates	Rebates for making energy efficient home improvements or upgrading to qualified, high-efficiency appliances.	http://www.socalgas.com/rebates/residential/
Multifamily Rebates	Owners/property managers of apartments and mobile home parks can implement a range of energy efficiency improvements to lower bills and increase comfort.	http://www.socalgas.com/rebates/multifamily/
Home Energy & Water Efficiency Kit Request	Customers can save energy by signing up for a no cost energy kit.	http://www.socalgas.com/residential/EE _kit_promo/index.html
Conservation Tips	Energy and money saving tips for one's home.	http://www.socalgas.com/residential/conservation/index.html
Energy Efficiency Contractor Programs	Energy-saving programs offered by energy efficiency contractors.	http://www.socalgas.com/energyefficiency/contractors_all.html
Home Energy Upgrade Financing	\$2,500 to \$20,000 to purchase and install energy-efficient upgrades.	http://www.socalgas.com/rebates/residential/financingtaxcredits.html
Advanced Home Program	A residential new construction program that encourages builders to develop single family and multi-family homes that incorporate sustainable design and higher energy-efficiency standards through education, design assistance and financial incentives.	http://www.socalgas.com/construction/a hp/index.html
Savings By Design	Provides energy analysis and financial incentives of up to \$150,000 for commercial and \$500,000 for industrial customers considering a new process line, new facility, or new equipment.	http://www.socalgas.com/business/sbd/index.html
Energy Efficiency Programs for Commercial/Industrial Large Business Customers	Incentives up to \$2,000,000 per premise per year on qualifying energy-efficient equipment retrofits, process redesigns (or a combination of both) for projects that can save more than 200,000 therms per year.	http://www.socalgas.com/business/effici ency/largeBusinessCustomers.html
Express Efficiency Rebates	Cash rebates up to \$200,000 per customer per year to offset the cost of new, energy-efficient equipment.	http://www.socalgas.com/business/rebates/er_express_rebates.html

Program	What it Provides	Website for Information
Business Energy Efficiency Programs	Incentives of up to \$2,000,000 per premise per year for eligible core or non-core customers on qualifying new energy-efficient equipment, process improvements, or a combination of both.	http://www.socalgas.com/business/effici ency/beep/index.html
Commercial/Industrial Incentives	Incentives for new energy-efficient equipment, refurbishing of selected applications or modification of gas related processes.	http://www.socalgas.com/business/rebates/ic_home.html
Industrial End User Program	Offered at no charge, helps industrial customers work through technical issues to identify and quantify cost savings from complex energy-efficiency projects.	http://www.socalgas.com/business/effici ency/industrialEndUser.html
Commercial Food Service Rebates	Rebates for equipment replacement, which offset the initial purchase cost, plus energy savings and lower operating costs.	http://www.socalgas.com/business/rebates/parr.html
Vendor Participation Program	Allows suppliers and installers of insulation, steam traps, boilers and other qualifying measures to apply for energy efficiency rebates on behalf of their customers.	http://www.socalgas.com/business/vend orParticipationProgram/
Self Generation	Financial incentives to help business customers offset the cost of installing systems to generate their own electricity.	http://www.socalgas.com/business/self Gen/index.html
Gas Engines	Funding to replace or rebuild existing gas engine and pump.	http://www.socalgas.com/business/rebates/gasEngines.html
Energy Resource Center	Resource center which offer certification and training programs.	http://www.socalgas.com/business/reso urceCenter/ercHome.html
Food Service Equipment Center	Equipment center where someone can "test drive" more than 150 pieces of equipment from more than 60 different manufacturers.	http://www.socalgas.com/business/food Service/
Energy Challenger Survey	Survey that helps businesses find out how they can save energy and money.	http://www.socalgas.com/business/ener gysurvey/index.html
On-Bill Financing	Working in conjunction with The Gas Company's energy efficiency programs, On-Bill Financing offers qualified business customers 0%, unsecured financing from \$5,000 to \$250,000 per meter for taxpayer-funded institutional customers (e.g. cities, counties, etc.) and \$5,000 to \$100,000 per meter for non-institutional customers to facilitate the purchase and installation of qualifying natural gas energy efficiency measures.	http://www.socalgas.com/business/rebates/onBillFinancing.html
Equipment & Technology	For information on natural gas equipment & technologies.	http://www.socalgas.com/business/usef ullnnovations/tsHome.html

Appendix H: "Energy Efficiency, Innovation and Job Creation in California"

A summary of the key findings of a recent study conducted by the Center for Energy, Resources and Economic Sustainability (CERES) at UC Berkeley is below. The 2008 study illustrates why investing in energy efficiency has already paid big economic and job creation dividends and has the potential to pay even larger dividends in the future.

California's Job Creation through Energy Efficiency: The Past

- Energy efficiency measures have, enabled California households to redirect their expenditures toward other goods and services, creating about 1.5 million (full-time equivalent) jobs with a total payroll of \$45 billion, driven by well-documented household energy savings of \$56 billion from 1972-2006.
- As a result of energy efficiency, California reduced its energy import dependence and directed a greater percentage of its consumption to in-state, employment-intensive goods and services, whose supply chains also largely reside within the state, creating a "multiplier" effect of job generation.
- The same efficiency measures resulted in slower (but still positive) growth in energy supply chains, including oil, gas, and electric power. For every new job foregone in these sectors, however, more than 50 new jobs have been created across the state's diverse economy. (Note: This comparison is for net combined job creation, meaning we count both cumulative effects of both job creation and job losses.)

California's Job Creation through Energy Efficiency: The Future

- By including the potential for innovation, we find that the proposed package of policies in the California Air Resources Board (CARB) Draft Scoping Plan achieves 100 percent of the GHG emissions reduction targets as mandated by AB 32, while increasing the Gross State Product (GSP) by about \$76 billion, increasing real household incomes by up to \$48 billion and creating as many as 403,000 new efficiency and climate action driven jobs.
- The economic benefits of energy efficiency innovation have a compounding effect. The first 1.4 percent of annual efficiency gain produced about 181,000 additional jobs, while an additional one percent yielded 222,000 more. It is reasonable to assume that the marginal efficiency gains will be more costly, but they have more intensive economic growth benefits. (Note: Job creation in the second case is larger because we assume energy efficiency applies to electricity use by all sectors, while the 1.4 percent efficiency improvement in the baseline applies only to household electricity demand.)
- Existing energy efficiency programs and proposed state climate policies will continue the structural shift in California's economy from carbon intensive industries to more job intensive industries. While job growth continues to be positive in the carbon fuel supply chain, it is less than it would be without implementation of these policies.
- A lower carbon future for California is a more prosperous and sustainable future.

Appendix I: Occupational Profiles

Occupation: HVAC Mechanics, Technicians or Installers

HVAC mechanics, technicians or installers install, repair and maintain heating, ventilation, air conditioning and refrigeration systems. The following list describes in more detail some of the tasks that may be required of HVAC mechanics, technicians or installers:²⁶

- Technicians must be able to maintain, diagnose, and correct problems with heating, air conditioning, and refrigeration systems.
- Some technicians may sell service contracts to their clients to provide for regular maintenance of the heating and cooling systems.
- Technicians follow blueprints or other specifications to install oil, gas, electric, solid-fuel, and multiple-fuel heating systems and air conditioning systems.
- When air conditioning and refrigeration technicians service equipment, the refrigerants used are carefully conserved, recovered, and recycled as the release of these refrigerants can be harmful to the environment.

Occupational Outlook: Concern for the environment has prompted the development of new energy-saving heating and air conditioning systems. An emphasis on better energy management should lead to the replacement of older systems and the installation of newer more efficient systems in existing homes and buildings. Installation of new air conditioning and heating systems in existing buildings also continues during construction slumps, as individuals and businesses adopt more energy-efficient equipment to cut utility bills.

HVAC technicians are expected to experience significant growth in the immediate future.

- In the South Central Region, employment in this occupation is projected to increase 11 percent over the next 12 months (120 new jobs).
- Over the next three years, employment is projected to increase 24 percent or by 240 jobs.
- In addition to increased demand for HVAC technicians, 61 percent of employers surveyed experience difficulty finding qualified applicants for these positions, with 25 percent of employers responding "great" difficulty.

Career Pathways: Because of the increasing sophistication of heating, air conditioning, and refrigeration systems, employers may prefer to hire those who have completed technical school training or a formal apprenticeship.

Lateral occupation: In addition to installation, some sheet metal workers specialize in testing, balancing, adjusting, and servicing existing air conditioning and ventilation systems to make sure they are functioning properly and to improve their energy efficiency. Properly installed duct systems as a key component to heating, ventilation, and air conditioning (HVAC) systems; sometimes duct installers are called HVAC technicians. A growing activity for sheet metal

_

 $^{^{26}}$ Occupational Outlook Handbook, 2008-2009, "Heating, Air-Conditioning, and Refrigeration Mechanics and Installers," www.bls.gov/oco

workers is building commissioning, which is a complete mechanical inspection of a building's HVAC, water, and lighting systems.²⁷

Advancement usually takes the form of higher wages. Some technicians may advance to positions as supervisor or service manager. Others may move into sales and marketing or become building superintendents, cost estimators, or system test and balance specialists.

- 47 percent of employers surveyed preferred HVAC technicians with experience in the industry, while 31 percent indicated preference for a specific Associate degree or program certificate, and 3 percent indicated preference for a Bachelor's degree.
- When asked what skills are most important, South Central Region employers working in Facility or Building Operations and Maintenance indicated they value the ability to communicate with customers, in writing and in person (96 percent), and understanding of building control and automation systems (84 percent).

Occupational Wages: In the South Central Region, the annual wages (based on survey responses) for HVAC technicians are:

	Entry Level Median Annual Wage	Experienced Level Median Annual Wage
HVAC Technicians	\$37,440	\$52,000

Entry level is loosely defined as new hires up to one-year experience on-the-job, while experienced level is more typically defined as those workers with more than three years experience on-the-job.

Occupation: Project Managers for Construction or Design Work

Project Managers for Construction or Design Work are responsible for communicating with project partners and ensuring that the project is completed in a timely manner and within budget. The following list describes in more detail some of the tasks that may be required of Project Managers for Construction or Design Work:²⁸

- Construction managers plan, direct, and coordinate a wide variety of construction projects.
- They are often called project managers, constructors, construction superintendents, project engineers, construction supervisors or general contractors.
- Project managers for Construction or Design Work determine the best way to get materials to the building site and the most cost-effective plan and schedule for completing the project.
- They oversee the delivery and use of materials, tools, and equipment; worker productivity and safety, and the quality of construction.
- They are also responsible for obtaining all necessary permits and licenses and may direct or monitor compliance with building and safety codes, other regulations and requirements set by the project's insurers.

 $^{^{27}}$ Occupational Outlook Handbook, 2008-2009, "Sheet Metal Workers," www.bls.gov/oco

²⁸Occupational Outlook Handbook, 2008-2009, "Construction Managers," www.bls.gov/oco

Occupational Outlook: Concern for the environment has prompted the development of new energy-saving heating and air conditioning systems. An emphasis on better energy management should lead to the replacement of older systems and the installation of newer more efficient systems in existing homes and buildings. Installation of new air conditioning and heating systems in existing buildings also continues during construction slumps, as individuals and businesses adopt more energy-efficient equipment to cut utility bills.

Sophisticated technology and the proliferation of laws setting standards for buildings and construction materials, worker safety, energy efficiency, environmental protection, and the potential for adverse litigation have further complicated the construction process. Advances in building materials and construction methods, the need to repair or replace infrastructure nationwide, and the growing number of multipurpose buildings and energy efficient structures will further add to the demand for more construction managers.

Project Managers for Construction or Design Work are expected to experience high growth in the immediate future.

- In the South Central Region, employment in this occupation is projected to increase 13 percent over the next 12 months (270 new jobs).
- Over the next three years, employment is projected to increase 51 percent or by 1,060 jobs.
- In addition to increased demand for Project Managers, 58 percent of employers surveyed experience difficulty finding qualified applicants for these positions, with 25 percent of employers responding "great" difficulty.

Career Pathways: Traditionally, people advanced to construction management positions after having substantial experience as construction craft workers (carpenters, masons, plumbers, or electricians) or after having worked as construction supervisors or as owners of independent specialty contracting firms. However, as construction processes become increasingly complex, employers are placing more importance on specialized education after high school.²⁹

- 30 percent of employers surveyed preferred Project Managers with a related Bachelor's degree, while 24 percent indicated preference for a specific Associate degree or program certificate, and 29 percent preferred industry experience.
- When asked what skills are most important, South Central Region employers working in Design and/or Construction of New Buildings indicated they value the ability to communicate with customers, in writing and in person (96 percent), understanding of local and state energy efficiency requirements and incentives for new and existing buildings (77 percent), general construction experience (91 percent), and general understanding of the mechanics and engineering of energy systems, including HVAC, lighting, and renewable energy systems (77 percent).

-

²⁹Occupational Outlook Handbook, 2008-2009, "Construction Managers," www.bls.gov/oco

Occupational Wages: In the South Central Region, the annual wages (based on survey responses) for Project Managers for Construction or Design Work are:

	Entry Level Median Annual Wage	Experienced Level Median Annual Wage
Project Managers for Construction or Design Work	\$50,000	\$75,000

Entry level is loosely defined as new hires up to one-year experience on-the-job, while experienced level is more typically defined as those workers with more than three years experience on-the-job.

Occupation: Building Performance or Retrofitting Specialist

Building performance or retrofitting specialist are contractors who improve the energy efficiency of homes or buildings by installing insulation, windows, lighting and other energy efficient products. The following list describes in more detail some of the tasks that may be required of building performance or retrofitting specialist: These workers may also be called weatherization specialists, insulation workers, or other trade specific titles.³⁰

- Install energy efficient products for residential or building retrofits, including windows, doors, insulation, lighting and other weatherization materials in compliance with retrofitting standards.
- Replace gas appliances, furnaces, water heaters, air conditioning units, and air filtration systems with more energy efficient upgrades.
- Replace or seal air ducts where air leakage occurs.
- Use tools for cutting insulating materials, welding to join sheet metal or secure clamps, and compressors to blow or spray insulation.

Occupational Outlook: Demand for building performance and retrofitting specialists will be spurred by the continuing need for energy efficient homes and buildings, both of which will generate work in existing structures and new construction. Building performance or retrofitting specialists are expected to experience significant growth in the immediate future.

- In the South Central Region, employment in this occupation is projected to increase 15 percent over the next 12 months (130 new jobs).
- Over the next three years, employment is projected to increase 53 percent or by 470 jobs.
- In addition to increased demand for building performance or retrofitting specialists, 57
 percent of employers surveyed experience difficulty finding qualified applicants for
 these positions, with 22 percent of employers responding "great" difficulty.

Career Pathways: For most entry-level specialists working in residential applications, learning is mostly done on-the-job but for commercial and industrial settings a formal apprenticeship program or additional training or education is generally required.³¹

 $^{^{30}}$ Occupational Outlook Handbook, 2008-2009, "Insulators," www.bls.gov/oco

³¹Occupational Outlook Handbook, 2008-2009, "Insulators," www.bls.gov/oco

- 35 percent of employers surveyed preferred building performance or retrofitting specialists with a specific Associate degree or program certificate, while 12 percent indicated specialists would benefit from a related Bachelor's degree and 33 percent would consider experience in the industry adequate.
- When asked what skills are most important, South Central Region employers working in Improving Energy Efficiency in Homes (Retrofitting Homes) indicated they value the ability to communicate with customers, in writing and in person (100 percent), building inspection for safety, quality of installation, verification of efficiency (100 percent), understanding of local and state energy efficiency requirements and incentives for new and existing buildings (95 percent), ability to conduct home performance diagnostic testing (91 percent), and construction skills related to Energy Efficiency, including installing insulation, windows, and weatherization material (86 percent).

Occupational Wages: In the South Central Region, the annual wages (based on survey responses) for Building Performance or Retrofitting Specialists are:

	Entry Level Median Annual Wage	Experienced Level Median Annual Wage
Building Performance or Retrofitting Specialists	\$41,600	\$62,400

Entry level is loosely defined as new hires up to one-year experience on-the-job, while experienced level is more typically defined as those workers with more than three years experience on-the-job.

Occupation: Energy Auditors or Home Energy Raters

Energy auditors or home energy raters are responsible for collecting, analyzing, and validating energy usage in the field and preparing reports on a building or home's total energy profile. The following list describes in more detail some of the tasks that may be required of energy auditors or home energy raters.

- Conduct energy audits, which may include testing heating, ventilation, air conditioning, water heating systems, doors, windows, lighting and insulation for efficiency.
- Use current technology such as infrared cameras, blower door testing equipment, balometers, and other diagnostic instruments to gather energy efficient data and compute energy use analysis and overall building performance.
- May install minor energy saving measures and educate customers about how to reduce energy use through lifestyle changes, building retrofits, and utility programs.

Occupational Outlook: Demand for energy auditors or home energy raters will be spurred by the continuing need for energy efficient buildings and residential and commercial cost-saving measures. Energy auditors or home energy raters are expected to experience significant growth in the immediate future.

• In the South Central Region, employment in this occupation is projected to increase 17 percent over the next 12 months (40 new jobs).

- Over the next three years, employment is projected to increase 54 percent or by 130 jobs.
- In addition to increased demand for energy auditors or home energy raters, 55 percent of employers surveyed experience difficulty finding qualified applicants for these positions, with 20 percent of employers responding "great" difficulty.

Career Pathways: Energy auditors or home energy raters may advance into the occupation in a variety of ways. Home energy raters may have experience in retrofitting or weatherization occupations, building inspection or as an HVAC technician. Energy auditors may have more technical education or professional experience.

- 55 percent of employers surveyed preferred energy auditors or home energy raters with a specific Associate degree or program, while 25 percent indicated preference for a related Bachelor's degree and 5 percent would consider experience in the industry adequate.
- When asked what skills are most important, South Central Region employers working in Improving Energy Efficiency in Existing Buildings (Retro-Commissioning) indicated they value the ability to communicate with customers, in writing and in person (100 percent), ability to test and troubleshoot building and process systems, including HVAC, electrical and electronic systems (86 percent), ability to perform measurement and verification of energy systems (86 percent), understanding of local and state energy efficiency requirements and incentives for existing buildings (100 percent), and ability to program a building's energy management system, including control strategies (71 percent).

Occupational Wages: In the South Central Region, the annual wages (based on survey responses) for Energy Auditors or Home Energy Raters are:

	Entry Level Median Annual Wage	Experienced Level Median Annual Wage
Energy Auditors or Home Energy Raters	\$49,650	\$83,200

Entry level is loosely defined as new hires up to one-year experience on-the-job, while experienced level is more typically defined as those workers with more than three years experience on-the-job.

Occupation: Resource Conservation or Energy Efficiency Managers

Resource conservation or energy efficiency managers assess current energy and resource consumption and develop strategies to reduce usage. The following list describes in more detail some of the tasks that may be required of resource conservation or energy efficiency managers.

- Develop, plan and analyze energy efficiency measures and programs for public or private organizations to reduce energy consumption.
- Manage energy efficiency projects and policies for an organization or commercial, residential, and governmental clients.
- Perform market analysis and research and consult on demand side energy programs.
- May conduct energy simulation modeling and technology feasibility studies for an organization or commercial, residential, and governmental clients.

Occupational Outlook: Demand for resource conservation or energy efficiency managers will be impacted by the influx of legislation and regulation specific to energy use and energy efficiency. Resource conservation or energy efficiency managers are expected to experience significant growth in the immediate future.

- In the South Central Region, employment in this occupation is projected to increase 8 percent over the next 12 months (30 new jobs).
- Over the next three years, employment is projected to increase 41 percent or by 170 jobs.
- In addition to increased demand for resource conservation or energy efficiency managers,
 68 percent of employers surveyed experience difficulty finding qualified applicants for
 these positions, with 30 percent of employers responding "great" difficulty.

Career Pathways: Resource conservation or energy efficiency managers may begin their careers as energy auditors or home energy raters and move into a management position with a combination of work experience and additional education.

- 51 percent of employers surveyed preferred resource conservation or energy managers with a related Bachelor's degree, while 19 percent indicated preference for a specific Associate degree or program certificate, and 5 percent would consider experience in the industry adequate.
- Over 55 percent of employers expressed interest in a two-year Associate degree program for resource and conservation management.
- When asked what skills are most important, South Central Region employers working in
 Utilities and Resource Management indicated they value the ability to communicate with
 customers, in writing and in person (96 percent), understanding of local and state energy
 efficiency requirements and incentives for new and existing buildings (63 percent), and
 identify and apply regulatory codes when conducting energy assessments and/or site
 visits (67 percent).

Occupational Wages: In the South Central Region, the annual wages (based on survey responses) for resource conservation or energy efficiency managers are:

	Entry Level Median Annual Wage	Experienced Level Median Annual Wage
Resource Conservation or Energy Efficiency Managers	\$43,370	\$74,880

Entry level is loosely defined as new hires up to one-year experience on-the-job, while experienced level is more typically defined as those workers with more than three years experience on-the-job.

Occupation: Building Controls Systems Technicians

Building controls systems technicians combine some of the traditional skill sets of building technicians with advanced skills in controls programming, networking, and systems integration. The following list describes in more detail some of the tasks that may be required of building controls systems technicians.

- Diagnoses, repairs and optimizes complex electronic building controls systems, requiring extensive knowledge of a variety of electronic and/or digital controls systems.
- Ability to test and write modifications in multiple languages of systems software.
- Ability to read and interpret detailed drawings, sequence of operations, specifications, operating manuals and other written materials
- Works closely with other skilled trades and building engineer to trouble-shoot and resolve problems with HVAC and Building Systems.

Occupational Outlook: Demand for building controls systems technicians is increasing due to advancing technology in building systems and the need for qualified workers to monitor, repair and maintain these systems to ensure a safe and comfortable building environment. Building controls systems technicians are expected to experience significant growth in the immediate future.

- In the South Central Region, employment in this occupation is projected to increase 9 percent over the next 12 months (30 new jobs).
- Over the next three years, employment is projected to increase 19 percent or by 60 jobs.
- In addition to increased demand for technicians, 52 percent of employers surveyed experience difficulty finding qualified applicants for these positions, with 33 percent of employers responding "great" difficulty.

Career Pathways: Building controls systems technicians may transition into this occupation from related jobs, such as HVAC technician or junior building operator/engineer. With experience and additional education, building controls systems technicians may advance to gain greater responsibility for larger and more complex facilities.

- 41 percent of employers surveyed preferred building controls systems technicians with a specific Associate degree or certificate, while only 4 percent indicated technicians would benefit from a related Bachelor's degree and 33 percent would consider experience in the industry adequate.
- Almost half (49 percent) of the employers surveyed expressed interest in a two-year Associate degree or certificate program for building controls systems technicians.
- When asked what skills are most important, South Central Region employers working in Facility or Building Operations and Maintenance indicated they value the ability to communicate with customers, in writing and in person (96 percent), understanding of building control and automation systems (84 percent) and understanding of HVAC systems functions, operations, and maintenance (80 percent).

Occupational Wages: In the South Central Region, the annual wages (based on survey responses) for building controls systems technicians are:

	Entry Level Median Annual Wage	Experienced Level Median Annual Wage
Building Controls Systems Technicians	\$41,600	\$56,160

Entry level is loosely defined as new hires up to one-year experience on-the-job, while experienced level is more typically defined as those workers with more than three years experience on-the-job.

Occupation: Building Operators or Building Engineers

Building operators or building engineers troubleshoot, install, replace, and repair building energy systems and controls to optimize energy efficiency. The following list describes in more detail some of the tasks that may be required of building operators or building engineers.

- Perform and/or direct the performance of all maintenance of HVAC and energy systems to ensure the highest level of efficiency without disruption to the building.
- Monitor operation of electrical and mechanical equipment supporting the facility and the facility's critical operations.
- Perform routine preventive maintenance on building HVAC and energy systems.
- Knowledge of overall building systems, including equipment monitoring, building automated management systems, as well as having a thorough understanding of HVAC and electrical systems.
- Prepare and maintain maintenance logs and records.

Occupational Outlook: Demand for building operators or building engineers is increasing due to advancing technology in building systems and the need for qualified workers to monitor, repair and maintain these systems to ensure a safe and comfortable building or facility environment. Building operators or building engineers are expected to experience significant growth in the immediate future.

- In the South Central Region, current employment in this occupation is estimated at 430.
- No growth is projected in this occupation in the short term (12 months), nor within the next three years.
- 69 percent of employers surveyed experience difficulty finding qualified applicants for these positions, with 37 percent of employers responding "great" difficulty.

Career Pathways: Building operators or building engineers may advance into this occupation with experience as a facility manager or commercial HVAC technician, with additional education and experience.

• 47 percent of employers surveyed preferred building operators or building engineers with a related Bachelor's degree, while 21 percent indicated preference for a specific

Associate degree or certificate, and 16 percent would consider experience in the industry adequate.

 When asked what skills are most important, South Central Region employers working in Facility or Building Operations and Maintenance indicated they value the ability to communicate with customers, in writing and in person (96 percent), understanding of building control and automation systems (84 percent) and understanding of HVAC systems functions, operations, and maintenance (80 percent).

Occupational Wages: In the South Central Region, the annual wages (based on survey responses) for building operators or building engineers are:

	Entry Level Median Annual Wage	Experienced Level Median Annual Wage
Building Operators or Building Engineers	\$52,000	\$65,200

Entry level is loosely defined as new hires up to one-year experience on-the-job, while experienced level is more typically defined as those workers with more than three years experience on-the-job.

Occupation: Compliance analysts or energy regulation specialists

Compliance analysts or energy regulation specialists evaluate if projects are meeting regulatory requirements and/or incentives and provide recommendations as needed to meet compliance. The following list describes in more detail some of the tasks that may be required of compliance analysts or energy regulation specialists.

- Performs energy efficiency compliance assessments, documents compliance status and makes recommendations on corrective action to achieve compliance.
- Develops plans and procedures necessary to achieve compliance with energy and energy efficiency legislation; federal, state and local building codes; and regulations from CEC, CPUC or other regulatory bodies relevant to energy markets.
- Develops audit plans and audit surveillance checklists.

Occupational Outlook: Demand for compliance analysts or energy regulation specialists will be impacted by the influx of legislation and regulation specific to energy use and energy efficiency. Compliance analysts or energy regulation specialists are expected to experience significant growth in the immediate future.

- In the South Central Region, employment in this occupation is projected to increase 26 percent over the next 12 months (100 new jobs).
- Over the next three years, employment is projected to increase 45 percent or by 170 jobs.
- In addition to increased demand for technicians, 58 percent of employers surveyed experience difficulty finding qualified applicants for these positions, with 10 percent of employers responding "great" difficulty.

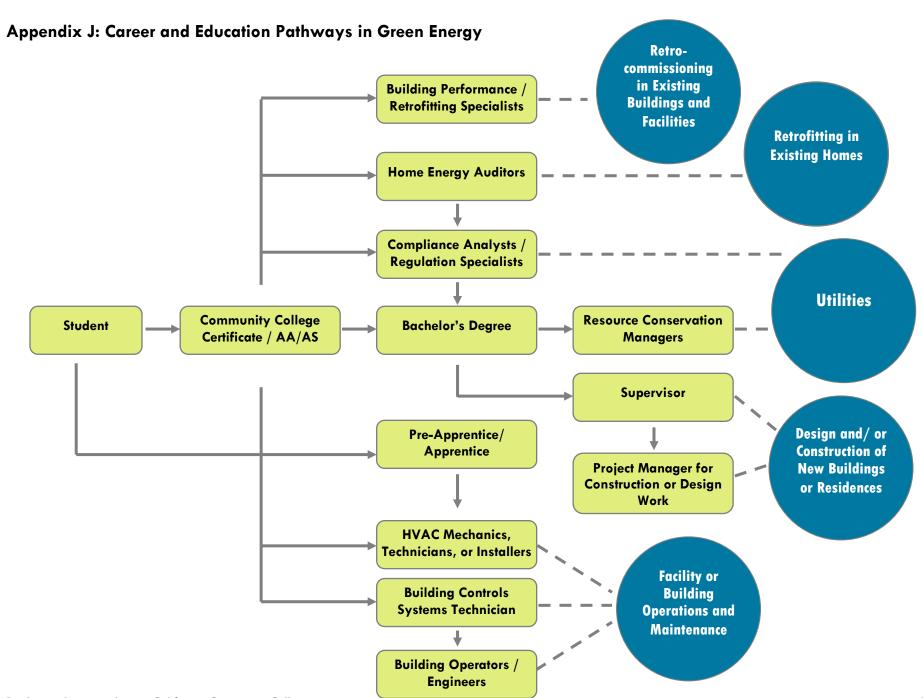
Career Pathways: Compliance analysts or energy regulation specialists may transition into this occupation from a number of positions, including energy efficiency manager, energy procurement manager, energy analyst or energy auditor.

- 48 percent of employers surveyed preferred compliance analysts or energy regulation specialists to have a related Bachelor's degree, 33 percent indicated preference for a specific Associate degree or program certificate, and 10 percent would consider experience in the industry adequate.
- When asked what skills are most important, South Central Region employers working in
 Utilities and Resource Management indicated they value the ability to communicate with
 customers, in writing and in person (96 percent), understanding of local and state energy
 efficiency requirements and incentives for new and existing buildings (63 percent), and
 identify and apply regulatory codes when conducting energy assessments and/or site
 visits (67 percent).

Occupational Wages: In the South Central Region, the annual wages (based on survey responses) for compliance analysts or energy regulation specialists are:

	Entry Level Median Annual Wage	Experienced Level Median Annual Wage
Compliance analysts or Energy regulation specialists	\$45,000	\$74,880

Entry level is loosely defined as new hires up to one-year experience on-the-job, while experienced level is more typically defined as those workers with more than three years experience on-the-job.



Appendix K: Examples of Industry Certifications in the Energy Efficiency Sector

Workers who attain industry certifications will have greater opportunities for career advancement. Community colleges can play a role in preparing students for these industry certifications as part of course and program development.

Energy Auditor/Home Energy Rater

Individuals can attain specialized certifications through the California Association of Building Energy Consultants (CABEC) to demonstrate they understand what is required to achieve compliance with Title 24 Building Energy Efficiency Standards and can proficiently perform calculations.

These two certifications are the Certified Energy Plans Examiner (CEPE) and the Certified Energy Analyst (CEA). A summary of these certifications can be found at: http://www.cabec.org

Building or Facility Operations and Maintenance

The Association of Energy Engineers (AEE) offers a number of certifications that enable individuals to establish a standard of professional competence which is recognized throughout the industry. Certified Energy Manager (CEM), Certified Building Commissioning Professional (CBCP), and Certified Measurement and Verification Professional (CMVP) are just three of the thirteen (13) certifications offered by the AEE. A summary of these certifications can be found at: www.aeecenter.org/certification

The International Facility Management Association (IFMA) has two certifications: Facility Management Professional (FMP) and Certified Facility Manager (CFM). A summary of the certifications offered by the IFMA can be found at: http://www.ifma.org/learning/fm_credentials/index.cfm