

CEC AB 118 WORKSHOP Natural Gas and Propane

Long Beach, Ca. September 18, 2009

William Zobel Trillium USA

wzobel@trilliumusa.com 760-590-3420



Trillium's Company Profile

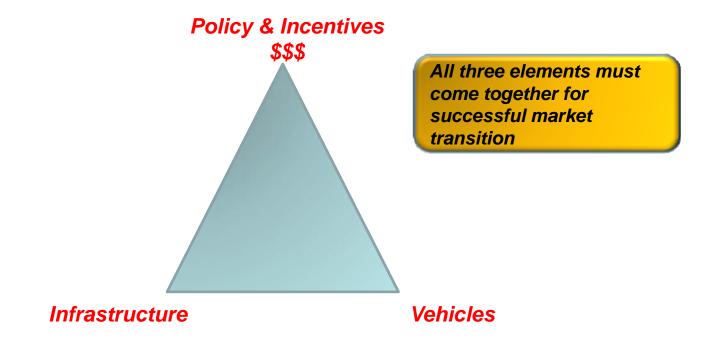
- Design, build, and operate highcapacity CNG stations
- National fueling with operational hubs in Los Angeles, Orange County and New York City
- Dispense 35M gallons of CNG annually, growing at about 10% per year
- Significant California presence and growing





"Boyd's Law for Alternative Fuels"

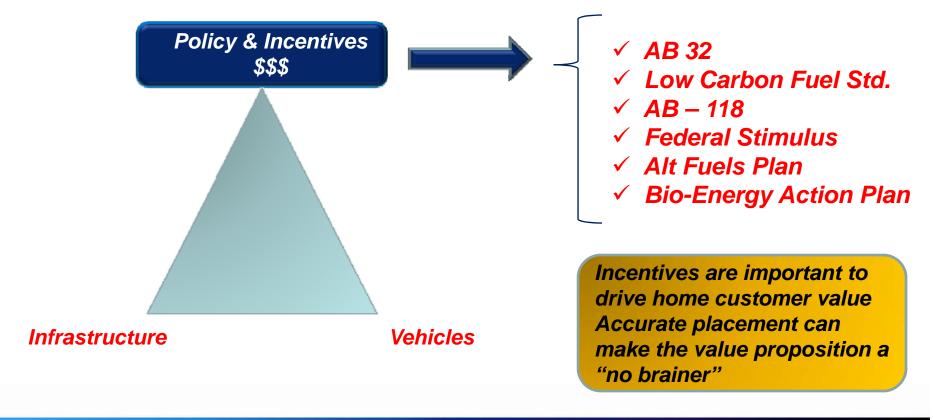
Policy/Incentives + Infrastructure + Vehicles = SUCCESS!!





Policy and Incentives

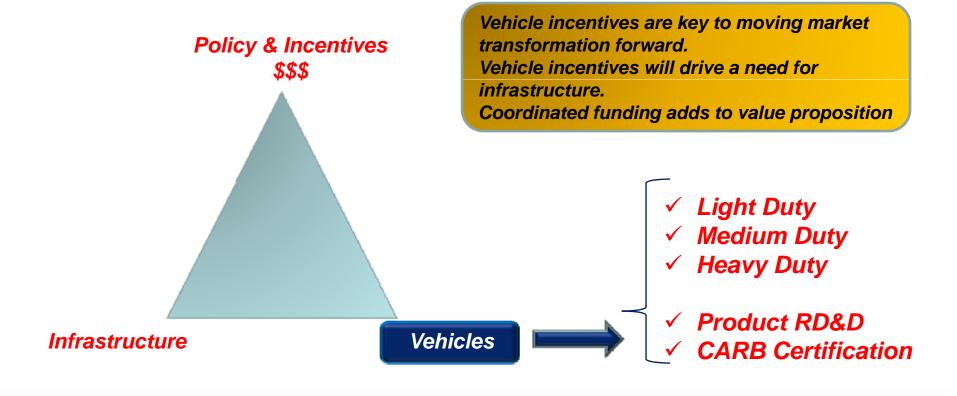
Policy/Incentives + Infrastructure + Vehicles = SUCCESS !!





Vehicles

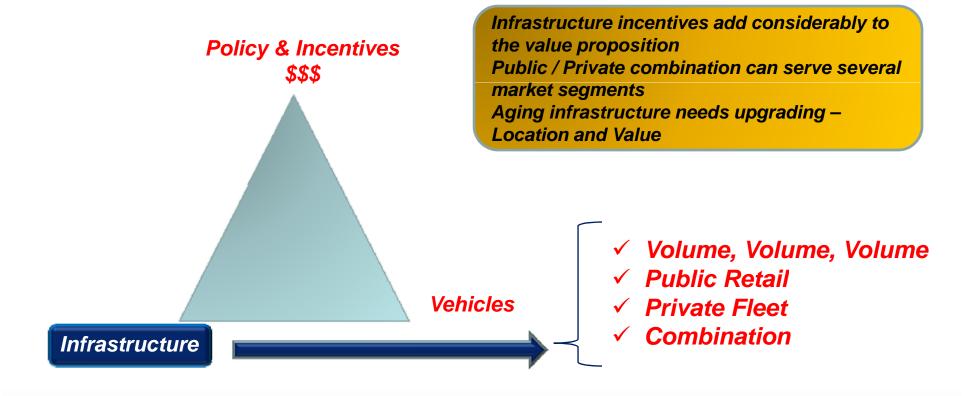
Policy/Incentives + Infrastructure + Vehicles = SUCCESS !!





Infrastructure

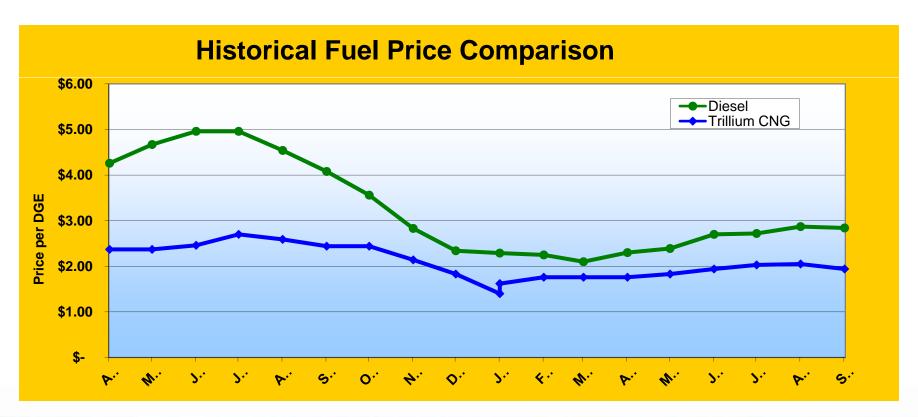
Policy/Incentives + Infrastructure + Vehicles = SUCCESS !!





Retail Price Comparison

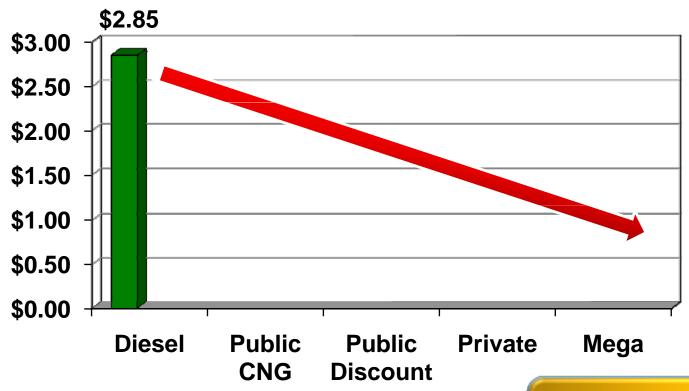






How Volume Affects Pricing









Infrastructure Considerations Customers & Providers Perspective

Private Fleet

- ✓ Up-front Investment
- ✓ Designed for specific application
- ✓ Public Retail Option
- ✓ Own or Lease
- ✓ O&M

Retail

- ✓ Pay Retail Market Rate
- ✓ Discount potential on volume
- ✓ No up-front infrastructure investment

Infrastructure Providers

VS.

- ✓ Natural gas infrastructure providers are in business to build and support refueling for customers – equipment, construction, operations and maintenance
- ✓ Contract versus build on spec different providers have different business philosophies
- ✓ Commodity hedging can add value very risky!





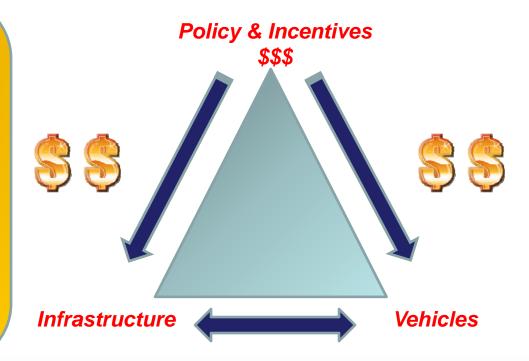
Conclusions

Follow "Boyd's Law for Alternative Fuels"

Policy/Incentives + Infrastructure + Vehicles = SUCCESS !!

Conclusions

- ☐ Effective deployment of incentive capital can leverage market transition
- ☐ Meet Aggressive State
 Goals
- □ Drive Market Transformation





Public Station



