DOCKETED						
Docket Number:	23-IEPR-04					
Project Title:	Accelerating Bulk Grid Connection					
TN #:	251513					
Document Title:	Presentation - TS (Total Solution) Conductor-The Road to Sustainability					
Description:	N/A					
Filer:	Raquel Kravitz					
Organization:	TS Conductor					
Submitter Role:	Public					
Submission Date:	8/7/2023 11:25:26 AM					
Docketed Date:	8/7/2023					





# TS Conductor Corporation Background



(US Manufacturing, Safety and Mainstream Application)

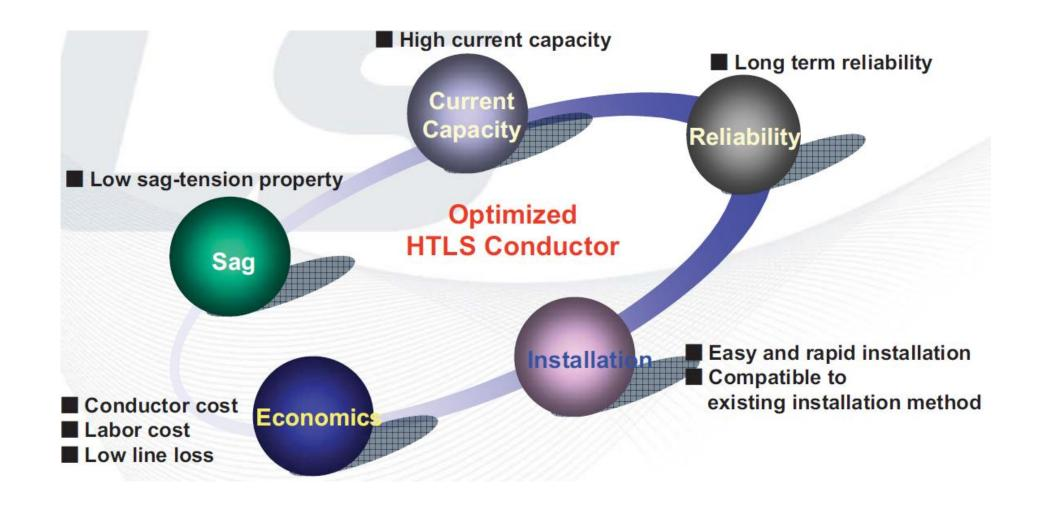
# Wire the Grid of the World with TS, Specifically,

- ✓ Facilitate Net-Zero and Renewable Integration
- ✓ Enable Grid Self-Monitoring & Improve Resiliency
- ✓ Improve Grid Efficiency & Reduce GHG Emission

- TS Conductor Corp a Public Benefit Corporation, with focus on sustainability and GHG reduction/decarbonization
  - Funding from BEV, National Grid and NextEra
  - Conductor Manufacturing (Southern California)
- Featuring the Best Materials for Conductor, and Enabling Design with Protection of the Core (Designed-in Safety, Reliability and Longevity) and Easy to Use (Traditional Work Practice)
  - 3x Ampacity with Existing Structures
  - Lowest Capex (fewer & shorter structures in New Build or rebuild)
  - 50% Better Efficiency
  - Smart Conductor (True Dynamic Line Rating)
    - Line Sag, Line Fault, Line Damage (e.g., Gun shot & Vegetation) and Extreme Weather Impact
    - Accurate, Real-Time, Life Time

#### **Desired Attributes for Conductors**





#### Conductor Evolution: Material Technology



#### (TS - Ultimate Combination of the Best from Materials Science)

#### **ACSR Conductor**

- Deployed ~1908, Still Dominant (90%).
- Limited Capacity, Poor Efficiency
- High Thermal Sag
- Vulnerable to Corrosion

#### **Composite Core Conductor**

- 1st Gen: CFCC/ACCR (~2000)
  - Successfully Increased Capacity
  - Exposed Core to Environment
- 1st Gen CFCC Limitations:
- Core Sensitive to Bending (fracture)
- Incompatible With Conventional Work Methods for Connectors, etc.
- Excessive Sag in Ice Loading
- 2nd Gen (TS) Aluminium Encapsulation of Carbon Core Eliminates Limitations

Options for Aluminum (CONDUCTIVITY)					Options for Core (STRENGTH)				1)			
Name	IACS %	Strength MPa	Therma Cont.	l Limit, < 10 hrs	Description		Conductor Types	Description	MoE GPa	Strength MPa	CTE 10 <sup>-6</sup> /°C	Density g/cc
1350-H19	61.2	162-172	90	120	Hard Drawn		ACSR	HS Steel	200	1379-1448	11.5	7.778
5005-H19	53.3	248	90	120	MS Alloy		ACSS	EHS Steel	200	1517	11.5	7.778
6201b-T81	52.5	317-331	90	120	HS Alloy			EXHS Steel	200	1965	11.5	7.778
TAL	60	165-186	150	180	Thermal Resistant			Mischmetal or Al Clad (HS Steel)	200	1379-1448	11.5	7.778
KTAL	55	186-252	150	180	HS Thermal Resistant			Invar Alloy	162	1034-1069	1.5-3	6.588
ZTAL & UTAL	57-60	165-186	200	240	Ultra Thermal Resistant		ACCR	Al2O3 in Al Matrix	210	1380	6.3	3.337
XTAL	58	165-186	230	310	Extra Thermal Resistant		CFCC	Glass/Carbon Hybrid	112	2100	1.61	1.88
1350-0	Most Conductive	55-96	250 Highest Temp	310	Fully Annealed		TS	Carbon Composite	165	3500 Highest Strength	0.06 Lowest Sag	1.6 Lightest Weight

ACSR (Yellow - Hard Drawn Aluminium & HS Steel, was the best material in the 1900s)

TS (Green – Best Possible Material in 21st Century for the Ultimate Combination) - Ideal for Renewables Integration

# Breakthrough Design: For Safety, Reliability and Longevity



#### Safety, Reliability and Longevity Designed-in; Compatibility with Tradition

#### **Durable Design Technology**


- **Shielding**: Gap-free design protects core 100% from environmental degradation and galvanic corrosion for life
- Toughening: High tolerance against mishandling, breakage and fracture
- **Cushioning**: Fully compatible with traditional work methods
- Flexibility: Tight radius and field handling tolerance

# Carbon Composite Core Patented Pre–Tensioned Core In Aluminum Encapsulation

#### **Increased Performance Over ACSR**

- Highest aluminium content. Highest ampacity
- Low Sag (heat or ice). Significantly better than ACSS
- Light weight & high strength facilitates longer span or shorter towers, saving on tower and foundation costs
- Higher ampacity than same size ACSR with much lower loss

TS Patented Gap-Free Design Provides the Optimal Balance of Safety/Reliability, Conductivity, Low Sag, and Easy to Work With



Trapezoidal Stranding Maximizes Aluminum Content

## Toughened TS Core with Built-in Safety & Reliability



(Significant Bending Robustness after TS Encapsulation Applied)



Bare Core Sharp Edge Bend Comparison

- TS Conductor's
   Encapsulated
   Core Is Stronger
   and More
   Robust Against
   Mishandling.
- TS Pre-tension solved the Brittle nature of CFCC Core (poor compression)
- Encapsulation
   Protects against
   Sharp Edge



Bare Core Small Radius Bend Comparison

## Reconductoring With Existing Structures & ROW



(Saving 40% Capex, Shorten Schedule by 12 months; Energized 3/19/21)

#### TS Tern for ACSR Drake Conductor (11 mile MDU 230 kV Circuit, 1.5" Ice)

- · Best Project Cost No Structural Retrofitting
- ACSS 90% Tower Retrofit/Replacement
- TS Solution Saving 40% Project CAPEX
- TS Solution Saving 1 Yr from Project Schedule
- Higher Ampacity Meet & Exceed Capacity Target
- · Greater Resiliency & Reliability
- TS only 35% Loaded (vs ACSS 62% loaded) in 1.5" ice
- Better Clearance (Most Conditions)
- 10' less sag, less prone to Galloping
- Lower EMF & Corona at Ground Level

#### **TS Removes Congestion (per MDU)**

- Faster and Cheaper than any Alternative
- Within Existing Right of Way
- With Existing Structures

		Line Length (miles): 11;	Voltage (kV): 230			
MDU ACSR Drake Reconductoring	ACSR	ACSS	TS Economy	TS		
(NESC 250D - with 1.5" Ice)	1900's Tech	1970's Tech (Saggy)KE	4 Current Tech	Lowest Cost 15 Tern		
Diameter (in.):	1.11	1.11	1.00	1.06		
Aluminum Area (kcmil):	795	795	816.6	933.8		
DC Resistance at 20°C (ohms/kft):	0.0214	0.0208	0.0205	0.0179		
Ampacity (A) at Maximum Temp (°C):	934 (90 C)	1580 (200 C)	1544 (200 C)	1677 (200 C)		
Max Transmission Capacity (MVA):	372	629	615	668		
Wind / Ice or Cold Temperature Sag/Tension	Temperature (°C): -10; Windspeed (mph): 0; Radial Ice Thickness (in.): 1.5; Ruling Span (ft): 800/800/800					
Maximum Thermal Sag (ft):	20.5 (90 C)	25.54 (200 C)	9.94 (200 C)	10.8 (200 C)		
Maximum Ice or Wind Vertical Sag (ft):	25.84	29.86	25.81	25.81		
Total Tower Tension (lbf):	18470	15995	17072	17761		
% RTS:	59%	62%	35%	35%		
Line Losses (11 miles, 934 Peak Amps)	es, 934 Peak Amps)  Load Factor: 0.7; Cost of Energy Generation (USD\$/MWh): 131.9					
Line Loss Savings of Conductor (USD\$/ft/Year):		\$0.36	\$0.45	\$2.43		
Reduces 30 year line loss by (USD\$):		\$1,857,679	\$2,340,953	\$12,721,499		
Reduces 30 year CO₂ generation by (MT):		13,991	17,630	95,809		

## Toughened TS Core w/ Enhanced Bending Ability

CONDUCTOR
Electricity delivered better.

(Proven Robustness in Field Bending, Suitable with Smaller Reel)



Before Encapsulation: 1.4m Reel



After Encapsulation: 0.83m Reel



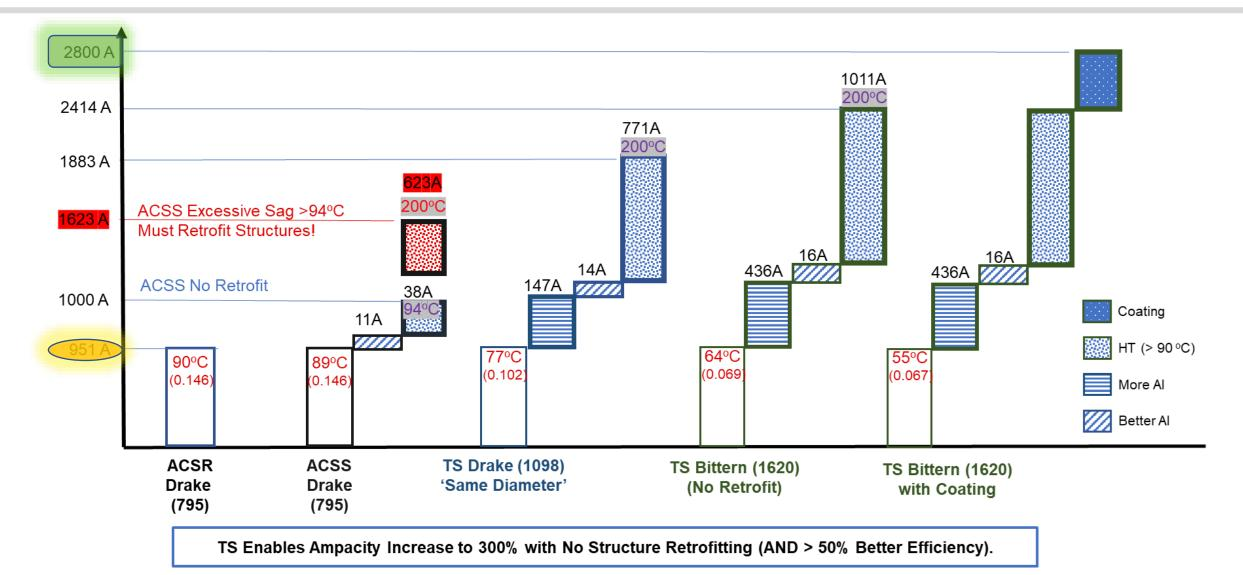
Bill Parsons (MDU Crew) Commentary on Toughness & Bendability of TS Conductor

(Hands-on Experience In the Field)



# 300% Capacity Enabled, with Existing Structures & ROW (While Also Improving Grid Efficiency by 50%)





400' Span, NESC Heavy; 35 C, 2 ft/s wind, 90, 0 elevation, NS, 33 Latitude, June 10 (12 pm), Clear, 0.5/0.5 for Ampacity unless noted; 69 kV Subtransmission

#### Reconductoring or New Build With TS Options

(Lower Capex, More Ampacity, Lower Line Loss)



#### TS for ACSR Dove Conductor (North East Power 69 kV Circuit, NESC Heavy)

- Best Project Cost No Structural Retrofitting in Reconductoring
- TS Condor 230% Capacity of ACSR Dove
- Most Economical and Fastest Way for Capacity Upgrade
- Efficient (\$2/ft Saving Annually)
- Best Project Cost New Build or Rebuild
  - TS Pelican, Saving ~1 Structure per Mile
- Better Clearance (Most Conditions)
   10' less sag, less prone to Galloping
   Lower EMF & Corona at Ground Level

	Line Length (miles): 10.5; Voltage (kV): 69					
TS Option for ACSR Dove	ACSR	TS Efficient	TS	TS Economical		
(NESC Heavy)	282 - DOVE	532 - TS Condor M3 7	369 - TS Dove M3 7.5	281 - TS Pelican M37		
Diameter (in.):	0.93	1.09	0.93	0.81		
Aluminum Area (kcmil):	556.5	1050.2	728.9	555.4		
Rated Strength (lbf):	22600	30810	32310	27640		
Weight (lb/kft):	766	1029	733	564		
DC Resistance at 20°C (ohms/kft):	0.0305	0.016	0.023	0.0301		
Ampacity (A) at Temperature (°C):	Total Peak Operating Amps: 826; Load Factor: 0.5					
Ampacity (A) at Maximum Temp (°C):	826 (90 C)	1879 (200 C)	1490 (200 C)	1250 (200 C)		
Wind / Ice or Cold Temperature Sag/Tension	Temperature (°C): -20; Windspeed (mph): 40; Radial Ice Thickness (in.): 0.5; Ruling Span (ft) 800/800/873/925					
Maximum Thermal Sag (ft):	21.25 (90 C)	21.11 (200 C)	16.55 (200 C)	12.75 (200 C)		
Total Sag (ft):	18.08	21.25 21.24		21.18		
Total Tower Tension (lbf):	9182	9180	9168	9136		
% RTS:	41%	30%	28%	33%		
Line Losses (10.5 miles 826 Peak Amns)	ns) Load Factor: 0.5: Cost of Energy Generation (USD\$/MWh): 60					

#### **TS Multiple Options**

- TS Condor (Highest Ampacity, Best Efficiency)
- TS Pelican (Best CAPEX in New Build or Rebuild)
- TS Dove (Balance in Capacity/Efficiency/CAPEX)

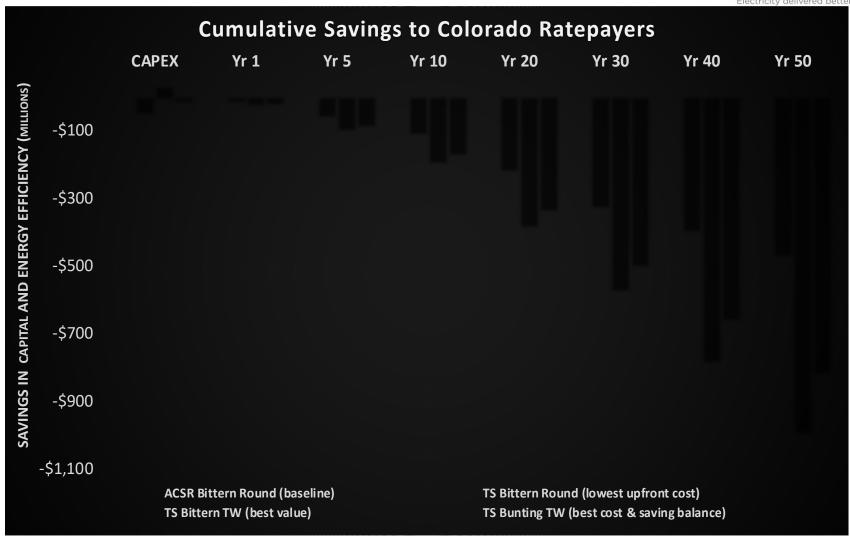
Load Factor: 0.5; Cost of Energy Generation (USD\$/MWh): 60					
11232	5422	8098	11261		
	\$2.10	\$1.13	-\$0.01		
	\$10,458,667.17	\$5,640,443.24	-\$51,588.74		
:	173,157	93,385	-854		
	†	\$ 11232 5422 \$2.10 \$10,458,667.17	\$ 11232 5422 8098 \$ \$2.10 \$1.13 \$ \$10,458,667.17 \$5,640,443.24		

## No Green Premium (Go Green...Get Green!)



# TS Options vs. ACSR Bittern (345 kV, Twin Bundle, Double Circuit, 560 Miles, 60% Load)

- Everyone Wins
  - Rate Payers Save even More from Efficiency Enabled by TS
- 'Future Proof' Capacity for Optimal Renewable Integration
  - > 5000 MW (vs ACSR ~3000 MW)
  - Lowest \$/MW/Mile
- Greater Reliability & Resilience
- Better Clearance (5'-7', w/o Ice)
- Fewer Or Shorter Towers with TS Options
  - Less Land Encroachment or Land Destruction/Disruption

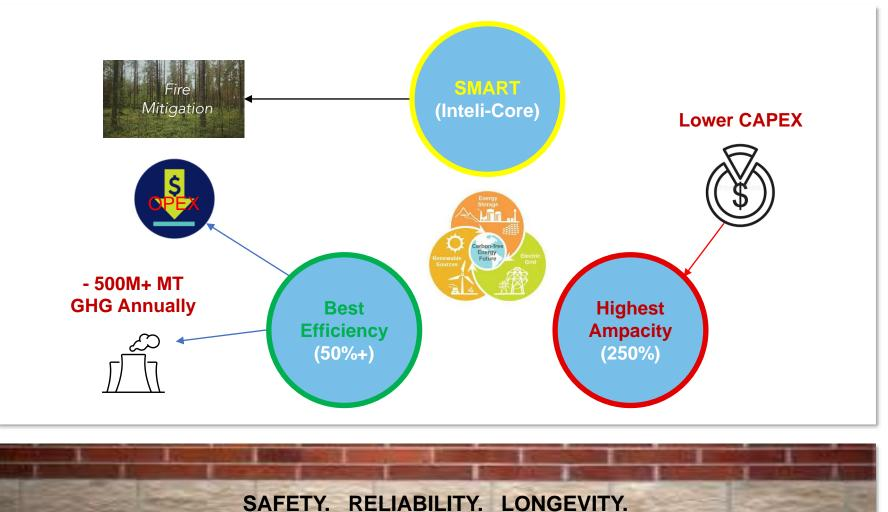


Up to \$1 Billion Savings from Line Loss Reduction in 50 yrs (@\$30/MWhr) with TS Bittern TW

## More to Come (Smart Functionality)







# **Electricity Delivered Better**



#### Better is...

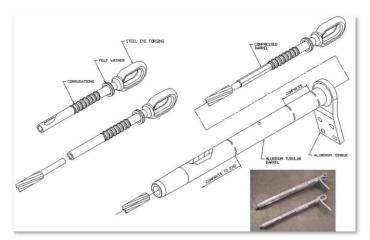
- > More: Triple the Line Capacity (without structural retrofit & minimal outage time)
- > Easier: Familiar Tools and Techniques for Linemen (installation & maintenance)
- ➤ **Resilient:** Durable & Corrosion-proof design; Strong & Higher Margin of Safety; Excellent Self Damping (annealed TW aluminum for aeolian vibration); Engineered for Managing Galloping (less slack, stiffer in torsion & bending, compact design)
- ➤ Less: 50% Reduction in Line Losses for Least Life Cycle Cost
- ➤ **Green:** Maximal integration of renewable, Minimal Compensatory Generation for GHG Reduction
- ➤ Affordable: Fewer/Shorter Structures for lowest CAPEX (least cost per MW)
- > Smart: Digitalized Wires for Precise Sag, Fault Location, Temperature and Tension (hot & cold spots, wildfires, and ice and wind events) Real-time
- > **De-risked:** No-regret Deployment through ESCO Financing (avoid upfront capital)

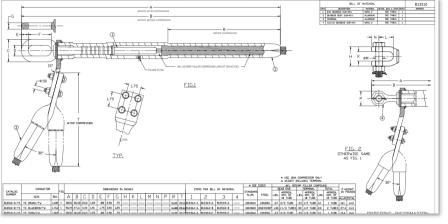


# Compatibility with Standard Compression Tools/Methods




(no new tools, no new equipment, no new training)











Installation Instructions

for AFL Compression Dead End Installed

Installation Instructions

on TS HTLS Conductor



#### Dr. Jason Huang



TS Conductor is co-founded and led by Jason Huang. Dr. Huang has been working in advanced conductors in the past 10 years, and over 20 years prior experience in composite material technologies (A350, A380, 787, 737, F35, V22, F18). He is a member of the CIGRE B2 Technical Advisory Group 6 (Conductor & Fitting) since 2010, and is regarded as one of the utility industry's leading experts in composite core wire and cable technology

#### Professional Experience

- Founder and CEO of TS Conductor Technologies (2018 Present)
- CEO and CTO of CTC Global (2010 2017)
- VP of Engineering Technology at BAE Systems Composite Structures
- Senior Director, Product Development, Cytec Engineered Materials
- Senior Manager, Goodrich Corporation

#### Education

- PhD in Materials Science and Engineering from The Ohio State University,
   MBA from Fisher College of Business
- MS in Materials Science from University of California



#### TS Differentiators and TS Contact Information



# TS Differentiators (via the Enabling Encapsulation Design)

- ✓ Safety, Reliability, Longevity, All Designed In the Conductor
- Compatibility with Industry Standard Work Methods
- ✓ Best Materials Science Offers
- ✓ Most Aluminum Content for Highest Ampacity and Best Efficiency

#### **Jason Huang**

CEO

818 430 5831(c); 714 842 3392 (o)

Jason@tsconductor.com; www.tsconductor.com

#### **Kyle Wagner**

Director, Sales & Marketing

(414) 460 9295 (c)

Kyle.wagner@tsconductor.com

Agents in the US

Moehn Electrical Sales Company, <u>www.moehansales.com</u>

Preferred Sales Agency, <u>www.preferredsales.com</u>

Stephens, McCarthy Lancaster LLC, www.stephens-mccarthy-lancaster.com

# **Best Ampacity (Drake Size Conductor Options)**



