DOCKETED				
Docket Number:	21-ESR-01			
Project Title:	Energy System Reliability			
TN #:	250188			
Document Title:	State Water Project - SWP			
Description:	4 - DWR - Presentation			
Filer:	Xieng Saephan			
Organization:	California Department of Water Resources			
Submitter Role:	Public Agency			
Submission Date:	5/16/2023 5:02:30 PM			
Docketed Date:	5/17/2023			





# THE CALIFORNIA DEPARTMENT OF WATER RESOURCES STATE WATER PROJECT (SWP)



### Agenda

- Brief overview of CDWR
- SWP 2023 System Outlook
- SWP Operations Grid
   Emergency Objective





### **DWR MISSION**

"To manage the water resources of California in cooperation with other agencies, to benefit the State's people, and to protect, restore, and enhance the natural and human environments."




### **SWP Delivers Water**

#### **State Water Contractors**

- Deliver to 29 water contractors (all are local public agencies)
- Irrigation to **750,000 acres** of crops
- SWP water is delivered to approximately 27 million people throughout Northern, Central, and Southern California

#### SWP Water Deliveries

- Total water supply contracts of 4.2 Million AF
- Average SWC water delivery has been about
   2.5 Million AF with an approximate distribution
   75/25 split between urban use and agricultural use



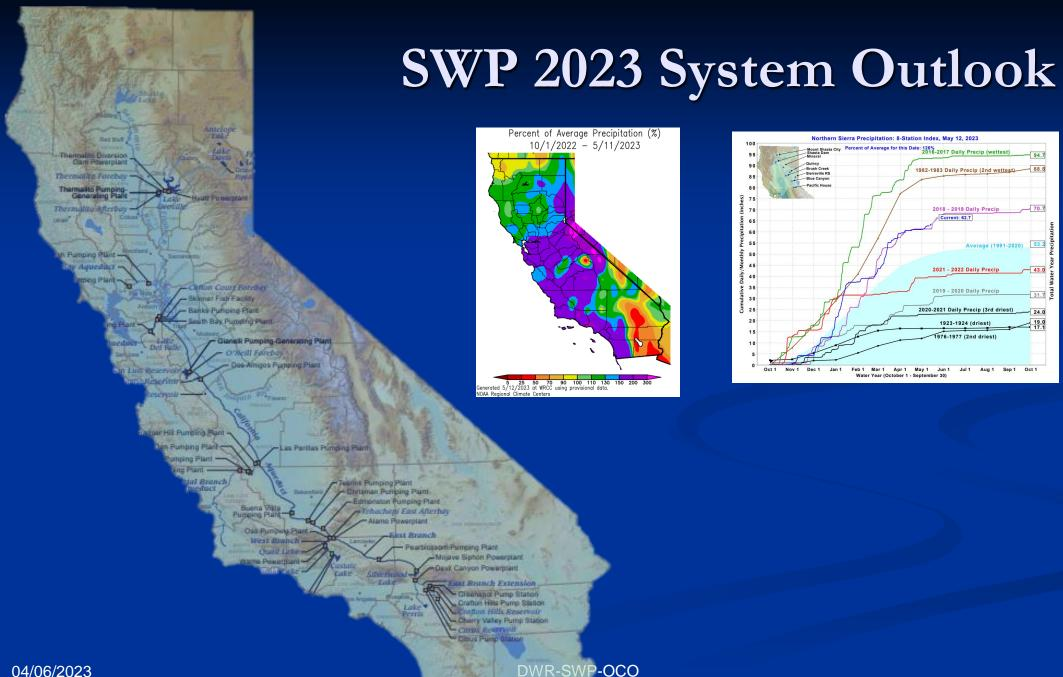


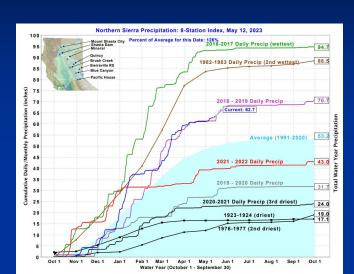
### SWP PUMPING AND GENERATING

- SWP is the single largest power consumer in California.
  - Installed pumping capacity is approximately 2,600MW (highest peak load to date is approx. 2,200MW).
  - About 7,000 GWHr pump load to move water through out California each year
  - 40 to 60% of that power comes from SWP resources

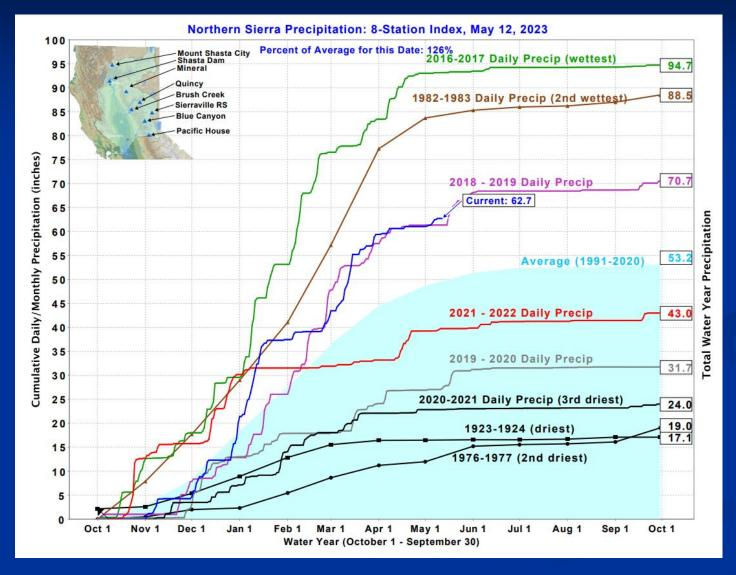


- SWP is the fifth largest electrical utility in California.
  - Installed generation capacity about 1,700MW
  - Similar in size to SMUD (load), about 10% in size compared to PG&E, about 4% of CAISO load
  - Third largest generator of clean hydro power about 14% of California's hydropower



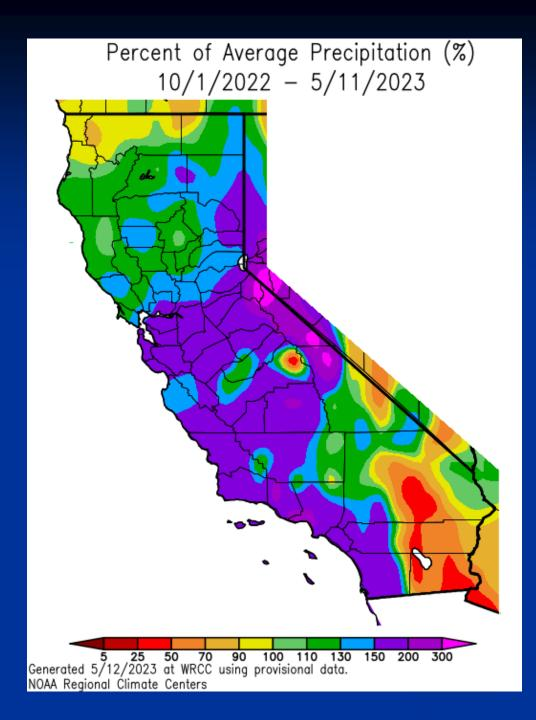


## California 2023 Hydrology



 2023 precipitation in Northern California

- Oct-Dec: Average
- Jan-April: AboveAverage



## California 2023 Water Year

- Oct 2022 May 2023
- 70% for most of CA
- +200% for central and coastal

DWR-SWP-OCO 8

### SWP Operations – 2023 System Outlook

### **SWP System Generation & Pumping Load (MW)**

	2022 Actuals				2023 Forecast					
	Average			Lower Range		<b>Upper Range</b>				
Summer Period	Gen	Pump		Gen	Pump		Gen	Pump		
	332	51		873	738		1374	1015		

### 2023:

- 100% delivery of SWC water
- 4.17 Million AF

### 2022:

- 5% delivery of SWC water
- 0.219 Million AF

# SWP Operations Grid Emergency Objectives


Maintain compliance with all regulatory requirements


Maintain water delivery to State
 Water Contractors (all are local public agencies)

 Insofar as possible consistent with SWP core mission assist California Independent System Operator (CAISO) with grid operations



## Extreme Weather Events



















## SWP









DWR-SWP-OCO 12