DOCKETED	
Docket Number:	08-AFC-03C
Project Title:	Marsh Landing Generating Station Compliance
TN #:	248582
Document Title:	2022 Q4 MLGS Quarterly Operations Report - OCR
Description:	Quarterly Compliance Operations Report
Filer:	David Frandsen
Organization:	NRG
Submitter Role:	Applicant
Submission Date:	1/27/2023 3:40:32 PM
Docketed Date:	1/27/2023



Marsh Landing LLC Marsh Landing Generating Station 3201-C Wilbur Avenue P.O. Box 1687 Antioch, CA 94509

January 27, 2023

Mr. Keith Winstead Compliance Project Manager California Energy Commission 1516 Ninth Street, MS 15 Sacramento, CA 95814-5512

Subject: Quarterly Operations Report - 2022 Q4

Mr. Winstead,

The Marsh Landing Generating Station achieved Commercial Operation status on May 1, 2013.

Per the requirements of Revised Staff Assessment please find enclosed a copy of the Quarterly Operations Report for the Commercial Operations period, October 1st – December 31st, 2022.

This report includes updates to the table of CEC requirements which include the new requirements associated with Black Start Operations.

This information is being submitted to comply with the requirements of the Energy Commission's Final Decision for this project, docket number 08-AFC-3C.

Please let me know if you have any questions. (925-779-6695)

Sincerely,


Davíd Frandsen

David Frandsen MLGS Compliance Manager

Enclosures: 1 Electronic copy on Memory Stick of QOR 2022 Q4

MARSH LANDING GENERATING STATION QUARTERLY OPERATION REPORT

Report Period: Q3 July 1 – September 30, 2022



For Submittal to California Energy Commission Sacramento, California 08 – AFC – 3C


Quarterly Operation Report

Table of Contents

- 1.0 Fleet Performance Report
- 2.0 Event Data Report
- 3.0 Generation Report
- 4.0 Air Quality Documents Submitted with this Report
- 5.0 Compliance Matrix

MARSH LANDING GENERATING STATION QUARTERLY OPERATION REPORT

Section 1.0 Fleet Performance Report



For Submittal to California Energy Commission Sacramento, California 08 – AFC – 3C

(NERC, Inc. OMC)

	Net Max Capacity	Net Dependable Capacity	Equivalent Availability Factor	Equivalent UnPlanned Outage Factor	Equivalent Forced Outage Rate	Net Capacity Factor	Net Actual Generation	Successful Starts	Start Reliability	Service Hours	Total Net Heat Rate
MLGS1 Oct 2022	194.60	194.60	100.00	0.00	0.00	0.00	-142.07	1.00	100.00	1.18	0.00
MLGS1 Nov 2022	200.60	200.60	100.00	0.00	0.00	3.46	5002.36	1.00	100.00	33.13	11321.67
MLGS1 Dec 2022	201.60	201.60	98.99	1.01	0.00	0.53	802.19	1.00	100.00	5.72	14636.49
Unit Summary	198.93	198.93	99.65	0.35	0.00	1.32	5662.48	3.00	100.00	40.03	12423.47

(NERC, Inc. OMC)

	Net Max Capacity	Net Dependable Capacity	Equivalent Availability Factor	Equivalent UnPlanned Outage Factor	Equivalent Forced Outage Rate	Net Capacity Factor	Net Actual Generation	Successful Starts	Start Reliability	Service Hours	Total Net Heat Rate
MLGS2 Oct 2022	193.80	193.80	100.00	0.00	0.00	0.00	-47.53	1.00	100.00	1.43	0.00
MLGS2 Nov 2022	199.70	199.70	100.00	0.00	0.00	1.76	2530.95	2.00	100.00	16.55	12243.82
MLGS2 Dec 2022	200.70	200.70	98.99	1.01	0.00	2.12	3164.26	3.00	100.00	17.62	13862.34
Unit Summary	198.07	198.07	99.65	0.35	0.00	1.30	5647.68	6.00	100.00	35.60	13673.09

(NERC, Inc. OMC)

	Net Max Capacity	Net Dependable Capacity	Equivalent Availability Factor	Equivalent UnPlanned Outage Factor	Equivalent Forced Outage Rate	Net Capacity Factor	Net Actual Generation	Successful Starts	Start Reliability	Service Hours	Total Net Heat Rate
MLGS3 Oct 2022	193.40	193.40	97.99	2.01	0.00	0.01	14.22	1.00	100.00	1.20	141799.14
MLGS3 Nov 2022	199.30	199.30	100.00	0.00	0.00	1.55	2227.90	1.00	100.00	17.18	11783.54
MLGS3 Dec 2022	200.30	200.30	99.07	0.93	0.00	0.66	988.30	1.00	100.00	5.74	11972.56
Unit Summary	197.67	197.67	99.02	0.98	0.00	0.74	3230.42	3.00	100.00	24.12	12413.71

(NERC, Inc. OMC)

	Net Max Capacity	Net Dependable Capacity	Equivalent Availability Factor	Equivalent UnPlanned Outage Factor	Equivalent Forced Outage Rate	Net Capacity Factor	Net Actual Generation	Successful Starts	Start Reliability	Service Hours	Total Net Heat Rate
MLGS4 Oct 2022	195.20	195.20	97.99	2.01	0.00	0.03	46.73	1.00	100.00	0.96	33128.38
MLGS4 Nov 2022	201.20	201.20	100.00	0.00	0.00	1.27	1835.92	1.00	100.00	12.25	10605.55
MLGS4 Dec 2022	202.20	202.20	99.04	0.96	0.00	3.57	5374.35	4.00	100.00	27.97	13380.23
Unit Summary	199.53	199.53	99.01	0.99	0.00	1.65	7257.00	6.00	100.00	41.18	12805.38

(NERC, Inc. OMC)

	Net Max Capacity	Net Dependable Capacity	Equivalent Availability Factor	Equivalent UnPlanned Outage Factor	Equivalent Forced Outage Rate	Net Capacity Factor	Net Actual Generation	Successful Starts	Start Reliability	Service Hours	Total Net Heat Rate	
Marsh Landing Rollup	794.20	794.20	99.33	0.67	0.00	1.25	21797.58	18.00	100.00	140.93	12873.02	

(NERC, Inc. OMC)


From: Oct 2022 To: Dec 2022

	Net Max Capacity	Net Dependable Capacity	Equivalent Availability Factor	Equivalent UnPlanned Outage Factor	Equivalent Forced Outage Rate	Net Capacity Factor	Net Actual Generation	Successful Starts	Start Reliability	Service Hours	Total Net Heat Rate
Grand Summary	794.20	794.20	99.33	0.67	0.00	1.25	21797.58	18.00	100.00	140.93	12873.02

NRG Energy, Inc. Confidential

MARSH LANDING GENERATING STATION QUARTERLY OPERATION REPORT

Section 2.0 Event Data Report



For Submittal to California Energy Commission Sacramento, California 08 – AFC – 3C

							İ	Marsh	Landin	g 1				
Event Start	Event End	Event Duration	Eq Hrs	Event Num				Event Cap	Cause Code	Amp Code	Fail Code	Event Description		
09/09/2022 21:04	10/31/2022 21:10	1248.10	0.00	22	1	RS	0	191.9	0			Reserve Shutdown		
10/31/2022 22:21	11/01/2022 12:10	13.82	0.00	23	1	RS	0	194.6	0			Reserve Shutdown		
11/02/2022 21:18	12/03/2022 08:00	731.70	0.00	24	1	RS	0	200.6	0			Reserve Shutdown		


							1	Marsh	Landin	g 2					
Event Start	Event End	Event Duration	Eq Hrs	Event Num		Event Type		Event Cap	Cause Code	Amp Code	Fail Code	Event Description			
09/09/2022 23:06	10/31/2022 21:10	1246.07	0.00	46	1	RS	0	191.1	0			Reserve Shutdown			
10/31/2022 22:36	11/02/2022 11:52	37.27	0.00	47	1	RS	0	193.8	0			Reserve Shutdown			
11/03/2022 00:02	11/28/2022 16:44	617.70	0.00	48	1	RS	0	199.7	0			Reserve Shutdown			
11/28/2022 21:07	12/03/2022 08:00	106.88	0.00	49	1	RS	0	199.7	0			Reserve Shutdown			

							İ	Marsh	Landin	g 3		
Event Start	Event End	Event Duration	Eq Hrs	Event Num	Event Index			Event Cap	Cause Code	Amp Code	Fail Code	Event Description
09/09/2022 21:04	10/15/2022 07:00	849.93	0.00	46	1	RS	0	190.4	0			Reserve Shutdown
10/15/2022 07:00	10/15/2022 21:58	14.97	14.97	49	1	МО	193.4	0	3643	79	F790	OMS #255742 Testing of Black Start Electrical System and Black Start Inverters.
10/15/2022 21:58	10/31/2022 21:10	383.20	0.00	50	1	RS	0	193.4	0			Reserve Shutdown
10/31/2022 22:22	11/03/2022 11:50	61.47	0.00	47	1	RS	0	193.4	0			Reserve Shutdown
11/04/2022 05:01	12/04/2022 08:00	723.98	0.00	48	1	RS	0	199.3	0			Reserve Shutdown

							1	Marsh	Landin	g 4		
Event Start	Event End	Event Duration	Eq Hrs	Event Num	Event Index	Event Type	Event Red	Event Cap	Cause Code	Amp Code		Event Description
09/09/2022 23:06	10/15/2022 07:00	847.90	0.00	42	1	RS	0	191.8	0			Reserve Shutdown
10/15/2022 07:00	10/15/2022 21:58	14.97	14.97	45	1	МО	195.2	0	3643	79	F790	OMS # 255743 Testing of Black Start Electrical System and Black Start Inverters
10/15/2022 21:58	10/31/2022 21:24	383.43	0.00	46	1	RS	0	195.2	0			Reserve Shutdown
10/31/2022 22:22	11/04/2022 11:50	85.47	0.00	43	1	RS	0	195.2	0			Reserve Shutdown
11/05/2022 00:05	12/04/2022 08:00	704.92	0.00	44	1	RS	0	201.2	0			Reserve Shutdown

MARSH LANDING GENERATING STATION QUARTERLY OPERATION REPORT

Section 3.0 Generation Report



For Submittal to California Energy Commission Sacramento, California 08 – AFC – 3C

From: 10/01/2022 To: 12/01/2022

	Date	Period Hours	Gross MWh	Net MWh	SS MWh	SH	RS	FOH	РОН	МОН	EFDH	EPDH	EFDHRS	EMDH	SF	BS	IS	
MLGS1	10/01/2022	24	0	-10	10	0.00	24.00	0.00	0.00	0.00	0.00	0.00	0.00	0.00	0	0	0	
MLGS1	10/02/2022	24	0	-10	10	0.00	24.00	0.00	0.00	0.00	0.00	0.00	0.00	0.00	0	0	0	
MLGS1	10/03/2022	24	0	-10	10	0.00	24.00	0.00	0.00	0.00	0.00	0.00	0.00	0.00	0	0	0	
MLGS1	10/04/2022	24	0	-10	10	0.00	24.00	0.00	0.00	0.00	0.00	0.00	0.00	0.00	0	0	0	
MLGS1	10/05/2022	24	0	-10	10	0.00	24.00	0.00	0.00	0.00	0.00	0.00	0.00	0.00	0	0	0	
MLGS1	10/06/2022	24	0	-10	10	0.00	24.00	0.00	0.00	0.00	0.00	0.00	0.00	0.00	0	0	0	
MLGS1	10/07/2022	24	0	-10	10	0.00	24.00	0.00	0.00	0.00	0.00	0.00	0.00	0.00	0	0	0	
MLGS1	10/08/2022	24	0	-10	10	0.00	24.00	0.00	0.00	0.00	0.00	0.00	0.00	0.00	0	0	0	
MLGS1	10/09/2022	24	0	-10	10	0.00	24.00	0.00	0.00	0.00	0.00	0.00	0.00	0.00	0	0	0	
MLGS1	10/10/2022	24	0	-10	10	0.00	24.00	0.00	0.00	0.00	0.00	0.00	0.00	0.00	0	0	0	
MLGS1	10/11/2022	24	0	-10	10	0.00	24.00	0.00	0.00	0.00	0.00	0.00	0.00	0.00	0	0	0	
MLGS1	10/12/2022	24	0	-10	10	0.00	24.00	0.00	0.00	0.00	0.00	0.00	0.00	0.00	0	0	0	
MLGS1	10/13/2022	24	0	-10	10	0.00	24.00	0.00	0.00	0.00	0.00	0.00	0.00	0.00	0	0	0	
MLGS1	10/14/2022	24	0	-10	10	0.00	24.00	0.00	0.00	0.00	0.00	0.00	0.00	0.00	0	0	0	
MLGS1	10/15/2022	24	0	-11	11	0.00	24.00	0.00	0.00	0.00	0.00	0.00	0.00	0.00	0	0	0	
MLGS1	10/16/2022	24	0	-10	10	0.00	24.00	0.00	0.00	0.00	0.00	0.00	0.00	0.00	0	0	0	
MLGS1	10/17/2022		0	-10	10	0.00	24.00	0.00	0.00	0.00	0.00	0.00	0.00	0.00	0	0	0	
MLGS1	10/18/2022		0	-10	10	0.00	24.00	0.00	0.00	0.00	0.00	0.00	0.00	0.00	0	0	0	
MLGS1	10/19/2022	24	0	-10	10	0.00	24.00	0.00	0.00	0.00	0.00	0.00	0.00	0.00	0	0	0	
MLGS1	10/20/2022	24	0	-10	10	0.00	24.00	0.00	0.00	0.00	0.00	0.00	0.00	0.00	0	0	0	
MLGS1	10/21/2022		0	-10	10	0.00	24.00	0.00	0.00	0.00	0.00	0.00	0.00	0.00	0	0	0	
MLGS1	10/22/2022		0	-11	11	0.00	24.00	0.00	0.00	0.00	0.00	0.00	0.00	0.00	0	0	0	
MLGS1	10/23/2022		0	-10	10	0.00	24.00	0.00	0.00	0.00	0.00	0.00	0.00	0.00	0	0	0	
MLGS1	10/24/2022		0	-10	10	0.00	24.00	0.00	0.00	0.00	0.00	0.00	0.00	0.00	0	0	0	
MLGS1	10/25/2022	24	0	-10	10	0.00	24.00	0.00	0.00	0.00	0.00	0.00	0.00	0.00	0	0	0	
MLGS1	10/26/2022		0	-10	10	0.00	24.00	0.00	0.00	0.00	0.00	0.00	0.00	0.00	0	0	0	
MLGS1	10/27/2022	24	0	-10	10	0.00	24.00	0.00	0.00	0.00	0.00	0.00	0.00	0.00	0	0	0	

From: 10/01/2022 To: 12/01/2022

(NERC, Inc OMC) Date Period Gross Net SS MWh SH RS FOH POH MOH EFDH EPDH EFDHRS EMDH SF BS IS Hours MWh MWh 10/28/2022 24 MLGS1 0 -10 10 0.00 24.00 0.00 0.00 0.00 0.00 0.00 0.00 0.00 0 0 0 MLGS1 10/29/2022 24 0.00 0 -11 0.00 0.00 0.00 0.00 0.00 0.00 0 0 0 11 24.00 0.00 10/30/2022 24 0.00 0.00 MLGS1 0.00 0.00 0 0 -11 11 0.00 24.00 0.00 0.00 0.00 0 0 10/31/2022 24 22.82 MLGS1 0.00 0.00 0.00 0.00 0.00 0 0 0 169 156 13 1.18 0.00 0.00

From: 10/01/2022 To: 12/01/2022

	Date	Period Hours	Gross MWh	Net MWh	SS MWh	SH	RS	FOH	РОН	МОН	EFDH	EPDH	EFDHRS	EMDH	SF	BS	IS	
MLGS1	11/01/2022	2 24	1651	1615	36	11.83	12.17	0.00	0.00	0.00	0.00	0.00	0.00	0.00	0	0	0	
MLGS1	11/02/2022	2 24	3719	3666	53	21.30	2.70	0.00	0.00	0.00	0.00	0.00	0.00	0.00	0	0	0	
MLGS1	11/03/2022	2 24	0	-7	7	0.00	24.00	0.00	0.00	0.00	0.00	0.00	0.00	0.00	0	0	0	
MLGS1	11/04/2022	2 24	0	-5	5	0.00	24.00	0.00	0.00	0.00	0.00	0.00	0.00	0.00	0	0	0	
MLGS1	11/05/2022	2 24	0	-11	11	0.00	24.00	0.00	0.00	0.00	0.00	0.00	0.00	0.00	0	0	0	
MLGS1	11/06/2022	2 25	0	-10	10	0.00	25.00	0.00	0.00	0.00	0.00	0.00	0.00	0.00	0	0	0	
MLGS1	11/07/2022	2 24	0	-10	10	0.00	24.00	0.00	0.00	0.00	0.00	0.00	0.00	0.00	0	0	0	
MLGS1	11/08/2022	2 24	0	-10	10	0.00	24.00	0.00	0.00	0.00	0.00	0.00	0.00	0.00	0	0	0	
MLGS1	11/09/2022	2 24	0	-12	12	0.00	24.00	0.00	0.00	0.00	0.00	0.00	0.00	0.00	0	0	0	
MLGS1	11/10/2022	2 24	0	-10	10	0.00	24.00	0.00	0.00	0.00	0.00	0.00	0.00	0.00	0	0	0	
MLGS1	11/11/2022	2 24	0	-10	10	0.00	24.00	0.00	0.00	0.00	0.00	0.00	0.00	0.00	0	0	0	
MLGS1	11/12/2022	2 24	0	-10	10	0.00	24.00	0.00	0.00	0.00	0.00	0.00	0.00	0.00	0	0	0	
MLGS1	11/13/2022	2 24	0	-10	10	0.00	24.00	0.00	0.00	0.00	0.00	0.00	0.00	0.00	0	0	0	
MLGS1	11/14/2022	2 24	0	-10	10	0.00	24.00	0.00	0.00	0.00	0.00	0.00	0.00	0.00	0	0	0	
MLGS1	11/15/2022	2 24	0	-10	10	0.00	24.00	0.00	0.00	0.00	0.00	0.00	0.00	0.00	0	0	0	
MLGS1	11/16/2022	2 24	0	-10	10	0.00	24.00	0.00	0.00	0.00	0.00	0.00	0.00	0.00	0	0	0	
MLGS1	11/17/2022	2 24	0	-10	10	0.00	24.00	0.00	0.00	0.00	0.00	0.00	0.00	0.00	0	0	0	
MLGS1	11/18/2022		0	-10	10	0.00	24.00	0.00	0.00	0.00	0.00	0.00	0.00	0.00	0	0	0	
MLGS1	11/19/2022	2 24	0	-10	10	0.00	24.00	0.00	0.00	0.00	0.00	0.00	0.00	0.00	0	0	0	
MLGS1	11/20/2022	2 24	0	-10	10	0.00	24.00	0.00	0.00	0.00	0.00	0.00	0.00	0.00	0	0	0	
MLGS1	11/21/2022	2 24	0	-10	10	0.00	24.00	0.00	0.00	0.00	0.00	0.00	0.00	0.00	0	0	0	
MLGS1	11/22/2022	2 24	0	-10	10	0.00	24.00	0.00	0.00	0.00	0.00	0.00	0.00	0.00	0	0	0	
MLGS1	11/23/2022	2 24	0	-10	10	0.00	24.00	0.00	0.00	0.00	0.00	0.00	0.00	0.00	0	0	0	
MLGS1	11/24/2022	2 24	0	-10	10	0.00	24.00	0.00	0.00	0.00	0.00	0.00	0.00	0.00	0	0	0	
MLGS1	11/25/2022	2 24	0	-10	10	0.00	24.00	0.00	0.00	0.00	0.00	0.00	0.00	0.00	0	0	0	
MLGS1	11/26/2022	2 24	0	-10	10	0.00	24.00	0.00	0.00	0.00	0.00	0.00	0.00	0.00	0	0	0	
MLGS1	11/27/2022	2 24	0	-10	10	0.00	24.00	0.00	0.00	0.00	0.00	0.00	0.00	0.00	0	0	0	

From: 10/01/2022 To: 12/01/2022

(NERC, Inc OMC) Date Period Gross Net SS MWh SH RS FOH POH MOH EFDH EPDH EFDHRS EMDH SF BS IS Hours MWh MWh 11/28/2022 24 9 MLGS1 0 -9 0.00 24.00 0.00 0.00 0.00 0.00 0.00 0.00 0.00 0 0 0 MLGS1 11/29/2022 24 -11 0.00 0.00 0 0 0 0 11 0.00 0.00 0.00 0.00 0.00 24.00 0.00MLGS1 11/30/2022 24 -11 0.00 0.00 0.00 0 0 0.00 0.00 0 0 11 24.00 0.00 0.00 0.00

From: 10/01/2022 To: 12/01/2022

(NERC, Inc OMC) Date Period Gross Net SS MWh SH RS FOH POH MOH EFDH EPDH EFDHRS EMDH SF BS IS Hours MWh MWh 12/01/2022 24 MLGS1 0 -10 10 0.00 24.00 0.00 0.00 0.00 0.00 0.00 0.00 0.00 0 0 0 MLGS1 Summary 1489 5539 4850 689 34.32 1454.68 0.00 0.00 0.00 0.00 0.00 0.00 0.00 0 0 0

From: 10/01/2022 To: 12/01/2022

	Date	Period Hours	Gross MWh	Net MWh	SS MWh	SH	RS	FOH	РОН	МОН	EFDH	EPDH	EFDHRS	EMDH	SF	BS	IS	
MLGS2	10/01/2022	24	0	-8	8	0.00	24.00	0.00	0.00	0.00	0.00	0.00	0.00	0.00	0	0	0	
MLGS2	10/02/2022	24	0	-7	7	0.00	24.00	0.00	0.00	0.00	0.00	0.00	0.00	0.00	0	0	0	
MLGS2	10/03/2022	24	0	-8	8	0.00	24.00	0.00	0.00	0.00	0.00	0.00	0.00	0.00	0	0	0	
MLGS2	10/04/2022	24	0	-8	8	0.00	24.00	0.00	0.00	0.00	0.00	0.00	0.00	0.00	0	0	0	
MLGS2	10/05/2022	24	0	-8	8	0.00	24.00	0.00	0.00	0.00	0.00	0.00	0.00	0.00	0	0	0	
MLGS2	10/06/2022	24	0	-8	8	0.00	24.00	0.00	0.00	0.00	0.00	0.00	0.00	0.00	0	0	0	
MLGS2	10/07/2022	24	0	-8	8	0.00	24.00	0.00	0.00	0.00	0.00	0.00	0.00	0.00	0	0	0	
MLGS2	10/08/2022	24	0	-8	8	0.00	24.00	0.00	0.00	0.00	0.00	0.00	0.00	0.00	0	0	0	
MLGS2	10/09/2022	2 24	0	-7	7	0.00	24.00	0.00	0.00	0.00	0.00	0.00	0.00	0.00	0	0	0	
MLGS2	10/10/2022	24	0	-8	8	0.00	24.00	0.00	0.00	0.00	0.00	0.00	0.00	0.00	0	0	0	
MLGS2	10/11/2022	24	0	-7	7	0.00	24.00	0.00	0.00	0.00	0.00	0.00	0.00	0.00	0	0	0	
MLGS2	10/12/2022	24	0	-7	7	0.00	24.00	0.00	0.00	0.00	0.00	0.00	0.00	0.00	0	0	0	
MLGS2	10/13/2022	24	0	-7	7	0.00	24.00	0.00	0.00	0.00	0.00	0.00	0.00	0.00	0	0	0	
MLGS2	10/14/2022	24	0	-8	8	0.00	24.00	0.00	0.00	0.00	0.00	0.00	0.00	0.00	0	0	0	
MLGS2	10/15/2022	24	0	-9	9	0.00	24.00	0.00	0.00	0.00	0.00	0.00	0.00	0.00	0	0	0	
MLGS2	10/16/2022	24	0	-7	7	0.00	24.00	0.00	0.00	0.00	0.00	0.00	0.00	0.00	0	0	0	
MLGS2	10/17/2022	24	0	-7	7	0.00	24.00	0.00	0.00	0.00	0.00	0.00	0.00	0.00	0	0	0	
MLGS2	10/18/2022	24	0	-7	7	0.00	24.00	0.00	0.00	0.00	0.00	0.00	0.00	0.00	0	0	0	
MLGS2	10/19/2022	24	0	-7	7	0.00	24.00	0.00	0.00	0.00	0.00	0.00	0.00	0.00	0	0	0	
MLGS2	10/20/2022	24	0	-7	7	0.00	24.00	0.00	0.00	0.00	0.00	0.00	0.00	0.00	0	0	0	
MLGS2	10/21/2022	24	0	-7	7	0.00	24.00	0.00	0.00	0.00	0.00	0.00	0.00	0.00	0	0	0	
MLGS2	10/22/2022	24	0	-8	8	0.00	24.00	0.00	0.00	0.00	0.00	0.00	0.00	0.00	0	0	0	
MLGS2	10/23/2022	24	0	-7	7	0.00	24.00	0.00	0.00	0.00	0.00	0.00	0.00	0.00	0	0	0	
MLGS2	10/24/2022	24	0	-7	7	0.00	24.00	0.00	0.00	0.00	0.00	0.00	0.00	0.00	0	0	0	
MLGS2	10/25/2022	24	0	-7	7	0.00	24.00	0.00	0.00	0.00	0.00	0.00	0.00	0.00	0	0	0	
MLGS2	10/26/2022	24	0	-7	7	0.00	24.00	0.00	0.00	0.00	0.00	0.00	0.00	0.00	0	0	0	
MLGS2	10/27/2022	24	0	-7	7	0.00	24.00	0.00	0.00	0.00	0.00	0.00	0.00	0.00	0	0	0	

(NERC, Inc OMC)																		
	Date	Period Hours		Net MWh	SS MWh	SH	RS	FOH	РОН	МОН	EFDH	EPDH	EFDHRS	EMDH	SF	BS	IS	
MLGS2	10/28/2022	2 24	0	-7	7	0.00	24.00	0.00	0.00	0.00	0.00	0.00	0.00	0.00	0	0	0	
MLGS2	10/29/2022	2 24	0	-8	8	0.00	24.00	0.00	0.00	0.00	0.00	0.00	0.00	0.00	0	0	0	
MLGS2	10/30/2022	2 24	0	-8	8	0.00	24.00	0.00	0.00	0.00	0.00	0.00	0.00	0.00	0	0	0	
MLGS2	10/31/2022	2 24	190	179	11	1.43	22.57	0.00	0.00	0.00	0.00	0.00	0.00	0.00	0	0	0	

From: 10/01/2022 To: 12/01/2022

	Date	Period Hours	Gross MWh	Net MWh	SS MWh	SH	RS	FOH	РОН	МОН	EFDH	EPDH	EFDHRS	EMDH	SF	BS	IS	
MLGS2	11/01/2022	2 24	0	-6	6	0.00	24.00	0.00	0.00	0.00	0.00	0.00	0.00	0.00	0	0	0	
MLGS2	11/02/2022	2 24	1924	1900	24	12.13	11.87	0.00	0.00	0.00	0.00	0.00	0.00	0.00	0	0	0	
MLGS2	11/03/2022	2 24	1	-5	6	0.03	23.97	0.00	0.00	0.00	0.00	0.00	0.00	0.00	0	0	0	
MLGS2	11/04/2022	2 24	0	-4	4	0.00	24.00	0.00	0.00	0.00	0.00	0.00	0.00	0.00	0	0	0	
MLGS2	11/05/2022	2 24	0	-8	8	0.00	24.00	0.00	0.00	0.00	0.00	0.00	0.00	0.00	0	0	0	
MLGS2	11/06/2022	2 25	0	-7	7	0.00	25.00	0.00	0.00	0.00	0.00	0.00	0.00	0.00	0	0	0	
MLGS2	11/07/2022	2 24	0	-7	7	0.00	24.00	0.00	0.00	0.00	0.00	0.00	0.00	0.00	0	0	0	
MLGS2	11/08/2022	2 24	0	-7	7	0.00	24.00	0.00	0.00	0.00	0.00	0.00	0.00	0.00	0	0	0	
MLGS2	11/09/2022	2 24	0	-9	9	0.00	24.00	0.00	0.00	0.00	0.00	0.00	0.00	0.00	0	0	0	
MLGS2	11/10/2022	2 24	0	-8	8	0.00	24.00	0.00	0.00	0.00	0.00	0.00	0.00	0.00	0	0	0	
MLGS2	11/11/2022	2 24	0	-8	8	0.00	24.00	0.00	0.00	0.00	0.00	0.00	0.00	0.00	0	0	0	
MLGS2	11/12/2022	2 24	0	-7	7	0.00	24.00	0.00	0.00	0.00	0.00	0.00	0.00	0.00	0	0	0	
MLGS2	11/13/2022	2 24	0	-7	7	0.00	24.00	0.00	0.00	0.00	0.00	0.00	0.00	0.00	0	0	0	
MLGS2	11/14/2022	2 24	0	-7	7	0.00	24.00	0.00	0.00	0.00	0.00	0.00	0.00	0.00	0	0	0	
MLGS2	11/15/2022	2 24	0	-7	7	0.00	24.00	0.00	0.00	0.00	0.00	0.00	0.00	0.00	0	0	0	
MLGS2	11/16/2022	2 24	0	-8	8	0.00	24.00	0.00	0.00	0.00	0.00	0.00	0.00	0.00	0	0	0	
MLGS2	11/17/2022	2 24	0	-8	8	0.00	24.00	0.00	0.00	0.00	0.00	0.00	0.00	0.00	0	0	0	
MLGS2	11/18/2022	2 24	0	-7	7	0.00	24.00	0.00	0.00	0.00	0.00	0.00	0.00	0.00	0	0	0	
MLGS2	11/19/2022	2 24	0	-7	7	0.00	24.00	0.00	0.00	0.00	0.00	0.00	0.00	0.00	0	0	0	
MLGS2	11/20/2022	2 24	0	-7	7	0.00	24.00	0.00	0.00	0.00	0.00	0.00	0.00	0.00	0	0	0	
MLGS2	11/21/2022	2 24	0	-7	7	0.00	24.00	0.00	0.00	0.00	0.00	0.00	0.00	0.00	0	0	0	
MLGS2	11/22/2022	2 24	0	-7	7	0.00	24.00	0.00	0.00	0.00	0.00	0.00	0.00	0.00	0	0	0	
MLGS2	11/23/2022	2 24	0	-8	8	0.00	24.00	0.00	0.00	0.00	0.00	0.00	0.00	0.00	0	0	0	
MLGS2	11/24/2022	2 24	0	-8	8	0.00	24.00	0.00	0.00	0.00	0.00	0.00	0.00	0.00	0	0	0	
MLGS2	11/25/2022		0	-7	7	0.00	24.00	0.00	0.00	0.00	0.00	0.00	0.00	0.00	0	0	0	
MLGS2	11/26/2022	2 24	0	-7	7	0.00	24.00	0.00	0.00	0.00	0.00	0.00	0.00	0.00	0	0	0	
MLGS2	11/27/2022	2 24	0	-7	7	0.00	24.00	0.00	0.00	0.00	0.00	0.00	0.00	0.00	0	0	0	

From: 10/01/2022 To: 12/01/2022

	Date	Period Hours	Gross MWh	Net MWh	SS MWh	SH	RS	FOH	РОН	МОН	EFDH	EPDH	EFDHRS	EMDH	SF	BS	IS	
MLGS2	11/28/2022	2 24	854	835	19	4.38	19.62	0.00	0.00	0.00	0.00	0.00	0.00	0.00	0	0	0	
MLGS2	11/29/2022	2 24	0	-8	8	0.00	24.00	0.00	0.00	0.00	0.00	0.00	0.00	0.00	0	0	0	
MLGS2	11/30/2022	2 24	0	-8	8	0.00	24.00	0.00	0.00	0.00	0.00	0.00	0.00	0.00	0	0	0	

From: 10/01/2022 To: 12/01/2022

(NERC, Inc OMC) Date Period Gross Net SS MWh SH RS FOH POH MOH EFDH EPDH EFDHRS EMDH SF BS IS Hours MWh MWh 12/01/2022 24 -8 MLGS2 0 8 0.00 24.00 0.00 0.00 0.00 0.00 0.00 0.00 0.00 0 0 0 MLGS2 Summary 1489 2969 2476 493 17.98 1471.02 0.00 0.00 0.00 0.00 0.00 0.00 0.00 0 0 0

From: 10/01/2022 To: 12/01/2022

	Date	Period Hours	Gross MWh	Net MWh	SS MWh	SH	RS	FOH	РОН	МОН	EFDH	EPDH	EFDHRS	EMDH	SF	BS	IS	
MLGS3	10/01/2022	2 24	0	-5	5	0.00	24.00	0.00	0.00	0.00	0.00	0.00	0.00	0.00	0	0	0	
MLGS3	10/02/2022	2 24	0	-5	5	0.00	24.00	0.00	0.00	0.00	0.00	0.00	0.00	0.00	0	0	0	
MLGS3	10/03/2022	2 24	0	-5	5	0.00	24.00	0.00	0.00	0.00	0.00	0.00	0.00	0.00	0	0	0	
MLGS3	10/04/2022	2 24	0	-5	5	0.00	24.00	0.00	0.00	0.00	0.00	0.00	0.00	0.00	0	0	0	
MLGS3	10/05/2022	2 24	0	-5	5	0.00	24.00	0.00	0.00	0.00	0.00	0.00	0.00	0.00	0	0	0	
MLGS3	10/06/2022	2 24	0	-5	5	0.00	24.00	0.00	0.00	0.00	0.00	0.00	0.00	0.00	0	0	0	
MLGS3	10/07/2022	2 24	0	-5	5	0.00	24.00	0.00	0.00	0.00	0.00	0.00	0.00	0.00	0	0	0	
MLGS3	10/08/2022	2 24	0	-5	5	0.00	24.00	0.00	0.00	0.00	0.00	0.00	0.00	0.00	0	0	0	
MLGS3	10/09/2022	2 24	0	-5	5	0.00	24.00	0.00	0.00	0.00	0.00	0.00	0.00	0.00	0	0	0	
MLGS3	10/10/2022	2 24	0	-5	5	0.00	24.00	0.00	0.00	0.00	0.00	0.00	0.00	0.00	0	0	0	
MLGS3	10/11/2022	2 24	0	-5	5	0.00	24.00	0.00	0.00	0.00	0.00	0.00	0.00	0.00	0	0	0	
MLGS3	10/12/2022	2 24	0	-5	5	0.00	24.00	0.00	0.00	0.00	0.00	0.00	0.00	0.00	0	0	0	
MLGS3	10/13/2022	2 24	0	-5	5	0.00	24.00	0.00	0.00	0.00	0.00	0.00	0.00	0.00	0	0	0	
MLGS3	10/14/2022	2 24	0	-5	5	0.00	24.00	0.00	0.00	0.00	0.00	0.00	0.00	0.00	0	0	0	
MLGS3	10/15/2022	2 24	0	-6	6	0.00	9.03	0.00	0.00	14.97	0.00	0.00	0.00	0.00	0	0	0	
MLGS3	10/16/2022	2 24	0	-5	5	0.00	24.00	0.00	0.00	0.00	0.00	0.00	0.00	0.00	0	0	0	
MLGS3	10/17/2022	2 24	0	-5	5	0.00	24.00	0.00	0.00	0.00	0.00	0.00	0.00	0.00	0	0	0	
MLGS3	10/18/2022	2 24	0	-5	5	0.00	24.00	0.00	0.00	0.00	0.00	0.00	0.00	0.00	0	0	0	
MLGS3	10/19/2022	2 24	0	-5	5	0.00	24.00	0.00	0.00	0.00	0.00	0.00	0.00	0.00	0	0	0	
MLGS3	10/20/2022	2 24	0	-5	5	0.00	24.00	0.00	0.00	0.00	0.00	0.00	0.00	0.00	0	0	0	
MLGS3	10/21/2022	2 24	0	-5	5	0.00	24.00	0.00	0.00	0.00	0.00	0.00	0.00	0.00	0	0	0	
MLGS3	10/22/2022	2 24	0	-5	5	0.00	24.00	0.00	0.00	0.00	0.00	0.00	0.00	0.00	0	0	0	
MLGS3	10/23/2022	2 24	0	-5	5	0.00	24.00	0.00	0.00	0.00	0.00	0.00	0.00	0.00	0	0	0	
MLG83	10/24/2022	2 24	0	-5	5	0.00	24.00	0.00	0.00	0.00	0.00	0.00	0.00	0.00	0	0	0	
MLG83	10/25/2022	2 24	0	-5	5	0.00	24.00	0.00	0.00	0.00	0.00	0.00	0.00	0.00	0	0	0	
MLGS3	10/26/2022	2 24	0	-5	5	0.00	24.00	0.00	0.00	0.00	0.00	0.00	0.00	0.00	0	0	0	
MLGS3	10/27/2022	2 24	0	-5	5	0.00	24.00	0.00	0.00	0.00	0.00	0.00	0.00	0.00	0	0	0	

(NERC, Inc OMC)																		
	Date	Period Hours	Gross MWh	Net MWh	SS MWh	SH	RS	FOH	РОН	МОН	EFDH	EPDH	EFDHRS	EMDH	SF	BS	IS	
MLGS3	10/28/202	2 24	0	-5	5	0.00	24.00	0.00	0.00	0.00	0.00	0.00	0.00	0.00	0	0	0	
MLGS3	10/29/2022	2 24	0	-5	5	0.00	24.00	0.00	0.00	0.00	0.00	0.00	0.00	0.00	0	0	0	
MLGS3	10/30/202	2 24	0	-5	5	0.00	24.00	0.00	0.00	0.00	0.00	0.00	0.00	0.00	0	0	0	
MLGS3	10/31/202	2 24	167	160	7	1.20	22.80	0.00	0.00	0.00	0.00	0.00	0.00	0.00	0	0	0	

From: 10/01/2022 To: 12/01/2022

	Date	Period Hours	Gross MWh	Net MWh	SS MWh	SH	RS	FOH	РОН	МОН	EFDH	EPDH	EFDHRS	EMDH	SF	BS	IS	
MLGS3	11/01/2022	24	0	-4	4	0.00	24.00	0.00	0.00	0.00	0.00	0.00	0.00	0.00	0	0	0	
MLGS3	11/02/2022	24	0	-2	2	0.00	24.00	0.00	0.00	0.00	0.00	0.00	0.00	0.00	0	0	0	
MLGS3	11/03/2022	24	1647	1615	32	12.17	11.83	0.00	0.00	0.00	0.00	0.00	0.00	0.00	0	0	0	
MLGS3	11/04/2022	24	759	744	15	5.02	18.98	0.00	0.00	0.00	0.00	0.00	0.00	0.00	0	0	0	
MLGS3	11/05/2022	24	0	-5	5	0.00	24.00	0.00	0.00	0.00	0.00	0.00	0.00	0.00	0	0	0	
MLG83	11/06/2022	25	0	-5	5	0.00	25.00	0.00	0.00	0.00	0.00	0.00	0.00	0.00	0	0	0	
MLGS3	11/07/2022	24	0	-5	5	0.00	24.00	0.00	0.00	0.00	0.00	0.00	0.00	0.00	0	0	0	
MLGS3	11/08/2022	24	0	-5	5	0.00	24.00	0.00	0.00	0.00	0.00	0.00	0.00	0.00	0	0	0	
MLGS3	11/09/2022	24	0	-5	5	0.00	24.00	0.00	0.00	0.00	0.00	0.00	0.00	0.00	0	0	0	
MLG83	11/10/2022	24	0	-5	5	0.00	24.00	0.00	0.00	0.00	0.00	0.00	0.00	0.00	0	0	0	
MLGS3	11/11/2022	24	0	-5	5	0.00	24.00	0.00	0.00	0.00	0.00	0.00	0.00	0.00	0	0	0	
MLGS3	11/12/2022	24	0	-5	5	0.00	24.00	0.00	0.00	0.00	0.00	0.00	0.00	0.00	0	0	0	
MLGS3	11/13/2022	24	0	-5	5	0.00	24.00	0.00	0.00	0.00	0.00	0.00	0.00	0.00	0	0	0	
MLGS3	11/14/2022	24	0	-5	5	0.00	24.00	0.00	0.00	0.00	0.00	0.00	0.00	0.00	0	0	0	
MLGS3	11/15/2022	24	0	-5	5	0.00	24.00	0.00	0.00	0.00	0.00	0.00	0.00	0.00	0	0	0	
MLGS3	11/16/2022	24	0	-5	5	0.00	24.00	0.00	0.00	0.00	0.00	0.00	0.00	0.00	0	0	0	
MLGS3	11/17/2022	24	0	-5	5	0.00	24.00	0.00	0.00	0.00	0.00	0.00	0.00	0.00	0	0	0	
MLGS3	11/18/2022	24	0	-5	5	0.00	24.00	0.00	0.00	0.00	0.00	0.00	0.00	0.00	0	0	0	
MLGS3	11/19/2022	24	0	-5	5	0.00	24.00	0.00	0.00	0.00	0.00	0.00	0.00	0.00	0	0	0	
MLGS3	11/20/2022	24	0	-5	5	0.00	24.00	0.00	0.00	0.00	0.00	0.00	0.00	0.00	0	0	0	
MLGS3	11/21/2022	24	0	-5	5	0.00	24.00	0.00	0.00	0.00	0.00	0.00	0.00	0.00	0	0	0	
MLGS3	11/22/2022	24	0	-5	5	0.00	24.00	0.00	0.00	0.00	0.00	0.00	0.00	0.00	0	0	0	
MLGS3	11/23/2022	24	0	-5	5	0.00	24.00	0.00	0.00	0.00	0.00	0.00	0.00	0.00	0	0	0	
MLGS3	11/24/2022	24	0	-5	5	0.00	24.00	0.00	0.00	0.00	0.00	0.00	0.00	0.00	0	0	0	
MLGS3	11/25/2022	24	0	-5	5	0.00	24.00	0.00	0.00	0.00	0.00	0.00	0.00	0.00	0	0	0	
MLGS3	11/26/2022	24	0	-5	5	0.00	24.00	0.00	0.00	0.00	0.00	0.00	0.00	0.00	0	0	0	
MLGS3	11/27/2022	24	0	-5	5	0.00	24.00	0.00	0.00	0.00	0.00	0.00	0.00	0.00	0	0	0	

From: 10/01/2022 To: 12/01/2022

	Date	Period Hours	Gross MWh	Net MWh	SS MWh	SH	RS	FOH	РОН	МОН	EFDH	EPDH	EFDHRS	EMDH	SF	BS	IS	
MLGS3	11/28/2022	2 24	0	-4	4	0.00	24.00	0.00	0.00	0.00	0.00	0.00	0.00	0.00	0	0	0	
MLGS3	11/29/2022	2 24	0	-5	5	0.00	24.00	0.00	0.00	0.00	0.00	0.00	0.00	0.00	0	0	0	
MLG83	11/30/2022	2 24	0	-5	5	0.00	24.00	0.00	0.00	0.00	0.00	0.00	0.00	0.00	0	0	0	

From: 10/01/2022 To: 12/01/2022

(NERC, Inc OMC) Date Period Gross Net SS MWh SH RS FOH POH MOH EFDH EPDH EFDHRS EMDH SF BS IS Hours MWh MWh 12/01/2022 24 MLGS3 0 -5 5 0.00 24.00 0.00 0.00 0.00 0.00 0.00 0.00 0.00 0 0 0 MLGS3 Summary 1489 2573 2237 336 18.38 1455.65 0.00 0.00 14.97 0.00 0.00 0.00 0.00 0 0 0

From: 10/01/2022 To: 12/01/2022

	Date	Period Hours	Gross MWh	Net MWh	SS MWh	SH	RS	FOH	РОН	МОН	EFDH	EPDH	EFDHRS	EMDH	SF	BS	IS	
MLGS4	10/01/2022	24	0	-2	2	0.00	24.00	0.00	0.00	0.00	0.00	0.00	0.00	0.00	0	0	0	
MLGS4	10/02/2022	24	0	-2	2	0.00	24.00	0.00	0.00	0.00	0.00	0.00	0.00	0.00	0	0	0	
MLGS4	10/03/2022	24	0	-2	2	0.00	24.00	0.00	0.00	0.00	0.00	0.00	0.00	0.00	0	0	0	
MLGS4	10/04/2022	24	0	-2	2	0.00	24.00	0.00	0.00	0.00	0.00	0.00	0.00	0.00	0	0	0	
MLGS4	10/05/2022	24	0	-2	2	0.00	24.00	0.00	0.00	0.00	0.00	0.00	0.00	0.00	0	0	0	
MLGS4	10/06/2022	24	0	-2	2	0.00	24.00	0.00	0.00	0.00	0.00	0.00	0.00	0.00	0	0	0	
MLGS4	10/07/2022	24	0	-3	3	0.00	24.00	0.00	0.00	0.00	0.00	0.00	0.00	0.00	0	0	0	
MLGS4	10/08/2022	24	0	-2	2	0.00	24.00	0.00	0.00	0.00	0.00	0.00	0.00	0.00	0	0	0	
MLGS4	10/09/2022	24	0	-2	2	0.00	24.00	0.00	0.00	0.00	0.00	0.00	0.00	0.00	0	0	0	
MLGS4	10/10/2022	24	0	-2	2	0.00	24.00	0.00	0.00	0.00	0.00	0.00	0.00	0.00	0	0	0	
MLGS4	10/11/2022	24	0	-2	2	0.00	24.00	0.00	0.00	0.00	0.00	0.00	0.00	0.00	0	0	0	
MLGS4	10/12/2022	24	0	-2	2	0.00	24.00	0.00	0.00	0.00	0.00	0.00	0.00	0.00	0	0	0	
MLGS4	10/13/2022	24	0	-2	2	0.00	24.00	0.00	0.00	0.00	0.00	0.00	0.00	0.00	0	0	0	
MLGS4	10/14/2022	24	0	-2	2	0.00	24.00	0.00	0.00	0.00	0.00	0.00	0.00	0.00	0	0	0	
MLGS4	10/15/2022	24	0	-3	3	0.00	9.03	0.00	0.00	14.97	0.00	0.00	0.00	0.00	0	0	0	
MLGS4	10/16/2022	24	0	-2	2	0.00	24.00	0.00	0.00	0.00	0.00	0.00	0.00	0.00	0	0	0	
MLGS4	10/17/2022		0	-2	2	0.00	24.00	0.00	0.00	0.00	0.00	0.00	0.00	0.00	0	0	0	
MLGS4	10/18/2022		0	-2	2	0.00	24.00	0.00	0.00	0.00	0.00	0.00	0.00	0.00	0	0	0	
MLGS4	10/19/2022	24	0	-2	2	0.00	24.00	0.00	0.00	0.00	0.00	0.00	0.00	0.00	0	0	0	
MLGS4	10/20/2022	24	0	-2	2	0.00	24.00	0.00	0.00	0.00	0.00	0.00	0.00	0.00	0	0	0	
MLGS4	10/21/2022		0	-2	2	0.00	24.00	0.00	0.00	0.00	0.00	0.00	0.00	0.00	0	0	0	
MLGS4	10/22/2022		0	-3	3	0.00	24.00	0.00	0.00	0.00	0.00	0.00	0.00	0.00	0	0	0	
MLGS4	10/23/2022	24	0	-2	2	0.00	24.00	0.00	0.00	0.00	0.00	0.00	0.00	0.00	0	0	0	
MLGS4	10/24/2022	24	0	-2	2	0.00	24.00	0.00	0.00	0.00	0.00	0.00	0.00	0.00	0	0	0	
MLGS4	10/25/2022	24	0	-2	2	0.00	24.00	0.00	0.00	0.00	0.00	0.00	0.00	0.00	0	0	0	
MLGS4	10/26/2022	24	0	-2	2	0.00	24.00	0.00	0.00	0.00	0.00	0.00	0.00	0.00	0	0	0	
MLGS4	10/27/2022	24	0	-2	2	0.00	24.00	0.00	0.00	0.00	0.00	0.00	0.00	0.00	0	0	0	

(NERC, Inc OMC)																		
	Date	Period Hours	Gross MWh	Net MWh	SS MWh	SH	RS	FOH	РОН	МОН	EFDH	EPDH	EFDHRS	EMDH	SF	BS	IS	
MLGS4	10/28/2022	2 24	0	-2	2	0.00	24.00	0.00	0.00	0.00	0.00	0.00	0.00	0.00	0	0	0	
MLGS4	10/29/2022	2 24	0	-3	3	0.00	24.00	0.00	0.00	0.00	0.00	0.00	0.00	0.00	0	0	0	
MLGS4	10/30/2022	2 24	0	-2	2	0.00	24.00	0.00	0.00	0.00	0.00	0.00	0.00	0.00	0	0	0	
MLGS4	10/31/2022	2 24	123	119	4	0.97	23.03	0.00	0.00	0.00	0.00	0.00	0.00	0.00	0	0	0	

From: 10/01/2022 To: 12/01/2022

	Date	Period Hours	Gross MWh	Net MWh	SS MWh	SH	RS	FOH	РОН	МОН	EFDH	EPDH	EFDHRS	EMDH	SF	BS	IS	
MLGS4	11/01/2022	24	0	-1	1	0.00	24.00	0.00	0.00	0.00	0.00	0.00	0.00	0.00	0	0	0	
MLGS4	11/02/2022	24	0	0	0	0.00	24.00	0.00	0.00	0.00	0.00	0.00	0.00	0.00	0	0	0	
MLGS4	11/03/2022	24	0	-1	1	0.00	24.00	0.00	0.00	0.00	0.00	0.00	0.00	0.00	0	0	0	
MLGS4	11/04/2022	24	1925	1895	30	12.17	11.83	0.00	0.00	0.00	0.00	0.00	0.00	0.00	0	0	0	
MLGS4	11/05/2022	24	8	5	3	0.08	23.92	0.00	0.00	0.00	0.00	0.00	0.00	0.00	0	0	0	
MLGS4	11/06/2022	25	0	-2	2	0.00	25.00	0.00	0.00	0.00	0.00	0.00	0.00	0.00	0	0	0	
MLGS4	11/07/2022	24	0	-2	2	0.00	24.00	0.00	0.00	0.00	0.00	0.00	0.00	0.00	0	0	0	
MLGS4	11/08/2022	24	0	-2	2	0.00	24.00	0.00	0.00	0.00	0.00	0.00	0.00	0.00	0	0	0	
MLGS4	11/09/2022	24	0	-2	2	0.00	24.00	0.00	0.00	0.00	0.00	0.00	0.00	0.00	0	0	0	
MLGS4	11/10/2022	24	0	-2	2	0.00	24.00	0.00	0.00	0.00	0.00	0.00	0.00	0.00	0	0	0	
MLGS4	11/11/2022	24	0	-2	2	0.00	24.00	0.00	0.00	0.00	0.00	0.00	0.00	0.00	0	0	0	
MLGS4	11/12/2022	24	0	-2	2	0.00	24.00	0.00	0.00	0.00	0.00	0.00	0.00	0.00	0	0	0	
MLGS4	11/13/2022	24	0	-2	2	0.00	24.00	0.00	0.00	0.00	0.00	0.00	0.00	0.00	0	0	0	
MLGS4	11/14/2022	24	0	-2	2	0.00	24.00	0.00	0.00	0.00	0.00	0.00	0.00	0.00	0	0	0	
MLGS4	11/15/2022	24	0	-2	2	0.00	24.00	0.00	0.00	0.00	0.00	0.00	0.00	0.00	0	0	0	
MLGS4	11/16/2022	24	0	-2	2	0.00	24.00	0.00	0.00	0.00	0.00	0.00	0.00	0.00	0	0	0	
MLGS4	11/17/2022	24	0	-3	3	0.00	24.00	0.00	0.00	0.00	0.00	0.00	0.00	0.00	0	0	0	
MLGS4	11/18/2022	24	0	-2	2	0.00	24.00	0.00	0.00	0.00	0.00	0.00	0.00	0.00	0	0	0	
MLGS4	11/19/2022	24	0	-2	2	0.00	24.00	0.00	0.00	0.00	0.00	0.00	0.00	0.00	0	0	0	
MLGS4	11/20/2022	24	0	-2	2	0.00	24.00	0.00	0.00	0.00	0.00	0.00	0.00	0.00	0	0	0	
MLGS4	11/21/2022	24	0	-3	3	0.00	24.00	0.00	0.00	0.00	0.00	0.00	0.00	0.00	0	0	0	
MLGS4	11/22/2022	24	0	-3	3	0.00	24.00	0.00	0.00	0.00	0.00	0.00	0.00	0.00	0	0	0	
MLGS4	11/23/2022	24	0	-3	3	0.00	24.00	0.00	0.00	0.00	0.00	0.00	0.00	0.00	0	0	0	
MLGS4	11/24/2022	24	0	-3	3	0.00	24.00	0.00	0.00	0.00	0.00	0.00	0.00	0.00	0	0	0	
MLGS4	11/25/2022		0	-3	3	0.00	24.00	0.00	0.00	0.00	0.00	0.00	0.00	0.00	0	0	0	
MLGS4	11/26/2022	24	0	-3	3	0.00	24.00	0.00	0.00	0.00	0.00	0.00	0.00	0.00	0	0	0	
MLGS4	11/27/2022	24	0	-2	2	0.00	24.00	0.00	0.00	0.00	0.00	0.00	0.00	0.00	0	0	0	

From: 10/01/2022 To: 12/01/2022

	Date	Period Hours	Gross MWh	Net MWh	SS MWh	SH	RS	FOH	РОН	мон	EFDH	EPDH	EFDHRS	EMDH	SF	BS	IS	
MLGS4	11/28/2022	2 24	0	-2	2	0.00	24.00	0.00	0.00	0.00	0.00	0.00	0.00	0.00	0	0	0	
MLGS4	11/29/2022	2 24	0	-2	2	0.00	24.00	0.00	0.00	0.00	0.00	0.00	0.00	0.00	0	0	0	
MLGS4	11/30/2022	2 24	0	-3	3	0.00	24.00	0.00	0.00	0.00	0.00	0.00	0.00	0.00	0	0	0	

Generation Report

From: 10/01/2022 To: 12/01/2022

(NERC, Inc OMC) Date Period Gross Net SS MWh SH RS FOH POH MOH EFDH EPDH EFDHRS EMDH SF BS IS Hours MWh MWh 12/01/2022 24 MLGS4 0 -3 3 0.00 24.00 0.00 0.00 0.00 0.00 0.00 0.00 0.00 0 0 0 MLGS4 Summary 1489 2056 1880 176 13.22 1460.82 0.00 0.00 14.97 0.00 0.00 0.00 0.00 0 0 0


Marsh Landing Generating Station Quarterly Operation Report

4.0 Air Quality Documents Submitted with this Report

The following table lists the Conditions of Certification that require quarterly input, and an indication to what if any information is included in this operation report at the end of this section. This table is updated to account for the 2019 Black Start Amendment and 2021 Source Testing Amendment.

Condition of Certification	Description	Item Included	Subsection
AQ-11	Natural Gas Sulfur Content	Yes	4.1
AQ-12	Hourly Heat Input Rate	Yes	4.2
AQ-13	Daily Heat Input Rate	Yes	4.3
AQ-14	Yearly Heat Input Rate	Yes	4.4
AQ-15	Combined Operating Hours	Yes	4.5
AQ-16	SCR/Oxidation Catalyst O&M	Yes	4.6
AQ-17	Operation Within Emission Limits	Yes	4.7
AQ-18	SU/SD Emission Limits	Yes	4.8
AQ-19	Combustor Tuning Limits	Yes	4.9
AQ-20	Daily Combined Emission Limits including SU/SD	Yes	4.10
AQ-21	Daily Combined Emission Limits including SU/SD/Tuning	Yes	4.11
AQ-22	Yearly Combined Emission Limits including SU/SD/Tuning/Malfunctions	Yes	4.12
AQ-23	Yearly Max Projected Toxic Emission Rates	Yes	4.13
AQ-31	Calculated Sulfuric Acid Mist Emission Rate	Yes	4.14
AQ-33	Yearly Combined Sulfuric Acid Mist Emissions	Yes	4.15
AQ-35	Air District Reports and Notifications	Yes	4.16
AQ-37	Air Permit Violation Reports	Yes	4.17
AQ-40	CEMS Audit Results	Yes	4.18
AQ-44	Black Start Operation Daily Emissions Limits	Yes	4.19
AQ-45	Black Start Readiness Testing Annual Emissions Limits	Yes	4.20
AQ-46	Black Start Operation and Readiness Testing Annual Emissions	Yes	4.21
AQ-47	Black Start Operation and Readiness Testing Offset Credit Accounting	Yes	4.22
AQ-48	Diesel Engine Hours for Reliability-Related Testing	Yes	4.23
AQ-49	Limitations for Operation of Diesel Engine	Yes	4.24

Section 4.1 Natural Gas Sulfur Content




AQ-11 - Natural Gas Sulfur Content

The natural gas fuel supplied to Marsh Landing Generating Station was sampled and analyzed for sulfur content monthly during the report period of October 1 – December 31, 2022. The results of the analysis demonstrate that the sulfur content of the natural gas fuel was less than 1 grain per 100 standard cubic feet. The results from the analysis of the monthly samples are tabulated below for each month during the report period.

Month/Year	Sampling Date	Results (gr/100 scf)
October/2022	10/11/22	0.196
November/2022	11/16/22	<0.120
December/2022	12/5/22	0.214

Laboratory Analysis Reports are available upon request.

Section 4.2 Hourly Heat Input Rate




AQ-12 – Hourly Heat Input Rate

The hourly heat input rate to each Gas Turbine at Marsh Landing Generating Station was less than 2,202 MMBtu per hour, as recorded by the Continuous Emissions Monitoring Systems (CEMS) during the report period of October 1 – December 31, 2022. The following table provides the maximum hourly heat input rate, in MMBtu per hour for each Gas Turbine during the report period, and the date and hour that the maximum hourly heat input rate occurred.

Unit	Maximum Heat Input Rate (MMBtu/Hr)	Date/Hour
1	2162.2	11/2/2022, Hour 05
2	2140.1	12/21/2022, Hour 20
3	2142.8	11/3/2022, Hour 13
4	2145.4	11/4/2022, Hour 14

Detailed records of hourly heat input rates to each gas turbine are available upon request.

Section 4.3 Daily Heat Input Rate




AQ-13 – Daily Heat Input Rate

The daily heat input rate to each Gas Turbine at Marsh Landing Generating Station was less than 52,848 MMBtu per day, as recorded by the Continuous Emissions Monitoring Systems (CEMS) during the report period of October 1 – December 31, 2022. The following table provides the maximum daily heat input rate, in MMBtu per day for each Gas Turbine during the report period, and the date that the maximum daily heat input rate occurred.

Unit	Maximum Heat Input Rate (MMBtu/Day)	Date
1	38,703.7	11/2/2022
2	21,372.1	11/2/2022
3	21,145.1	11/3/2022
4	29,879.4	12/15/2022

Detailed records of daily heat input rates to each gas turbine are available upon request.

Section 4.4 Yearly Heat Input Rate



AQ-14 – Yearly Heat Input Rate

The combined cumulative yearly heat input rate to all four Gas Turbines at Marsh Landing Generating Station was less than 13,994,976 MMBtu per year, <u>excluding heat input rate during</u> <u>black start readiness testing, commissioning, and emergency operations</u>, as recorded by the Continuous Emissions Monitoring Systems (CEMS) during the report period of October 1 – December 31, 2022. The following table provides the combined cumulative yearly heat input rate for all four Gas Turbines, in MMBtu per year for each month during the report period.


Month/Year	Combined Monthly Heat Input Rate (MMBtu/Month)	Combined Cumulative Yearly Heat Input Rate (MMBtu/Year)
October/2022	7,691.47	1,484,553.5
November/2022	138,389.94	1,467,741.6
December/2022	118,287.42	1,586,029.0

No black start commissioning, readiness testing, or emergency operation activities occurred during the reporting period.

Detailed records of yearly heat input rates to all four gas turbines are available upon request.

Note: The term "Year" is defined in the Permit to Operate issued by the BAAQMD for Marsh Landing Generating Station as "Any consecutive twelve-month period of time". Therefore, the values for the combined yearly operating hours listed above, in hours per year, are for a "rolling" 12-month period (e.g. the yearly value listed for October/2022 includes the 12-month period from November 2021 through October 2022).

Section 4.5 Combined Operating Hours



AQ-15 – Combined Operating Hours

The combined operating hours for all four units at Marsh Landing Generating Station was less than 7,008 hours per year, <u>excluding operations for black start commissioning, readiness</u> <u>testing, and/or emergency operations</u>, as recorded by the Continuous Emissions Monitoring Systems (CEMS) during the report period of October 1 – December 31, 2022. The following table provides the combined operating hours for all four units, in hours per year for each month during the report period.


Month/Year	Combined Monthly Operating Hours (Hours/Month)	Combined Yearly Operating Hours (Hours/Year)			
October/2022	5.05	803.37			
November/2022	79.5	799.92			
December/2022	57.6	857.55			

No black start commissioning, readiness testing, or emergency operation activities occurred during the reporting period.

Detailed records of the combined operating hours to all four units are available upon request.

Note: The term "Year" is defined in the Permit to Operate issued by the BAAQMD for Marsh Landing Generating Station as "Any consecutive twelve-month period of time". Therefore, the values for the combined yearly operating hours listed above, in hours per year, are for a "rolling" 12-month period (e.g., the yearly value listed for October 2022 includes the 12-month period from November 2021 through October 2022).

Section 4.6 SCR/Oxidation Catalyst O&M




AQ-16 – SCR/Oxidation Catalyst O&M

Each Gas Turbine at Marsh Landing Generating Station was properly abated by its associated Selective Catalytic Reduction (SCR) System and Oxidation Catalyst System during the report period of October 1 – December 31, 2022, whenever fuel was combusted in the gas turbine and the corresponding SCR catalyst bed temperature had reached the minimum operating temperature. The SCR System and Oxidation Catalyst System for each Gas Turbine was properly operated and maintained throughout this reporting period.

Detailed records of fuel combustion, SCR catalyst bed temperature and SCR System operation are available upon request.

Section 4.7 Operation Within Emission Limits



AQ-17 – Operation Within Emission Limits

Summary reports of NOx, CO and NH3 emissions for each Gas Turbine at Marsh Landing Generating Station are provided for each month during the report period of October 1 – December 31, 2022. The summary reports provide a listing of the maximum 1-hour values for NOx concentration, NOx lb/MMBtu, NOx lb/hr, NOx lb/hour containing a startup, CO concentration, CO lb/MMBtu, CO lb/hr, CO lb/hr containing a startup and the maximum 3-hour values for NH3 concentration. <u>These requirements do not apply during black start readiness</u> <u>testing, commissioning, and/or emergency operations.</u> The emission values listed in the summary reports are calculated directly from CEMS analyzer measurements and do not include any data recorded during startups, combustor tuning events or shutdowns except for the maximum NOx and CO lb/hr values during an hour containing a startup. The data in these reports demonstrate compliance with the emissions limits identified in Conditions 17 a, b, c, d and e.

Emissions of POC, SO2 and PM-10/PM are calculated using emission factors, either determined by source testing (POC, PM-10/PM), or from an EPA default value (SO2, for PNG fuel) and the maximum hourly heat input rate, in lb/MMBtu recorded during the report period of October 1 – December 31, 2022. (Values of Maximum Hourly Heat Input Rate are listed in AQ-12). The maximum calculated values for the emissions of POC, SO2 and PM-10/PM are listed in the following table. The values listed in this table demonstrate compliance with the emissions limits identified in Conditions 17 f, g, h and i.

	Maximum Calculated Emissions 10/1/2022 – 12/31/2022											
	POCPOCSO2SO2PM-10/PMPM-10/PMLb/MMBtuLb/HrLb/HrLb/HrLb/MMBtuLb/Hr											
Unit 1	0.00014	0.30271	0.0006	1.30	0.0020	4.32						
Unit 2	0.00014	0.29961	0.0006	1.28	0.0020	4.28						
Unit 3	0.00041	0.87855	0.0006	1.29	0.0030	6.43						
Unit 4	0.00010	0.21454	0.0006	1.29	0.0030	6.44						

No black start commissioning, readiness testing, or emergency operation activities occurred during the reporting period.

Detailed records of emissions data are available upon request.

NRG Marsh Landing Marsh Landing Generating Station, Unit 1 NOx, CO and NH3 Emissions

October			NOx					со			NH3
2022									[
Day	Max 1-hr ppm @ 15% O2	Max 1-hr Ib/mmBtu	Max 1-hr Ibs/hr	Max 1-hr lb/startup	Daily Total Ibs	Max 1-hr ppm @ 15% O2	Max 1-hr Ib/mmBtu	Max 1-hr Ibs/hr	Max 1-hr lb/startup	Daily Total Ibs	Max 3-hr ppm @ 15% O2
1-Oct-22	0.0	0.00000	0.00	0.0	0.0	0.0	0.00000	0.0	0.0	0.0	0.0
2-Oct-22	0.0	0.00000	0.00	0.0	0.0	0.0	0.00000	0.0	0.0	0.0	0.0
3-Oct-22	0.0	0.00000	0.00	0.0	0.0	0.0	0.00000	0.0	0.0	0.0	0.0
4-Oct-22	0.0	0.00000	0.00	0.0	0.0	0.0	0.00000	0.0	0.0	0.0	0.0
5-Oct-22	0.0	0.00000	0.00	0.0	0.0	0.0	0.00000	0.0	0.0	0.0	0.0
6-Oct-22	0.0	0.00000	0.00	0.0	0.0	0.0	0.00000	0.0	0.0	0.0	0.0
7-Oct-22	0.0	0.00000	0.00	0.0	0.0	0.0	0.00000	0.0	0.0	0.0	0.0
8-Oct-22	0.0	0.00000	0.00	0.0	0.0	0.0	0.00000	0.0	0.0	0.0	0.0
9-Oct-22	0.0	0.00000	0.00	0.0	0.0	0.0	0.00000	0.0	0.0	0.0	0.0
10-Oct-22	0.0	0.00000	0.00	0.0	0.0	0.0	0.00000	0.0	0.0	0.0	0.0
11-Oct-22	0.0	0.00000	0.00	0.0	0.0	0.0	0.00000	0.0	0.0	0.0	0.0
12-Oct-22	0.0	0.00000	0.00	0.0	0.0	0.0	0.00000	0.0	0.0	0.0	0.0
13-Oct-22	0.0	0.00000	0.00	0.0	0.0	0.0	0.00000	0.0	0.0	0.0	0.0
14-Oct-22	0.0	0.00000	0.00	0.0	0.0	0.0	0.00000	0.0	0.0	0.0	0.0
15-Oct-22	0.0	0.00000	0.00	0.0	0.0	0.0	0.00000	0.0	0.0	0.0	0.0
16-Oct-22	1.6	0.00000	0.00	0.0	0.0	0.0	0.00000	0.0	0.0	0.0	0.0
17-Oct-22	0.0	0.00000	0.00	0.0	0.0	0.0	0.00000	0.0	0.0	0.0	0.0
18-Oct-22	0.0	0.00000	0.00	0.0	0.0	0.0	0.00000	0.0	0.0	0.0	0.0
19-Oct-22	0.0	0.00000	0.00	0.0	0.0	0.0	0.00000	0.0	0.0	0.0	0.0
20-Oct-22	0.0	0.00000	0.00	0.0	0.0	0.0	0.00000	0.0	0.0	0.0	0.0
21-Oct-22	0.0	0.00000	0.00	0.0	0.0	0.0	0.00000	0.0	0.0	0.0	0.0
22-Oct-22	0.0	0.00000	0.00	0.0	0.0	0.0	0.00000	0.0	0.0	0.0	0.0
23-Oct-22	0.0	0.00000	0.00	0.0	0.0	0.0	0.00000	0.0	0.0	0.0	0.0
24-Oct-22	0.0	0.00000	0.00	0.0	0.0	0.0	0.00000	0.0	0.0	0.0	0.0
25-Oct-22	0.0	0.00000	0.00	0.0	0.0	0.0	0.00000	0.0	0.0	0.0	0.0
26-Oct-22	0.0	0.00000	0.00	0.0	0.0	0.0	0.00000	0.0	0.0	0.0	0.0
27-Oct-22	0.0	0.00000	0.00	0.0	0.0	0.0	0.00000	0.0	0.0	0.0	0.0
28-Oct-22	0.0	0.00000	0.00	0.0	0.0	0.0	0.00000	0.0	0.0	0.0	0.0
29-Oct-22	0.0	0.00000	0.00	0.0	0.0	0.0	0.00000	0.0	0.0	0.0	0.0
30-Oct-22	0.0	0.00000	0.00	0.0	0.0	0.0	0.00000	0.0	0.0	0.0	0.0
31-Oct-22	*1.5	*0.00569	*9.31	20.6	28.6	*0.6	*0.00140	*2.2	108.1	180.8	**
Mo. Total					28.6					180.8	
12-Mo. Total]				1,623.1					3,486.0	

Notes:

Maximum 1-hr values indicate rolling 60 minute values for all but NH3.

* Less than 60 minute rolling value

NRG Marsh Landing Marsh Landing Generating Station, Unit 2 NOx, CO and NH3 Emissions

October											
2022			NOx					со			NH3
Day	Max 1-hr ppm @ 15% O2	Max 1-hr Ib/mmBtu	Max 1-hr Ibs/hr	Max 1-hr lb/startup	Daily Total Ibs	Max 1-hr ppm @ 15% O2	Max 1-hr Ib/mmBtu	Max 1-hr Ibs/hr	Max 1-hr lb/startup	Daily Total Ibs	Max 3-hr ppm @ 15% O2
1-Oct-22	0.0	0.00000	0.00	0.0	0.0	0.0	0.00000	0.0	0.0	0.0	0.0
2-Oct-22	0.0	0.00000	0.00	0.0	0.0	0.0	0.00000	0.0	0.0	0.0	0.0
3-Oct-22	0.0	0.00000	0.00	0.0	0.0	0.0	0.00000	0.0	0.0	0.0	0.0
4-Oct-22	0.0	0.00000	0.00	0.0	0.0	0.0	0.00000	0.0	0.0	0.0	0.0
5-Oct-22	0.0	0.00000	0.00	0.0	0.0	0.0	0.00000	0.0	0.0	0.0	0.0
6-Oct-22	0.0	0.00000	0.00	0.0	0.0	0.0	0.00000	0.0	0.0	0.0	0.0
7-Oct-22	0.0	0.00000	0.00	0.0	0.0	0.0	0.00000	0.0	0.0	0.0	0.0
8-Oct-22	0.0	0.00000	0.00	0.0	0.0	0.0	0.00000	0.0	0.0	0.0	0.0
9-Oct-22	0.0	0.00000	0.00	0.0	0.0	0.0	0.00000	0.0	0.0	0.0	0.0
10-Oct-22	0.0	0.00000	0.00	0.0	0.0	0.0	0.00000	0.0	0.0	0.0	0.0
11-Oct-22	0.0	0.00000	0.00	0.0	0.0	0.0	0.00000	0.0	0.0	0.0	0.0
12-Oct-22	0.0	0.00000	0.00	0.0	0.0	0.0	0.00000	0.0	0.0	0.0	0.0
13-Oct-22	0.0	0.00000	0.00	0.0	0.0	0.0	0.00000	0.0	0.0	0.0	0.0
14-Oct-22	0.0	0.00000	0.00	0.0	0.0	0.0	0.00000	0.0	0.0	0.0	0.0
15-Oct-22	0.0	0.00000	0.00	0.0	0.0	0.0	0.00000	0.0	0.0	0.0	0.0
16-Oct-22	0.0	0.00000	0.00	0.0	0.0	0.0	0.00000	0.0	0.0	0.0	0.0
17-Oct-22	0.0	0.00000	0.00	0.0	0.0	0.0	0.00000	0.0	0.0	0.0	0.0
18-Oct-22	0.0	0.00000	0.00	0.0	0.0	0.0	0.00000	0.0	0.0	0.0	0.0
19-Oct-22	0.0	0.00000	0.00	0.0	0.0	0.0	0.00000	0.0	0.0	0.0	0.0
20-Oct-22	0.0	0.00000	0.00	0.0	0.0	0.0	0.00000	0.0	0.0	0.0	0.0
21-Oct-22	0.0	0.00000	0.00	0.0	0.0	0.0	0.00000	0.0	0.0	0.0	0.0
22-Oct-22	0.0	0.00000	0.00	0.0	0.0	0.0	0.00000	0.0	0.0	0.0	0.0
23-Oct-22	0.0	0.00000	0.00	0.0	0.0	0.0	0.00000	0.0	0.0	0.0	0.0
24-Oct-22	0.0	0.00000	0.00	0.0	0.0	0.0	0.00000	0.0	0.0	0.0	0.0
25-Oct-22	0.0	0.00000	0.00	0.0	0.0	0.0	0.00000	0.0	0.0	0.0	0.0
26-Oct-22	0.0	0.00000	0.00	0.0	0.0	0.0	0.00000	0.0	0.0	0.0	0.0
27-Oct-22	0.0	0.00000	0.00	0.0	0.0	0.0	0.00000	0.0	0.0	0.0	0.0
28-Oct-22	0.0	0.00000	0.00	0.0	0.0	0.0	0.00000	0.0	0.0	0.0	0.0
29-Oct-22	0.0	0.00000	0.00	0.0	0.0	0.0	0.00000	0.0	0.0	0.0	0.0
30-Oct-22	0.0	0.00000	0.00	0.0	0.0	0.0	0.00000	0.0	0.0	0.0	0.0
31-Oct-22	1.6	0.00582	9.31	20.0	30.7	0.4	0.00099	1.5	118.5	178.0	**
Mo. Total					30.7					178.0	
12-Mo. Total]				4,646.5					7,827.8	

Notes:

Maximum 1-hr values indicate rolling 60 minute values for all but NH3.

* Less than 60 minute rolling value

NRG Marsh Landing Marsh Landing Generating Station, Unit 3 NOx, CO and NH3 Emissions

October											
2022			NOx					CO			NH3
Day	Max 1-hr ppm @ 15% O2	Max 1-hr Ib/mmBtu	Max 1-hr Ibs/hr	Max 1-hr lb/startup	Daily Total Ibs	Max 1-hr ppm @ 15% O2	Max 1-hr Ib/mmBtu	Max 1-hr Ibs/hr	Max 1-hr lb/startup	Daily Total Ibs	Max 3-hr ppm @ 15% O2
1-Oct-22	0.0	0.00000	0.00	0.0	0.0	0.0	0.00000	0.0	0.0	0.0	0.0
2-Oct-22	0.0	0.00000	0.00	0.0	0.0	0.0	0.00000	0.0	0.0	0.0	0.0
3-Oct-22	0.0	0.00000	0.00	0.0	0.0	0.0	0.00000	0.0	0.0	0.0	0.0
4-Oct-22	0.0	0.00000	0.00	0.0	0.0	0.0	0.00000	0.0	0.0	0.0	0.0
5-Oct-22	0.0	0.00000	0.00	0.0	0.0	0.0	0.00000	0.0	0.0	0.0	0.0
6-Oct-22	0.0	0.00000	0.00	0.0	0.0	0.0	0.00000	0.0	0.0	0.0	0.0
7-Oct-22	0.0	0.00000	0.00	0.0	0.0	0.0	0.00000	0.0	0.0	0.0	0.0
8-Oct-22	0.0	0.00000	0.00	0.0	0.0	0.0	0.00000	0.0	0.0	0.0	0.0
9-Oct-22	0.0	0.00000	0.00	0.0	0.0	0.0	0.00000	0.0	0.0	0.0	0.0
10-Oct-22	0.0	0.00000	0.00	0.0	0.0	0.0	0.00000	0.0	0.0	0.0	0.0
11-Oct-22	0.0	0.00000	0.00	0.0	0.0	0.0	0.00000	0.0	0.0	0.0	0.0
12-Oct-22	0.0	0.00000	0.00	0.0	0.0	0.0	0.00000	0.0	0.0	0.0	0.0
13-Oct-22	0.0	0.00000	0.00	0.0	0.0	0.0	0.00000	0.0	0.0	0.0	0.0
14-Oct-22	0.0	0.00000	0.00	0.0	0.0	0.0	0.00000	0.0	0.0	0.0	0.0
15-Oct-22	0.0	0.00000	0.00	0.0	0.0	0.0	0.00000	0.0	0.0	0.0	0.0
16-Oct-22	0.0	0.00000	0.00	0.0	0.0	0.0	0.00000	0.0	0.0	0.0	0.0
17-Oct-22	0.0	0.00000	0.00	0.0	0.0	0.0	0.00000	0.0	0.0	0.0	0.0
18-Oct-22	0.0	0.00000	0.00	0.0	0.0	0.0	0.00000	0.0	0.0	0.0	0.0
19-Oct-22	0.0	0.00000	0.00	0.0	0.0	0.0	0.00000	0.0	0.0	0.0	0.0
20-Oct-22	0.0	0.00000	0.00	0.0	0.0	0.0	0.00000	0.0	0.0	0.0	0.0
21-Oct-22	0.0	0.00000	0.00	0.0	0.0	0.0	0.00000	0.0	0.0	0.0	0.0
22-Oct-22	0.0	0.00000	0.00	0.0	0.0	0.0	0.00000	0.0	0.0	0.0	0.0
23-Oct-22	0.0	0.00000	0.00	0.0	0.0	0.0	0.00000	0.0	0.0	0.0	0.0
24-Oct-22	0.0	0.00000	0.00	0.0	0.0	0.0	0.00000	0.0	0.0	0.0	0.0
25-Oct-22	0.0	0.00000	0.00	0.0	0.0	0.0	0.00000	0.0	0.0	0.0	0.0
26-Oct-22	0.0	0.00000	0.00	0.0	0.0	0.0	0.00000	0.0	0.0	0.0	0.0
27-Oct-22	0.0	0.00000	0.00	0.0	0.0	0.0	0.00000	0.0	0.0	0.0	0.0
28-Oct-22	0.0	0.00000	0.00	0.0	0.0	0.0	0.00000	0.0	0.0	0.0	0.0
29-Oct-22	0.0	0.00000	0.00	0.0	0.0	0.0	0.00000	0.0	0.0	0.0	0.0
30-Oct-22	0.0	0.00000	0.00	0.0	0.0	0.0	0.00000	0.0	0.0	0.0	0.0
31-Oct-22	*1.5	*0.00535	*8.56	22.4	29.9	*0.4	*0.00088	*1.4	113.0	163.8	**
Mo. Total					29.9					163.8	
12-Mo. Total]				1,627.0					2,915.6	

Notes:

Maximum 1-hr values indicate rolling 60 minute values for all but NH3.

* Less than 60 minute rolling value

NRG Marsh Landing Marsh Landing Generating Station, Unit 4 NOx, CO and NH3 Emissions

October											
2022			NOx					со			NH3
Day	Max 1-hr ppm @ 15% O2	Max 1-hr Ib/mmBtu	Max 1-hr Ibs/hr	Max 1-hr lb/startup	Daily Total Ibs	Max 1-hr ppm @ 15% O2	Max 1-hr Ib/mmBtu	Max 1-hr Ibs/hr	Max 1-hr lb/startup	Daily Total Ibs	Max 3-hr ppm @ 15% O2
1-Oct-22	0.0	0.00000	0.00	0.0	0.0	0.0	0.00000	0.0	0.0	0.0	0.0
2-Oct-22	0.0	0.00000	0.00	0.0	0.0	0.0	0.00000	0.0	0.0	0.0	0.0
3-Oct-22	0.0	0.00000	0.00	0.0	0.0	0.0	0.00000	0.0	0.0	0.0	0.0
4-Oct-22	0.0	0.00000	0.00	0.0	0.0	0.0	0.00000	0.0	0.0	0.0	0.0
5-Oct-22	0.0	0.00000	0.00	0.0	0.0	0.0	0.00000	0.0	0.0	0.0	0.0
6-Oct-22	0.0	0.00000	0.00	0.0	0.0	0.0	0.00000	0.0	0.0	0.0	0.0
7-Oct-22	0.0	0.00000	0.00	0.0	0.0	0.0	0.00000	0.0	0.0	0.0	0.0
8-Oct-22	0.0	0.00000	0.00	0.0	0.0	0.0	0.00000	0.0	0.0	0.0	0.0
9-Oct-22	0.0	0.00000	0.00	0.0	0.0	0.0	0.00000	0.0	0.0	0.0	0.0
10-Oct-22	0.0	0.00000	0.00	0.0	0.0	0.0	0.00000	0.0	0.0	0.0	0.0
11-Oct-22	0.0	0.00000	0.00	0.0	0.0	0.0	0.00000	0.0	0.0	0.0	0.0
12-Oct-22	0.0	0.00000	0.00	0.0	0.0	0.0	0.00000	0.0	0.0	0.0	0.0
13-Oct-22	0.0	0.00000	0.00	0.0	0.0	0.0	0.00000	0.0	0.0	0.0	0.0
14-Oct-22	0.0	0.00000	0.00	0.0	0.0	0.0	0.00000	0.0	0.0	0.0	0.0
15-Oct-22	0.0	0.00000	0.00	0.0	0.0	0.0	0.00000	0.0	0.0	0.0	0.0
16-Oct-22	0.0	0.00000	0.00	0.0	0.0	0.0	0.00000	0.0	0.0	0.0	0.0
17-Oct-22	0.0	0.00000	0.00	0.0	0.0	0.0	0.00000	0.0	0.0	0.0	0.0
18-Oct-22	0.0	0.00000	0.00	0.0	0.0	0.0	0.00000	0.0	0.0	0.0	0.0
19-Oct-22	0.0	0.00000	0.00	0.0	0.0	0.0	0.00000	0.0	0.0	0.0	0.0
20-Oct-22	0.0	0.00000	0.00	0.0	0.0	0.0	0.00000	0.0	0.0	0.0	0.0
21-Oct-22	0.0	0.00000	0.00	0.0	0.0	0.0	0.00000	0.0	0.0	0.0	0.0
22-Oct-22	0.0	0.00000	0.00	0.0	0.0	0.0	0.00000	0.0	0.0	0.0	0.0
23-Oct-22	0.0	0.00000	0.00	0.0	0.0	0.0	0.00000	0.0	0.0	0.0	0.0
24-Oct-22	0.0	0.00000	0.00	0.0	0.0	0.0	0.00000	0.0	0.0	0.0	0.0
25-Oct-22	0.0	0.00000	0.00	0.0	0.0	0.0	0.00000	0.0	0.0	0.0	0.0
26-Oct-22	0.0	0.00000	0.00	0.0	0.0	0.0	0.00000	0.0	0.0	0.0	0.0
27-Oct-22	0.0	0.00000	0.00	0.0	0.0	0.0	0.00000	0.0	0.0	0.0	0.0
28-Oct-22	0.0	0.00000	0.00	0.0	0.0	0.0	0.00000	0.0	0.0	0.0	0.0
29-Oct-22	0.0	0.00000	0.00	0.0	0.0	0.0	0.00000	0.0	0.0	0.0	0.0
30-Oct-22	0.0	0.00000	0.00	0.0	0.0	0.0	0.00000	0.0	0.0	0.0	0.0
31-Oct-22	*1.2	*0.00459	*7.60	18.5	22.3	*0.0	*0.00011	*0.1	121.8	159.3	**
Mo. Total					22.3					159.3	
12-Mo. Total]				2,866.4					4,685.0	

Notes:

Maximum 1-hr values indicate rolling 60 minute values for all but NH3.

* Less than 60 minute rolling value

NRG Marsh Landing Marsh Landing Generating Station, Unit 1 NOx, CO and NH3 Emissions

November 2022			NOx		Γ			CO		1	NH3
Day	Max 1-hr ppm @ 15% O2	Max 1-hr Ib/mmBtu	Max 1-hr Ibs/hr	Max 1-hr Ib/startup	Daily Total Ibs	Max 1-hr ppm @ 15% O2	Max 1-hr Ib/mmBtu	Max 1-hr Ibs/hr	Max 1-hr Ib/startup	Daily Total Ibs	Max 3-hr ppm @ 15% O2
1-Nov-22	2.1	0.00763	13.40	20.5	164.4	0.7	0.00165	2.5	128.2	325.0	5.2
2-Nov-22	2.1	0.00768	15.73	N/A	270.9	0.9	0.00198	2.9	N/A	61.5	4.6
3-Nov-22	0.0	0.00000	0.00	0.0	0.0	0.0	0.00000	0.0	0.0	0.0	0.0
4-Nov-22	0.0	0.00000	0.00	0.0	0.0	0.0	0.00000	0.0	0.0	0.0	0.0
5-Nov-22	0.0	0.00000	0.00	0.0	0.0	0.0	0.00000	0.0	0.0	0.0	0.0
6-Nov-22	0.0	0.00000	0.00	0.0	0.0	0.0	0.00000	0.0	0.0	0.0	0.0
7-Nov-22	0.0	0.00000	0.00	0.0	0.0	0.0	0.00000	0.0	0.0	0.0	0.0
8-Nov-22	0.0	0.00000	0.00	0.0	0.0	0.0	0.00000	0.0	0.0	0.0	0.0
9-Nov-22	0.0	0.00000	0.00	0.0	0.0	0.0	0.00000	0.0	0.0	0.0	0.0
10-Nov-22	0.0	0.00000	0.00	0.0	0.0	0.0	0.00000	0.0	0.0	0.0	0.0
11-Nov-22	0.0	0.00000	0.00	0.0	0.0	0.0	0.00000	0.0	0.0	0.0	0.0
12-Nov-22	0.0	0.00000	0.00	0.0	0.0	0.0	0.00000	0.0	0.0	0.0	0.0
13-Nov-22	0.0	0.00000	0.00	0.0	0.0	0.0	0.00000	0.0	0.0	0.0	0.0
14-Nov-22	0.0	0.00000	0.00	0.0	0.0	0.0	0.00000	0.0	0.0	0.0	0.0
15-Nov-22	0.0	0.00000	0.00	0.0	0.0	0.0	0.00000	0.0	0.0	0.0	0.0
16-Nov-22	0.0	0.00000	0.00	0.0	0.0	0.0	0.00000	0.0	0.0	0.0	0.0
17-Nov-22	0.0	0.00000	0.00	0.0	0.0	0.0	0.00000	0.0	0.0	0.0	0.0
18-Nov-22	0.0	0.00000	0.00	0.0	0.0	0.0	0.00000	0.0	0.0	0.0	0.0
19-Nov-22	0.0	0.00000	0.00	0.0	0.0	0.0	0.00000	0.0	0.0	0.0	0.0
20-Nov-22	0.0	0.00000	0.00	0.0	0.0	0.0	0.00000	0.0	0.0	0.0	0.0
21-Nov-22	0.0	0.00000	0.00	0.0	0.0	0.0	0.00000	0.0	0.0	0.0	0.0
22-Nov-22	0.0	0.00000	0.00	0.0	0.0	0.0	0.00000	0.0	0.0	0.0	0.0
23-Nov-22	0.0	0.00000	0.00	0.0	0.0	0.0	0.00000	0.0	0.0	0.0	0.0
24-Nov-22	0.0	0.00000	0.00	0.0	0.0	0.0	0.00000	0.0	0.0	0.0	0.0
25-Nov-22	0.0	0.00000	0.00	0.0	0.0	0.0	0.00000	0.0	0.0	0.0	0.0
26-Nov-22	0.0	0.00000	0.00	0.0	0.0	0.0	0.00000	0.0	0.0	0.0	0.0
27-Nov-22	0.0	0.00000	0.00	0.0	0.0	0.0	0.00000	0.0	0.0	0.0	0.0
28-Nov-22	0.0	0.00000	0.00	0.0	0.0	0.0	0.00000	0.0	0.0	0.0	0.0
29-Nov-22	0.0	0.00000	0.00	0.0	0.0	0.0	0.00000	0.0	0.0	0.0	0.0
30-Nov-22	0.0	0.00000	0.00	0.0	0.0	0.0	0.00000	0.0	0.0	0.0	0.0
Mo. Total					435.3					386.5	
12-Mo. Total Notes:					1,746.9]				3,524.7]

Notes:

Maximum 1-hr values indicate rolling 60 minute values for all but NH3.

* Less than 60 minute rolling value ** Invalid 3-hr rolling value

NRG Marsh Landing Marsh Landing Generating Station, Unit 2 NOx, CO and NH3 Emissions

November 2022			NOx					со			NH3
Day	Max 1-hr ppm @ 15% O2	Max 1-hr Ib/mmBtu	Max 1-hr Ibs/hr	Max 1-hr lb/startup	Daily Total Ibs	Max 1-hr ppm @ 15% O2	Max 1-hr Ib/mmBtu	Max 1-hr Ibs/hr	Max 1-hr lb/startup	Daily Total Ibs	Max 3-hr ppm @ 15% O2
1-Nov-22	0.0	0.00000	0.00	0.0	0.0	0.0	0.00000	0.0	0.0	0.0	0.0
2-Nov-22	2.0	0.00749	14.24	21.3	165.1	0.5	0.00115	2.0	137.3	172.6	2.1
3-Nov-22	0.0	0.00000	0.00	0.0	0.0	0.0	0.00000	0.0	0.0	0.0	0.0
4-Nov-22	0.0	0.00000	0.00	0.0	0.0	0.0	0.00000	0.0	0.0	0.0	0.0
5-Nov-22	0.0	0.00000	0.00	0.0	0.0	0.0	0.00000	0.0	0.0	0.0	0.0
6-Nov-22	0.0	0.00000	0.00	0.0	0.0	0.0	0.00000	0.0	0.0	0.0	0.0
7-Nov-22	0.0	0.00000	0.00	0.0	0.0	0.0	0.00000	0.0	0.0	0.0	0.0
8-Nov-22	0.0	0.00000	0.00	0.0	0.0	0.0	0.00000	0.0	0.0	0.0	0.0
9-Nov-22	0.0	0.00000	0.00	0.0	0.0	0.0	0.00000	0.0	0.0	0.0	0.0
10-Nov-22	0.0	0.00000	0.00	0.0	0.0	0.0	0.00000	0.0	0.0	0.0	0.0
11-Nov-22	0.0	0.00000	0.00	0.0	0.0	0.0	0.00000	0.0	0.0	0.0	0.0
12-Nov-22	0.0	0.00000	0.00	0.0	0.0	0.0	0.00000	0.0	0.0	0.0	0.0
13-Nov-22	0.0	0.00000	0.00	0.0	0.0	0.0	0.00000	0.0	0.0	0.0	0.0
14-Nov-22	0.0	0.00000	0.00	0.0	0.0	0.0	0.00000	0.0	0.0	0.0	0.0
15-Nov-22	0.0	0.00000	0.00	0.0	0.0	0.0	0.00000	0.0	0.0	0.0	0.0
16-Nov-22	0.0	0.00000	0.00	0.0	0.0	0.0	0.00000	0.0	0.0	0.0	0.0
17-Nov-22	0.0	0.00000	0.00	0.0	0.0	0.0	0.00000	0.0	0.0	0.0	0.0
18-Nov-22	0.0	0.00000	0.00	0.0	0.0	0.0	0.00000	0.0	0.0	0.0	0.0
19-Nov-22	0.0	0.00000	0.00	0.0	0.0	0.0	0.00000	0.0	0.0	0.0	0.0
20-Nov-22	0.0	0.00000	0.00	0.0	0.0	0.0	0.00000	0.0	0.0	0.0	0.0
21-Nov-22	0.0	0.00000	0.00	0.0	0.0	0.0	0.00000	0.0	0.0	0.0	0.0
22-Nov-22	0.0	0.00000	0.00	0.0	0.0	0.0	0.00000	0.0	0.0	0.0	0.0
23-Nov-22	0.0	0.00000	0.00	0.0	0.0	0.0	0.00000	0.0	0.0	0.0	0.0
24-Nov-22	0.0	0.00000	0.00	0.0	0.0	0.0	0.00000	0.0	0.0	0.0	0.0
25-Nov-22	0.0	0.00000	0.00	0.0	0.0	0.0	0.00000	0.0	0.0	0.0	0.0
26-Nov-22	0.0	0.00000	0.00	0.0	0.0	0.0	0.00000	0.0	0.0	0.0	0.0
27-Nov-22	0.0	0.00000	0.00	0.0	0.0	0.0	0.00000	0.0	0.0	0.0	0.0
28-Nov-22	2.0	0.00750	17.01	24.1	82.8	0.1	0.00024	0.5	127.4	173.6	1.1
29-Nov-22	0.0	0.00000	0.00	0.0	0.0	0.0	0.00000	0.0	0.0	0.0	0.0
30-Nov-22	0.0	0.00000	0.00	0.0	0.0	0.0	0.00000	0.0	0.0	0.0	0.0
Mo. Total					247.8		-			346.2	
12-Mo. Total Notes:					4,517.0					7,850.8	

Maximum 1-hr values indicate rolling 60 minute values for all but NH3.

* Less than 60 minute rolling value

NRG Marsh Landing Marsh Landing Generating Station, Unit 3 NOx, CO and NH3 Emissions

November 2022			NOx					со			NH3
Day	Max 1-hr ppm @ 15% O2	Max 1-hr Ib/mmBtu	Max 1-hr Ibs/hr	Max 1-hr Ib/startup	Daily Total Ibs	Max 1-hr ppm @ 15% O2	Max 1-hr Ib/mmBtu	Max 1-hr Ibs/hr	Max 1-hr lb/startup	Daily Total Ibs	Max 3-hr ppm @ 15% O2
1-Nov-22	0.0	0.00000	0.00	0.0	0.0	0.0	0.00000	0.0	0.0	0.0	0.0
2-Nov-22	0.0	0.00000	0.00	0.0	0.0	0.0	0.00000	0.0	0.0	0.0	0.0
3-Nov-22	1.8	0.00681	15.12	23.0	149.1	0.9	0.00195	2.9	134.1	148.6	0.6
4-Nov-22	1.7	0.00636	13.08	N/A	41.9	0.6	0.00144	2.1	N/A	38.4	0.5
5-Nov-22	0.0	0.00000	0.00	0.0	0.0	0.0	0.00000	0.0	0.0	0.0	0.0
6-Nov-22	0.0	0.00000	0.00	0.0	0.0	0.0	0.00000	0.0	0.0	0.0	0.0
7-Nov-22	0.0	0.00000	0.00	0.0	0.0	0.0	0.00000	0.0	0.0	0.0	0.0
8-Nov-22	0.0	0.00000	0.00	0.0	0.0	0.0	0.00000	0.0	0.0	0.0	0.0
9-Nov-22	0.0	0.00000	0.00	0.0	0.0	0.0	0.00000	0.0	0.0	0.0	0.0
10-Nov-22	0.0	0.00000	0.00	0.0	0.0	0.0	0.00000	0.0	0.0	0.0	0.0
11-Nov-22	0.0	0.00000	0.00	0.0	0.0	0.0	0.00000	0.0	0.0	0.0	0.0
12-Nov-22	0.0	0.00000	0.00	0.0	0.0	0.0	0.00000	0.0	0.0	0.0	0.0
13-Nov-22	0.0	0.00000	0.00	0.0	0.0	0.0	0.00000	0.0	0.0	0.0	0.0
14-Nov-22	0.0	0.00000	0.00	0.0	0.0	0.0	0.00000	0.0	0.0	0.0	0.0
15-Nov-22	0.0	0.00000	0.00	0.0	0.0	0.0	0.00000	0.0	0.0	0.0	0.0
16-Nov-22	0.0	0.00000	0.00	0.0	0.0	0.0	0.00000	0.0	0.0	0.0	0.0
17-Nov-22	0.0	0.00000	0.00	0.0	0.0	0.0	0.00000	0.0	0.0	0.0	0.0
18-Nov-22	0.0	0.00000	0.00	0.0	0.0	0.0	0.00000	0.0	0.0	0.0	0.0
19-Nov-22	0.0	0.00000	0.00	0.0	0.0	0.0	0.00000	0.0	0.0	0.0	0.0
20-Nov-22	0.0	0.00000	0.00	0.0	0.0	0.0	0.00000	0.0	0.0	0.0	0.0
21-Nov-22	0.0	0.00000	0.00	0.0	0.0	0.0	0.00000	0.0	0.0	0.0	0.0
22-Nov-22	0.0	0.00000	0.00	0.0	0.0	0.0	0.00000	0.0	0.0	0.0	0.0
23-Nov-22	0.0	0.00000	0.00	0.0	0.0	0.0	0.00000	0.0	0.0	0.0	0.0
24-Nov-22	0.0	0.00000	0.00	0.0	0.0	0.0	0.00000	0.0	0.0	0.0	0.0
25-Nov-22	0.0	0.00000	0.00	0.0	0.0	0.0	0.00000	0.0	0.0	0.0	0.0
26-Nov-22	0.0	0.00000	0.00	0.0	0.0	0.0	0.00000	0.0	0.0	0.0	0.0
27-Nov-22	0.0	0.00000	0.00	0.0	0.0	0.0	0.00000	0.0	0.0	0.0	0.0
28-Nov-22	0.0	0.00000	0.00	0.0	0.0	0.0	0.00000	0.0	0.0	0.0	0.0
29-Nov-22	0.0	0.00000	0.00	0.0	0.0	0.0	0.00000	0.0	0.0	0.0	0.0
30-Nov-22	0.0	0.00000	0.00	0.0	0.0	0.0	0.00000	0.0	0.0	0.0	0.0
Mo. Total					191.0					187.0	
12-Mo. Total Notes:]				1,533.3]				2,859.4	

Maximum 1-hr values indicate rolling 60 minute values for all but NH3.

* Less than 60 minute rolling value

NRG Marsh Landing Marsh Landing Generating Station, Unit 4 NOx, CO and NH3 Emissions

November 2022			NOx					со			NH3
Day	Max 1-hr ppm @ 15% O2	Max 1-hr Ib/mmBtu	Max 1-hr Ibs/hr	Max 1-hr lb/startup	Daily Total Ibs	Max 1-hr ppm @ 15% O2	Max 1-hr Ib/mmBtu	Max 1-hr Ibs/hr	Max 1-hr lb/startup	Daily Total Ibs	Max 3-hr ppm @ 15% O2
1-Nov-22	0.0	0.00000	0.00	0.0	0.0	0.0	0.00000	0.0	0.0	0.0	0.0
2-Nov-22	0.0	0.00000	0.00	0.0	0.0	0.0	0.00000	0.0	0.0	0.0	0.0
3-Nov-22	0.0	0.00000	0.00	0.0	0.0	0.0	0.00000	0.0	0.0	0.0	0.0
4-Nov-22	1.8	0.00674	14.92	20.4	151.0	0.8	0.00182	2.7	130.9	171.5	2.0
5-Nov-22	0.0	0.00000	0.00	0.0	0.0	0.0	0.00000	0.0	0.0	0.0	0.0
6-Nov-22	0.0	0.00000	0.00	0.0	0.0	0.0	0.00000	0.0	0.0	0.0	0.0
7-Nov-22	0.0	0.00000	0.00	0.0	0.0	0.0	0.00000	0.0	0.0	0.0	0.0
8-Nov-22	0.0	0.00000	0.00	0.0	0.0	0.0	0.00000	0.0	0.0	0.0	0.0
9-Nov-22	0.0	0.00000	0.00	0.0	0.0	0.0	0.00000	0.0	0.0	0.0	0.0
10-Nov-22	0.0	0.00000	0.00	0.0	0.0	0.0	0.00000	0.0	0.0	0.0	0.0
11-Nov-22	0.0	0.00000	0.00	0.0	0.0	0.0	0.00000	0.0	0.0	0.0	0.0
12-Nov-22	0.0	0.00000	0.00	0.0	0.0	0.0	0.00000	0.0	0.0	0.0	0.0
13-Nov-22	0.0	0.00000	0.00	0.0	0.0	0.0	0.00000	0.0	0.0	0.0	0.0
14-Nov-22	0.0	0.00000	0.00	0.0	0.0	0.0	0.00000	0.0	0.0	0.0	0.0
15-Nov-22	0.0	0.00000	0.00	0.0	0.0	0.0	0.00000	0.0	0.0	0.0	0.0
16-Nov-22	0.0	0.00000	0.00	0.0	0.0	0.0	0.00000	0.0	0.0	0.0	0.0
17-Nov-22	0.0	0.00000	0.00	0.0	0.0	0.0	0.00000	0.0	0.0	0.0	0.0
18-Nov-22	0.0	0.00000	0.00	0.0	0.0	0.0	0.00000	0.0	0.0	0.0	0.0
19-Nov-22	0.0	0.00000	0.00	0.0	0.0	0.0	0.00000	0.0	0.0	0.0	0.0
20-Nov-22	0.0	0.00000	0.00	0.0	0.0	0.0	0.00000	0.0	0.0	0.0	0.0
21-Nov-22	0.0	0.00000	0.00	0.0	0.0	0.0	0.00000	0.0	0.0	0.0	0.0
22-Nov-22	0.0	0.00000	0.00	0.0	0.0	0.0	0.00000	0.0	0.0	0.0	0.0
23-Nov-22	0.0	0.00000	0.00	0.0	0.0	0.0	0.00000	0.0	0.0	0.0	0.0
24-Nov-22	0.0	0.00000	0.00	0.0	0.0	0.0	0.00000	0.0	0.0	0.0	0.0
25-Nov-22	0.0	0.00000	0.00	0.0	0.0	0.0	0.00000	0.0	0.0	0.0	0.0
26-Nov-22	0.0	0.00000	0.00	0.0	0.0	0.0	0.00000	0.0	0.0	0.0	0.0
27-Nov-22	0.0	0.00000	0.00	0.0	0.0	0.0	0.00000	0.0	0.0	0.0	0.0
28-Nov-22	0.0	0.00000	0.00	0.0	0.0	0.0	0.00000	0.0	0.0	0.0	0.0
29-Nov-22	0.0	0.00000	0.00	0.0	0.0	0.0	0.00000	0.0	0.0	0.0	0.0
30-Nov-22	0.0	0.00000	0.00	0.0	0.0	0.0	0.00000	0.0	0.0	0.0	0.0
Mo. Total			•		151.0			•		171.5	
12-Mo. Total Notes:					2,751.3					4,621.1	

Maximum 1-hr values indicate rolling 60 minute values for all but NH3.

* Less than 60 minute rolling value

NRG Marsh Landing Marsh Landing Generating Station, Unit 1 NOx, CO and NH3 Emissions

December											
2022			NOx					CO			NH3
Day	Max 1-hr ppm @ 15% O2	Max 1-hr Ib/mmBtu	Max 1-hr Ibs/hr	Max 1-hr lb/startup	Daily Total Ibs	Max 1-hr ppm @ 15% O2	Max 1-hr lb/mmBtu	Max 1-hr Ibs/hr	Max 1-hr lb/startup	Daily Total Ibs	Max 3-hr ppm @ 15% O2
1-Dec-22	0.0	0.00000	0.00	0.0	0.0	0.0	0.00000	0.0	0.0	0.0	0.0
2-Dec-22	0.0	0.00000	0.00	0.0	0.0	0.0	0.00000	0.0	0.0	0.0	0.0
3-Dec-22	0.0	0.00000	0.00	0.0	0.0	0.0	0.00000	0.0	0.0	0.0	0.0
4-Dec-22	0.0	0.00000	0.00	0.0	0.0	0.0	0.00000	0.0	0.0	0.0	0.0
5-Dec-22	0.0	0.00000	0.00	0.0	0.0	0.0	0.00000	0.0	0.0	0.0	0.0
6-Dec-22	0.0	0.00000	0.00	0.0	0.0	0.0	0.00000	0.0	0.0	0.0	0.0
7-Dec-22	0.0	0.00000	0.00	0.0	0.0	0.0	0.00000	0.0	0.0	0.0	0.0
8-Dec-22	0.0	0.00000	0.00	0.0	0.0	0.0	0.00000	0.0	0.0	0.0	0.0
9-Dec-22	0.0	0.00000	0.00	0.0	0.0	0.0	0.00000	0.0	0.0	0.0	0.0
10-Dec-22	0.0	0.00000	0.00	0.0	0.0	0.0	0.00000	0.0	0.0	0.0	0.0
11-Dec-22	0.0	0.00000	0.00	0.0	0.0	0.0	0.00000	0.0	0.0	0.0	0.0
12-Dec-22	0.0	0.00000	0.00	0.0	0.0	0.0	0.00000	0.0	0.0	0.0	0.0
13-Dec-22	0.0	0.00000	0.00	0.0	0.0	0.0	0.00000	0.0	0.0	0.0	0.0
14-Dec-22	0.0	0.00000	0.00	0.0	0.0	0.0	0.00000	0.0	0.0	0.0	0.0
15-Dec-22	0.0	0.00000	0.00	0.0	0.0	0.0	0.00000	0.0	0.0	0.0	0.0
16-Dec-22	0.0	0.00000	0.00	0.0	0.0	0.0	0.00000	0.0	0.0	0.0	0.0
17-Dec-22	0.0	0.00000	0.00	0.0	0.0	0.0	0.00000	0.0	0.0	0.0	0.0
18-Dec-22	0.0	0.00000	0.00	0.0	0.0	0.0	0.00000	0.0	0.0	0.0	0.0
19-Dec-22	0.0	0.00000	0.00	0.0	0.0	0.0	0.00000	0.0	0.0	0.0	0.0
20-Dec-22	0.0	0.00000	0.00	0.0	0.0	0.0	0.00000	0.0	0.0	0.0	0.0
21-Dec-22	1.9	0.00685	15.04	25.5	100.6	0.4	0.00092	2.0	149.9	236.7	2.9
22-Dec-22	0.0	0.00000	0.00	0.0	0.0	0.0	0.00000	0.0	0.0	0.0	0.0
23-Dec-22	0.0	0.00000	0.00	0.0	0.0	0.0	0.00000	0.0	0.0	0.0	0.0
24-Dec-22	0.0	0.00000	0.00	0.0	0.0	0.0	0.00000	0.0	0.0	0.0	0.0
25-Dec-22	0.0	0.00000	0.00	0.0	0.0	0.0	0.00000	0.0	0.0	0.0	0.0
26-Dec-22	0.0	0.00000	0.00	0.0	0.0	0.0	0.00000	0.0	0.0	0.0	0.0
27-Dec-22	0.0	0.00000	0.00	0.0	0.0	0.0	0.00000	0.0	0.0	0.0	0.0
28-Dec-22	0.0	0.00000	0.00	0.0	0.0	0.0	0.00000	0.0	0.0	0.0	0.0
29-Dec-22	0.0	0.00000	0.00	0.0	0.0	0.0	0.00000	0.0	0.0	0.0	0.0
30-Dec-22	0.0	0.00000	0.00	0.0	0.0	0.0	0.00000	0.0	0.0	0.0	0.0
31-Dec-22	0.0	0.00000	0.00	0.0	0.0	0.0	0.00000	0.0	0.0	0.0	0.0
Mo. Total					100.6					236.7	
12-Mo. Total]				1,847.5					3,761.4	

Notes:

Maximum 1-hr values indicate rolling 60 minute values for all but NH3.

* Less than 60 minute rolling value

NRG Marsh Landing Marsh Landing Generating Station, Unit 2 NOx, CO and NH3 Emissions

December											
2022			NOx					со			NH3
Day	Max 1-hr ppm @ 15% O2	Max 1-hr Ib/mmBtu	Max 1-hr Ibs/hr	Max 1-hr lb/startup	Daily Total Ibs	Max 1-hr ppm @ 15% O2	Max 1-hr lb/mmBtu	Max 1-hr Ibs/hr	Max 1-hr Ib/startup	Daily Total Ibs	Max 3-hr ppm @ 15% O2
1-Dec-22	0.0	0.00000	0.00	0.0	0.0	0.0	0.00000	0.0	0.0	0.0	0.0
2-Dec-22	0.0	0.00000	0.00	0.0	0.0	0.0	0.00000	0.0	0.0	0.0	0.0
3-Dec-22	0.0	0.00000	0.00	0.0	0.0	0.0	0.00000	0.0	0.0	0.0	0.0
4-Dec-22	0.0	0.00000	0.00	0.0	0.0	0.0	0.00000	0.0	0.0	0.0	0.0
5-Dec-22	0.0	0.00000	0.00	0.0	0.0	0.0	0.00000	0.0	0.0	0.0	0.0
6-Dec-22	0.0	0.00000	0.00	0.0	0.0	0.0	0.00000	0.0	0.0	0.0	0.0
7-Dec-22	0.0	0.00000	0.00	0.0	0.0	0.0	0.00000	0.0	0.0	0.0	0.0
8-Dec-22	0.0	0.00000	0.00	0.0	0.0	0.0	0.00000	0.0	0.0	0.0	0.0
9-Dec-22	0.0	0.00000	0.00	0.0	0.0	0.0	0.00000	0.0	0.0	0.0	0.0
10-Dec-22	0.0	0.00000	0.00	0.0	0.0	0.0	0.00000	0.0	0.0	0.0	0.0
11-Dec-22	0.0	0.00000	0.00	0.0	0.0	0.0	0.00000	0.0	0.0	0.0	0.0
12-Dec-22	0.0	0.00000	0.00	0.0	0.0	0.0	0.00000	0.0	0.0	0.0	0.0
13-Dec-22	0.0	0.00000	0.00	0.0	0.0	0.0	0.00000	0.0	0.0	0.0	0.0
14-Dec-22	0.0	0.00000	0.00	0.0	0.0	0.0	0.00000	0.0	0.0	0.0	0.0
15-Dec-22	2.0	0.00753	16.14	24.5	153.2	0.1	0.00017	0.4	126.7	138.5	1.2
16-Dec-22	2.0	0.00738	15.20	N/A	8.2	0.0	0.00003	0.1	N/A	39.3	0.8
17-Dec-22	0.0	0.00000	0.00	0.0	0.0	0.0	0.00000	0.0	0.0	0.0	0.0
18-Dec-22	0.0	0.00000	0.00	0.0	0.0	0.0	0.00000	0.0	0.0	0.0	0.0
19-Dec-22	0.0	0.00000	0.00	0.0	0.0	0.0	0.00000	0.0	0.0	0.0	0.0
20-Dec-22	2.1	0.00765	16.85	26.2	69.8	0.0	0.00002	0.0	163.2	429.3	0.7
21-Dec-22	2.0	0.00754	16.01	25.5	111.8	0.0	0.00006	0.1	131.7	167.5	1.1
22-Dec-22	0.0	0.00000	0.00	0.0	0.0	0.0	0.00000	0.0	0.0	0.0	0.0
23-Dec-22	0.0	0.00000	0.00	0.0	0.0	0.0	0.00000	0.0	0.0	0.0	0.0
24-Dec-22	0.0	0.00000	0.00	0.0	0.0	0.0	0.00000	0.0	0.0	0.0	0.0
25-Dec-22	0.0	0.00000	0.00	0.0	0.0	0.0	0.00000	0.0	0.0	0.0	0.0
26-Dec-22	0.0	0.00000	0.00	0.0	0.0	0.0	0.00000	0.0	0.0	0.0	0.0
27-Dec-22	0.0	0.00000	0.00	0.0	0.0	0.0	0.00000	0.0	0.0	0.0	0.0
28-Dec-22	0.0	0.00000	0.00	0.0	0.0	0.0	0.00000	0.0	0.0	0.0	0.0
29-Dec-22	0.0	0.00000	0.00	0.0	0.0	0.0	0.00000	0.0	0.0	0.0	0.0
30-Dec-22	0.0	0.00000	0.00	0.0	0.0	0.0	0.00000	0.0	0.0	0.0	0.0
31-Dec-22	0.0	0.00000	0.00	0.0	0.0	0.0	0.00000	0.0	0.0	0.0	0.0
Mo. Total					342.9					774.6	
12-Mo. Total					4,859.9					8,625.4	

Notes:

Maximum 1-hr values indicate rolling 60 minute values for all but NH3.

* Less than 60 minute rolling value

NRG Marsh Landing Marsh Landing Generating Station, Unit 3 NOx, CO and NH3 Emissions

December											
2022			NOx					со			NH3
2022	Max 1-hr ppm	Max 1-hr	May 1 hr	Max 1-hr	Daily Tatal	Max 1-hr ppm	Max 1-hr	Max 1-hr	Max 1-hr	Daily Tatal	Max 3-hr ppm
Day	@ 15% O2	lb/mmBtu	Max 1-hr Ibs/hr	lb/startup	lbs	@ 15% O2	lb/mmBtu	lbs/hr	lb/startup	lbs	@ 15% O2
(5											
1-Dec-22	0.0	0.00000	0.00	0.0	0.0	0.0	0.00000	0.0	0.0	0.0	0.0
2-Dec-22	0.0	0.00000	0.00	0.0	0.0	0.0	0.00000	0.0	0.0	0.0	0.0
3-Dec-22	0.0	0.00000	0.00	0.0	0.0	0.0	0.00000	0.0	0.0	0.0	0.0
4-Dec-22	0.0	0.00000	0.00	0.0	0.0	0.0	0.00000	0.0	0.0	0.0	0.0
5-Dec-22	0.0	0.00000	0.00	0.0	0.0	0.0	0.00000	0.0	0.0	0.0	0.0
6-Dec-22	0.0	0.00000	0.00	0.0	0.0	0.0	0.00000	0.0	0.0	0.0	0.0
7-Dec-22	0.0	0.00000	0.00	0.0	0.0	0.0	0.00000	0.0	0.0	0.0	0.0
8-Dec-22	0.0	0.00000	0.00	0.0	0.0	0.0	0.00000	0.0	0.0	0.0	0.0
9-Dec-22	0.0	0.00000	0.00	0.0	0.0	0.0	0.00000	0.0	0.0	0.0	0.0
10-Dec-22	0.0	0.00000	0.00	0.0	0.0	0.0	0.00000	0.0	0.0	0.0	0.0
11-Dec-22	0.0	0.00000	0.00	0.0	0.0	0.0	0.00000	0.0	0.0	0.0	0.0
12-Dec-22	0.0	0.00000	0.00	0.0	0.0	0.0	0.00000	0.0	0.0	0.0	0.0
13-Dec-22	0.0	0.00000	0.00	0.0	0.0	0.0	0.00000	0.0	0.0	0.0	0.0
14-Dec-22	0.0	0.00000	0.00	0.0	0.0	0.0	0.00000	0.0	0.0	0.0	0.0
15-Dec-22	0.0	0.00000	0.00	0.0	0.0	0.0	0.00000	0.0	0.0	0.0	0.0
16-Dec-22	0.0	0.00000	0.00	0.0	0.0	0.0	0.00000	0.0	0.0	0.0	0.0
17-Dec-22	0.0	0.00000	0.00	0.0	0.0	0.0	0.00000	0.0	0.0	0.0	0.0
18-Dec-22	0.0	0.00000	0.00	0.0	0.0	0.0	0.00000	0.0	0.0	0.0	0.0
19-Dec-22	0.0	0.00000	0.00	0.0	0.0	0.0	0.00000	0.0	0.0	0.0	0.0
20-Dec-22	0.0	0.00000	0.00	0.0	0.0	0.0	0.00000	0.0	0.0	0.0	0.0
21-Dec-22	1.7	0.00632	13.48	32.1	102.0	0.3	0.00067	1.4	131.8	193.2	0.4
22-Dec-22	0.0	0.00000	0.00	0.0	0.0	0.0	0.00000	0.0	0.0	0.0	0.0
23-Dec-22	0.0	0.00000	0.00	0.0	0.0	0.0	0.00000	0.0	0.0	0.0	0.0
24-Dec-22	0.0	0.00000	0.00	0.0	0.0	0.0	0.00000	0.0	0.0	0.0	0.0
25-Dec-22	0.0	0.00000	0.00	0.0	0.0	0.0	0.00000	0.0	0.0	0.0	0.0
26-Dec-22	0.0	0.00000	0.00	0.0	0.0	0.0	0.00000	0.0	0.0	0.0	0.0
27-Dec-22	0.0	0.00000	0.00	0.0	0.0	0.0	0.00000	0.0	0.0	0.0	0.0
28-Dec-22	0.0	0.00000	0.00	0.0	0.0	0.0	0.00000	0.0	0.0	0.0	0.0
29-Dec-22	0.0	0.00000	0.00	0.0	0.0	0.0	0.00000	0.0	0.0	0.0	0.0
30-Dec-22	0.0	0.00000	0.00	0.0	0.0	0.0	0.00000	0.0	0.0	0.0	0.0
31-Dec-22	0.0	0.00000	0.00	0.0	0.0	0.0	0.00000	0.0	0.0	0.0	0.0
Mo. Total					102.0					193.2	
12-Mo. Total					1,635.3					3,052.6]

Notes:

Maximum 1-hr values indicate rolling 60 minute values for all but NH3.

* Less than 60 minute rolling value

NRG Marsh Landing Marsh Landing Generating Station, Unit 4 NOx, CO and NH3 Emissions


December											
2022			NOx					со			NH3
Day	Max 1-hr ppm @ 15% O2	Max 1-hr Ib/mmBtu	Max 1-hr Ibs/hr	Max 1-hr lb/startup	Daily Total Ibs	Max 1-hr ppm @ 15% O2	Max 1-hr lb/mmBtu	Max 1-hr Ibs/hr	Max 1-hr lb/startup	Daily Total Ibs	Max 3-hr ppm @ 15% O2
1-Dec-22	0.0	0.00000	0.00	0.0	0.0	0.0	0.00000	0.0	0.0	0.0	0.0
2-Dec-22	0.0	0.00000	0.00	0.0	0.0	0.0	0.00000	0.0	0.0	0.0	0.0
3-Dec-22	0.0	0.00000	0.00	0.0	0.0	0.0	0.00000	0.0	0.0	0.0	0.0
4-Dec-22	0.0	0.00000	0.00	0.0	0.0	0.0	0.00000	0.0	0.0	0.0	0.0
5-Dec-22	0.0	0.00000	0.00	0.0	0.0	0.0	0.00000	0.0	0.0	0.0	0.0
6-Dec-22	0.0	0.00000	0.00	0.0	0.0	0.0	0.00000	0.0	0.0	0.0	0.0
7-Dec-22	0.0	0.00000	0.00	0.0	0.0	0.0	0.00000	0.0	0.0	0.0	0.0
8-Dec-22	0.0	0.00000	0.00	0.0	0.0	0.0	0.00000	0.0	0.0	0.0	0.0
9-Dec-22	0.0	0.00000	0.00	0.0	0.0	0.0	0.00000	0.0	0.0	0.0	0.0
10-Dec-22	0.0	0.00000	0.00	0.0	0.0	0.0	0.00000	0.0	0.0	0.0	0.0
11-Dec-22	0.0	0.00000	0.00	0.0	0.0	0.0	0.00000	0.0	0.0	0.0	0.0
12-Dec-22	0.0	0.00000	0.00	0.0	0.0	0.0	0.00000	0.0	0.0	0.0	0.0
13-Dec-22	0.0	0.00000	0.00	0.0	0.0	0.0	0.00000	0.0	0.0	0.0	0.0
14-Dec-22	0.0	0.00000	0.00	0.0	0.0	0.0	0.00000	0.0	0.0	0.0	0.0
15-Dec-22	1.8	0.00657	13.83	25.2	214.0	0.2	0.00051	1.1	161.6	332.4	1.1
16-Dec-22	1.7	0.00633	13.25	N/A	7.0	0.2	0.00044	0.9	N/A	37.1	0.9
17-Dec-22	0.0	0.00000	0.00	0.0	0.0	0.0	0.00000	0.0	0.0	0.0	0.0
18-Dec-22	0.0	0.00000	0.00	0.0	0.0	0.0	0.00000	0.0	0.0	0.0	0.0
19-Dec-22	1.8	0.00648	14.10	24.4	109.0	0.2	0.00033	0.6	159.5	205.4	1.2
20-Dec-22	0.0	0.00000	0.00	0.0	0.0	0.0	0.00000	0.0	0.0	0.0	0.0
21-Dec-22	1.7	0.00640	13.18	22.0	94.6	0.2	0.00042	0.8	118.0	156.4	1.3
22-Dec-22	0.0	0.00000	0.00	0.0	0.0	0.0	0.00000	0.0	0.0	0.0	0.0
23-Dec-22	0.0	0.00000	0.00	0.0	0.0	0.0	0.00000	0.0	0.0	0.0	0.0
24-Dec-22	0.0	0.00000	0.00	0.0	0.0	0.0	0.00000	0.0	0.0	0.0	0.0
25-Dec-22	0.0	0.00000	0.00	0.0	0.0	0.0	0.00000	0.0	0.0	0.0	0.0
26-Dec-22	0.0	0.00000	0.00	0.0	0.0	0.0	0.00000	0.0	0.0	0.0	0.0
27-Dec-22	0.0	0.00000	0.00	0.0	0.0	0.0	0.00000	0.0	0.0	0.0	0.0
28-Dec-22	0.0	0.00000	0.00	0.0	0.0	0.0	0.00000	0.0	0.0	0.0	0.0
29-Dec-22	0.0	0.00000	0.00	0.0	0.0	0.0	0.00000	0.0	0.0	0.0	0.0
30-Dec-22	0.0	0.00000	0.00	0.0	0.0	0.0	0.00000	0.0	0.0	0.0	0.0
31-Dec-22	0.0	0.00000	0.00	0.0	0.0	0.0	0.00000	0.0	0.0	0.0	0.0
Mo. Total					424.6					731.2	
12-Mo. Total					3,175.9					5,352.4	

Notes:

Maximum 1-hr values indicate rolling 60 minute values for all but NH3.

* Less than 60 minute rolling value

Section 4.8 SU/SD Emission Limits



AQ-18 – Startup and Shutdown Emissions

The mass emission rates for each of the Gas Turbines did not exceed the limits established for startups and shutdowns during the report period of October 1 – December 31, 2022.

The limits contained in AQ-18 for mass emissions of NOx (as NO2), CO and POC (as CH4) for each startup, during each hour containing a startup, and for each shutdown are listed in the following table for reference. <u>These requirements do not apply during black start readiness</u> <u>testing, commissioning, and/or emergency operations</u>. Additionally, the startup of each Gas Turbine did not exceed 30 minutes in duration and the shutdown of each Gas Turbine did not exceed 15 minutes in duration during the report period of October 1 – December 31, 2022.

	Maximum Emissions Per Startup	Maximum Emissions During Hour Containing a Startup	Maximum Emissions Per Shutdown
Pollutant	(lb/startup)	(lb/hour)	(lb/shutdown)
NOx (as NO2)	36.4	45.1	15.1
СО	216.2	541.3	111.5
POC (as CH4)	11.9	28.5	5.4

The following tables provide a listing of the Startup and Shutdown mass emission rates of NOx, CO and POC for each Gas Turbine at Marsh Landing Generating Station during the report period of October 1 – December 31, 2022. Separate tables are provided for each Gas Turbine for all startups, for all hours containing a startup and for all shutdowns.

No black start commissioning, readiness testing or emergency operation activities occurred during the reporting period.

Unit 1 Startup Emissions 10/1/2022 – 12/31/2022											
Date	Date Time Period Minutes NOx Lbs CO Lbs POC Lbs										
10/31/2022	2007-2025	19	14.3	106.6	10.7						
11/1/2022	1048-1051	4	0.5	75.4	10.6						
11/1/2022	11/1/2022 1107-1117 11 11.8 127.0 10.6										
12/21/2022	1619-1635	17	17.5	148.5	10.7						

Unit 2 Startup Emissions 10/1/2022 – 12/31/2022											
Date Time Period Minutes NOx Lbs CO Lbs POC Lbs											
10/31/2022	2007-2018	12	12.3	117.8	8.4						
11/2/2022	1049-1058	10	14.1	137.0	8.4						
11/28/2022	1641-1651	11	13.0	127.3	8.4						
12/15/2022	1447-1456	10	12.9	126.6	8.4						
12/20/2022 0812-0821 10 15.2 163.0 8.4											
12/21/2022	1547-1556	10	14.2	131.6	8.4						

Unit 3 Startup Emissions 10/1/2022 – 12/31/2022										
Date	Time Period	Minutes	NOx Lbs	CO Lbs	POC Lbs					
10/31/2022	2007-2025	19	16.6	112.0	6.8					
11/3/2022	11/3/2022 1047-1104 18 18.1 133.3 6.7									
12/21/2022 1619-1636 18 23.9 130.7 6.8										

Unit 4 Startup Emissions 10/1/2022 – 12/31/2022											
Date Time Period Minutes NOx Lbs CO Lbs POC Lbs											
10/31/2022	2021-2031	11	10.8	111.2	6.9						
11/4/2022	1047-1057	11	13.1	130.3	6.9						
12/15/2022	0349-0401	13	15.4	160.9	6.9						
12/15/2022	1447-1456	10	7.6	119.8	6.9						
12/19/2022	1549-1606	18	17.5	158.8	6.9						
12/21/2022	1547-1559	13	13.6	117.3	6.9						

Unit 1 Emissions During Hour Containing a Startup 10/1/2022 – 12/31/2022						
Date	Time Period	Minutes	NOx Lbs	CO Lbs	POC Lbs	
10/31/2022	2007-2106	60	20.6	108.1	10.8	
11/1/2022	11/1/2022 1048-1051 4 0.5 75.4 10.6					
11/1/2022	1107-1206	60	20.5	128.2	10.8	
12/21/2022	1619-1718	60	25.5	149.9	10.9	

Unit 2 Emissions During Hour Containing a Startup 10/1/2022 – 12/31/2022						
Date	Time Period	Minutes	NOx Lbs	CO Lbs	POC Lbs	
10/31/2022	2007-2106	60	20.0	118.5	8.6	
11/2/2022	1049-1148	60	21.3	137.3	8.6	
11/28/2022	1641-1740	60	24.1	127.4	8.7	
12/15/2022	1447-1546	60	24.5	126.7	8.7	
12/20/2022	0812-0911	60	26.2	163.2	8.7	
12/21/2022	1547-1646	60	25.5	131.7	8.7	

Unit 3 Emissions During Hour Containing a Startup 10/1/2022 – 12/31/2022						
Date Time Period Minutes NOx Lbs CO Lbs POC Lbs						
10/31/2022	2007-2106	60	22.4	113.0	7.3	
11/3/2022	1047-1146	60	23.0	134.1	7.2	
12/21/2022	1619-1718	60	32.1	131.8	7.4	

Unit 4 Emissions During Hour Containing a Startup 10/1/2022 – 12/31/2022						
Date	Time Period	Minutes	NOx Lbs	CO Lbs	POC Lbs	
10/31/2022	2021-2120	60	18.5	121.8	7.0	
11/4/2022	1047-1146	60	20.4	130.9	7.0	
12/15/2022	0349-0448	60	25.2	161.6	7.1	
12/15/2022	1447-1546	60	18.2	120.0	7.1	
12/19/2022	1549-1648	60	24.4	159.5	7.1	
12/21/2022	1547-1646	60	22.0	118.0	7.1	

Unit 1 Shutdown Emissions 10/1/2022 – 12/31/2022					
Date	Time Period	Minutes	NOx Lbs	CO Lbs	POC Lbs
10/31/2022	2118-2121	4	2.1	29.9	2.8
11/2/2022	2015-2018	4	2.1	33.8	2.8
12/21/2022	2201-2205	5	2.1	43.4	2.8


Unit 2 Shutdown Emissions 10/1/2022 – 12/31/2022						
Date	Time Period	Minutes	NOx Lbs	CO Lbs	POC Lbs	
10/31/2022	2133-2136	4	2.3	29.2	4.4	
11/2/2022	2259-2302	4	2.3	36.9	4.4	
11/28/2022	2104-2107	4	2.3	37.0	4.4	
12/16/2022	0018-0021	4	2.6	37.0	4.4	
12/20/2022	1003-1006	4	2.7	37.0	4.4	
12/21/2022	2202-2205	4	2.3	36.1	4.4	

Unit 3 Shutdown Emissions 10/1/2022 – 12/31/2022						
Date	Time Period	Minutes	NOx Lbs	CO Lbs	POC Lbs	
10/31/2022	2118-2122	5	1.8	25.9	2.7	
11/4/2022	0357-0401	5	2.0	29.9	2.7	
12/21/2022	2203-2206	4	1.2	25.8	2.7	

Unit 4 Shutdown Emissions 10/1/2022 – 12/31/2022						
Date	Time Period	Minutes	NOx Lbs	CO Lbs	POC Lbs	
10/31/2022	2119-2122	4	2.0	33.0	4.5	
11/4/2022	2302-2305	4	2.2	31.4	4.5	
12/15/2022	0904-0907	4	2.4	41.4	4.5	
12/16/2022	0018-0021	4	2.3	37.5	4.5	
12/19/2022	2245-2248	4	2.4	46.6	4.5	
12/21/2022	2203-2206	4	2.1	30.2	4.5	

Detailed Records of all Startup and Shutdown emissions for each of the Gas Turbines are available upon request.

Section 4.9 Combustor Tuning Limits




AQ-19 – Combustor Tuning Limits

No online combustor tuning occurred during the October 1 – December 31, 2022 reporting period.

The hourly emission limits during a tuning event, in pounds per hour for each pollutant, are provided in the table for reference.

Pollutant	Hourly Emission Limit During Combustor Tuning Event (Pounds/Hour)	Maximum Hourly Emission During Combustor Tuning Event (Pounds/Hour)	Date/Hour
NOx	80	N/A	N/A
CO	450	N/A	N/A
POC	30	N/A	N/A

Section 4.10 Daily Combined Emission Limits including SU/SD



AQ-20 – Daily Combined Emissions Limits including SU/SD


The daily combined emissions of NOx, CO, POC's, PM-10 and SO2 from all four Gas Turbines at Marsh Landing Generating Station was less than the corresponding daily emission limit for each pollutant, in pounds per day, as recorded by the Continuous Emissions Monitoring Systems (CEMS) during the report period of October 1 – December 31, 2022. The daily combined emissions include emissions generated during gas turbine start-ups and shutdowns, <u>but</u> <u>exclude emissions generated during readiness testing for black start, commissioning and/or</u> <u>emergency operations</u>. The following table provides the maximum daily combined emission, in pounds per day for each pollutant during the report period, and the date that the maximum daily emission occurred. The corresponding daily combined emission limit, in pounds per day for each pollutant, is also provided in the table for reference.

Pollutant	Combined Daily Emission Limit (Pounds/Day)	Maximum Combined Daily Emission (Pounds/Day)	Date
NOx	2,468	435.95	11/2/2022
CO	4,858	753.84	12/21/2022
POC	476	9.42	12/21/2022
PM-10	864	126.97	12/15/2022
SO2	596	35.75	11/2/2022

No black start commissioning, readiness testing, or emergency operation activities occurred during the reporting period.

Detailed records of daily combined emissions from all four gas turbines are available upon request.

Section 4.11 Daily Combined Emission Limits including SU/SD/Tuning



AQ-21 – Daily Combined Emissions Limits including SU/SD/Tuning


No combustor tuning occurred which required operation outside of normal operating emission limits during the reporting period of October 1 – December 31, 2022.

The following table provides the daily combined emissions, in pounds per day for each pollutant, for any calendar day on which a tuning event occurred during the report period, and the date that the daily emission and tuning event occurred. <u>These limits exclude emissions</u> <u>generated during black start readiness testing, commissioning, and emergency operations.</u> The corresponding daily combined emission limit, in pounds per day for each pollutant, for any calendar day on which a tuning event occurs, is also provided in the table for reference.

Pollutant	Combined Daily Emission Limit on Days With Tuning Event (Pounds/Day)	Maximum Combined Daily Emission on Days With Tuning Event (Pounds/Day)	Date
NOx	2,941	N/A	N/A
СО	8,378	N/A	N/A
POC	693	N/A	N/A
PM-10	864	N/A	N/A
SO2	596	N/A	N/A

No black start commissioning, readiness testing, or emergency operation activities occurred during the reporting period.

Section 4.12 Yearly Combined Emission Limits including SU/SD/Tuning/Malfunctions



AQ-22 – Yearly Cumulative Combined Emission Limits


The yearly cumulative combined emissions of NOx, CO, POC, PM-10 and SO2 from all four Gas Turbines at Marsh Landing Generating Station was less than the corresponding yearly cumulative combined emission limit for each pollutant, in tons per year, as recorded by the Continuous Emissions Monitoring Systems (CEMS) during the report period of October 1 – December 31, 2022. The following table provides the yearly combined cumulative emissions, in tons per year for each pollutant, for each month during the report period. The corresponding yearly cumulative combined emission limit, in tons per year for each pollutant, is also provided in the table for reference. <u>These limits exclude emissions generated during black start</u> <u>readiness testing, commissioning, and/or black start emergency operations.</u>

Month/Year	Cumulative Combined Emissions During Consecutive Twelve-Month Period (Tons/Year)					
	NOx	NOx CO POC PM-10 SO2				
Emission Limit	78.57	138.57	14.21	31.54	4.94	
October/2022	5.38	9.46	0.14	1.76	0.43	
November/2022	5.27	9.43	0.12	1.73	0.43	
December/2022	5.76	10.40	0.13	1.88	0.46	

No black start commissioning, readiness testing, or emergency operation activities occurred during the reporting period.

Detailed records of yearly cumulative combined emissions from all four gas turbines during any consecutive twelve-month period are available upon request.

Section 4.13 Yearly Max Projected Toxic Emission Rates




AQ-23 – Yearly Maximum Projected Toxic Emission Rates

The maximum projected annual toxic air contaminant emissions from Marsh Landing Generating Station were calculated using the emission rates determined by the most recent (November 2021) source testing and the maximum permitted combined heat input for the facility of 13,994,976 MMBtu/year. The following table provides the calculated projected values of the annual toxic air contaminant combined emissions, in pounds per year along with the corresponding limits.

Toxic Air Contaminant	Projected Annual Emissions (Pounds/Year)	Limit (Pounds/Year)*
Formaldehyde	1817	<u>8,459</u>
Benzene	54	<u>205</u>
PAH's	0.30	<u>2.00</u>

Detailed records of the source test data are available upon request.

Section 4.14 Calculated Sulfuric Acid Mist Emission Rate



AQ-31 – Calculated Sulfuric Acid Mist Emission Rate


The Sulfuric Acid Mist (SAM) emission rate was calculated using the cumulative 12-month total heat input for all four Gas Turbines and the highest emission factor determined from any Sulfuric Acid Mist source testing (0.0013 lb/MMBtu from April, 2014 source testing). The calculated cumulative 12-month SAM mass emission rate is listed in the table below for each month during the report period of October 1 – December 31, 2022.

Month/Year	Combined Cumulative 12- month Heat Input Rate (MMBtu/Year)	Combined Cumulative 12- month SAM Emission Rate (Tons/Year)
October/2022	1,484,553.5	1.0
November/2022	1,467,741.6	1.0
December/2022	1,586,029.0	1.0

The maximum calculated cumulative 12-month SAM mass emission rate during the report period of October 1 – December 31, 2022, was <u>1.0 tons</u>. Since the maximum calculated cumulative 12-month SAM mass emission rate was less than the limit of 7.0 tons in a consecutive 12-month period, the requirement to utilize air dispersion modeling to determine the impact of the sulfuric acid mist emissions was not triggered.

Detailed records of the calculated sulfuric acid mist emissions are available upon request.

Section 4.15 Yearly Combined Sulfuric Acid Mist Emissions




AQ-33 – Yearly Combined Sulfuric Acid Mist Emissions

The calculated cumulative Sulfuric Acid Mist emissions from all four Gas Turbines at Marsh Landing Generating Station was less than 7 tons in any consecutive 12-month period during the report period of October 1 – December 31, 2022. The Sulfuric Acid Mist (SAM) emission rate was calculated using the cumulative 12-month heat input for all four Gas Turbines and the highest emission factor determined from any Sulfuric Acid Mist source testing (0.0013 lb/MMBtu, from April, 2014 source testing). The calculated cumulative 12-month SAM mass emission rate is listed in the table below for each month during the report period October 1 – December 31, 2022.

Month/Year	Combined Cumulative Yearly Heat Input Rate (MMBtu/Year)	Combined Cumulative Yearly Sulfuric Acid Mist Emissions (tons/Year)
Emission Limit	N/A	7.0
October/2022	1,484,553.5	1.0
November/2022	1,467,741.6	1.0
December/2022	1,586,029.0	1.0

Detailed records of the calculated sulfuric acid mist emissions are available upon request.

Section 4.16 Air District Reports and Notifications



AQ-35 – Air District Reports and Notifications

All reports and notifications for Marsh Landing Generating Station that are required by District Rules or Regulations, or by Federal Regulations were submitted in accordance with all specified procedures and time limits during the report period of October 1 – December 31, 2022. The following reports and notifications were submitted for Marsh Landing Generating Station during this reporting period:

Monthly CEMS Report Submittals

- 1. Monthly CEM Report for September 2022.
- 2. Monthly CEM Report for October 2022.
- 3. Monthly CEM Report for November 2022.

Monitor Breakdown Report Submittals

No breakdown reports were submitted during Fourth Quarter 2022.

Emission Excess Report Submittals

No excess emissions reports were submitted during Fourth Quarter 2022.

Equipment Breakdown Report Submittals

No equipment breakdown reports were submitted during Fourth Quarter 2022.

Quarterly Emissions Data Report Submittals – submitted electronically to USEPA

- 1. Unit 1 Quarterly Emissions Data Report for QTR 3-2022.
- 2. Unit 2 Quarterly Emissions Data Report for QTR 3-2022.
- 3. Unit 3 Quarterly Emissions Data Report for QTR 3-2022.
- 4. Unit 4 Quarterly Emissions Data Report for QTR 3-2022.

Other Emissions Report Submittals


1. Units 1 through 4 Source Test Reports NST-7823, 7824, 7825, and 7826 were submitted on December 20, 2022

Agency Notifications

EPA and BAAQMD notifications for November 2022 RATA testing was submitted October 14, 2022.

Copies of all reports and notifications listed above, or Feedback Reports for electronic submittals are available upon request.

Section 4.17 Air Permit Violation Reports




AQ-37 – Permit Condition Violation Notifications

During the report period of October 1 – December 31, 2022, no permit condition violations occurred or were reported for Marsh Landing Generating Station.

	Notifications of Air Permit Violations 10/1/2022 – 12/31/2022						
Date of Violation							
None							

Section 4.18 CEMS Audit Results



AQ-40 - CEMS Audits

As required under 40 CFR Part 75, quarterly reports are prepared and submitted to the USEPA for each unit at Marsh Landing Generating Station. The quarterly reports are submitted electronically to the USEPA via the EPA's Emission Collection and Monitoring Plan System (ECMPS) Client Tool.

As part of the process to prepare the quarterly reports for submittal to the USEPA, the reports must undergo an extensive evaluation process using the ECMPS Client Tool that checks the report data for errors and conformance with the continuous emission monitoring requirements of 40 CFR Part 75. The following report files must be evaluated and found to be free of all errors prior to submittal to and acceptance by the USEPA:

- Emissions Data Files
- Monitoring Plan Files
- Quality Assurance and Certification Test Files
- QA Certification Event Files
- Test Extensions and Exemptions Files


As these report files are evaluated by the ECMPS Client Tool, the following checks are performed to determine compliance with the requirements of 40 CFR Part 75:

- Hourly Data Validity
- Proper application of Missing Data Substitution values and related calculations
- Results of all On-line Calibration Error Tests and Calibration status of parameters
- Results of all QA and Certification Tests and QA status of parameters
- Accuracy of all calculated parameters
- Proper application Of Bias Adjustment Factor

After the quarterly report is determined to be free of errors, the report can then be submitted electronically to the USEPA. After successful submittal of the quarterly reports, a Feedback Report is returned by the EPA indicating that the report was accepted with no errors and was therefore, in compliance with the requirements of 40 CFR Part 75.

Copies of the EPA Quarterly Emissions Reports for each unit at Marsh Landing Generating Station covering the reporting period October 1 – December 31, 2022 are available upon request.

Section 4.19 Daily Combined Emission Limits For Black Start Readiness Testing And Emergency Operations



AQ-44 – Daily Combined Emissions Limits for Black Start Readiness Testing and Emergency Operations

No black start readiness testing or emergency operations occurred during the reporting period of October 1 – December 31, 2022.

The following table provides the maximum daily combined emissions for Units 3 and 4, in pounds per day for each pollutant, for days in which black start readiness testing or emergency operations occurred during the report period, and the date that the daily emission and black start operations event occurred. These emissions exclude normal operating emissions on Units 1 through 4. The corresponding daily combined emission limits, in pounds per day for each pollutant, for any calendar day on which a black start operations event occurs, are also provided in the table for reference.

Pollutant	Combined Daily Emissions Limit on Days With Black Start Readiness Testing and Emergency Operation (Pounds/Day)	Maximum Combined Daily Emission on Days With Readiness Testing and Emergency Operation (Pounds/Day)	Date
NOx	8,048	N/A	N/A
СО	100,673	N/A	N/A
POC	7,422	N/A	N/A
PM-10	255	N/A	N/A
SO2	174	N/A	N/A

Section 4.20 Annual Combined Emission Limits For Black Start Readiness Testing Operations



AQ-45 – Annual Combined Emissions Limits for Black Start Readiness Testing Operations

No black start readiness testing operations occurred during the reporting period of October 1 – December 31, 2022.

The following table provides the combined emissions from Units 3 and 4, in pounds per year for each pollutant associated with black start readiness testing operations occurring during the report period. These emissions exclude normal operating emissions. The corresponding annual combined emission limits, in pounds per year for each pollutant, are also provided in the table for reference.

Annual Emissions From Black Start Readiness Testing Operations 10/1/2022 – 12/31/2022					
Month/YearNOx LimitCO LimitPOC LimitPM-10 LimitSO2 Limit414 lb/yr12,936 lb/yr1,011 lb/yr15 lb/yr10 lb/yr					
October/2022	N/A	N/A	N/A	N/A	N/A
November/2022	N/A	N/A	N/A	N/A	N/A
December/2022	N/A	N/A	N/A	N/A	N/A

Section 4.21 Annual Combined Emission Limits For Black Start Emergency Operations




AQ-46 – Annual Combined Emissions Limits for Black Start Readiness Testing and Emergency Operations

No black start emergency operations occurred during the reporting period of October 1 – December 31, 2022.

The following table provides the monthly combined emissions from Units 3 and 4, in pounds per year for each pollutant associated with black start readiness testing and emergency operations occurring during the report period. These emissions exclude normal operating emissions. The corresponding annual combined emission limits, in pounds per year for each pollutant, are also provided in the table for reference.

Annual Emissions From Black Start Readiness Testing and Emergency Operations 10/1/2022 – 12/31/2022					
Month/Year	NOx Limit 16,283 lb/yr	CO Limit 212,725 lb/yr	POC Limit 15,750 lb/yr	PM-10 Limit 518 lb/yr	SO2 Limit 354 lb/yr
October/2022	N/A	N/A	N/A	N/A	N/A
November/2022	N/A	N/A	N/A	N/A	N/A
December/2022	N/A	N/A	N/A	N/A	N/A

Section 4.22 Black Start Emissions And Offsets Accounting



AQ-47 – Black Start Emissions and Offsets Accounting


In the event that total emissions from commissioning activities, readiness testing for black start capability, and black start emergency operations exceed (a) \cdot 16,283 pounds of NOx and/or (b) 15,750 pounds of POC during any 12-month period that includes commissioning activities, the owner/operator shall submit additional offset credits for the excess emissions according to the procedures set forth in District Regulation 2-2-302.1 through 302.4.

The following table provides the combined emissions from Units 3 and 4, in pounds per year for each pollutant associated with black start emergency operations occurring during the report period. These emissions exclude normal operating emissions. The corresponding annual combined emission limit, in pounds per year for each pollutant, is also provided in the table for reference.

Annual Emissions From All Black Start Emergency Operations 10/1/2022 – 12/31/2022				
Month/YearNOx LimitPOC Limit16,283 lb/yr15,750 lb/yr				
October/2022	N/A	N/A		
November/2022 N/A N/A				
December/2022	N/A	N/A		

No black start emergency operations occurred during the reporting period of October 1 – December 31, 2022, and no offset credits have been surrendered.

Section 4.23 Diesel Engine Hours for Reliability-Related Testing



AQ-48 – Diesel Engine Hours for Reliability-Related Testing

The Emergency Standby Diesel Generator (S-7) operated for a total of 26.0 hours and the Emergency Standby Diesel Fire Pump (S-8) operated for 26.32 hours during calendar year 2022 for the purpose of reliability-related testing at Marsh Landing Generating Station and are therefore in compliance with the limit of 50 hours per year for each engine.

The hours that the Emergency Standby Diesel Generator (S-7) and the Emergency Standby Diesel Fire Pump Engine (S-8) were operated for reliability-related testing are provided in the following table for both the current report period of October 1 – December 31, and for the 2022 calendar year.

Diesel Engine Source	Hours Operated for Reliability-Related Testing 10/1/2022 – 12/31/2022	Hours Operated for Reliability-Related Testing Calendar Year 2022
Emergency Standby Diesel Generator (S-7)	6.4	26.0
Emergency Standby Diesel Fire Pump Engine (S-8)	6.47	26.32


Section 4.24 Limitations for Operation of Diesel Engine



AQ-49 – Limitations for Operation of Diesel Engine

During the current report period of October 1 – December 31, 2022, the Emergency Standby Diesel Generator (S-7) at Marsh Landing Generating Station operated for a total of 6.4 hours solely for the purpose of reliability-related testing, and the Emergency Standby Diesel Fire Pump Engine (S-8) operated for a total of 6.47 hours for reliability-related testing. Neither the Emergency Standby Diesel Generator, nor the Emergency Standby Diesel Fire Pump Engine operated during the report period for the purpose of mitigating an emergency condition or to demonstrate compliance with a District, State or Federal emission limit. Therefore, the Emergency Standby Diesel Generator (S-7) and the Emergency Standby Diesel Fire Pump Engine (S-8) at Marsh Landing Generating Station operated in compliance with the requirements of Condition of Certification AQ-49 during the current report period of October 1 – December 31, 2022.

Section 5.0 Compliance Matrix



			Mirant Marsh Landing CEC Compliance Matrix Based on CEC Final Decision 08 - AFC - 03	Color Code Key	Pre-Const	Construction	Commiss.	Operations	To CEC or Agency	Approved by CEC							
Sort	Code	Cond. #	Description of Project Owner's Responsibilities	Verification/Action/Submittel Required by Project Owner	Timeframe	Date Due to CEC CPM	Lead Party	Date sent to CEC, CBO or agency	CEC Log # and Status	Comments	Date Submitted to GenOn	Date sent to CEC, CBO or agency2	Approved	СРМ	сво	Other	Responsible Party
PC-1	<u>04</u>	<u>1-5C1</u>	Designate and retain an on-site AQCMM who shall be responsible for directing and documenting compliance with conditions AQ-SC3, AQ-SC4 and AQ-SC5 for the entire project tais and insert facility construction. The on-site AQCMM may delegate responsibilities to one or more AQCMM delegates.	Submit to the CPM for approval the name, resume, qualifications, and contact information for the on-site AOCMM and all AOCMM delegates. The AOCMM and all delegates must be approved by the CPM before the start of ground disturbance.	60 days prior to the start of ground disturbance	1/24/11	GenOn	9/13/2010 Submittal 001	2010-1172	Approved 9/23/2010 Resume for Stephen Erickson submitted 8/15/2012 Submittal 116		9/13/2010 Resume for Stephen Erickson submitted 8/15/2012	Approved 9/23/2010 by email (On File) from CEC: J. Caswell				Stephen L. Erickson
PC-1	<u>PA</u>	<u>)-SC2</u>	Provide, for approval, an AQCMP that details the steps to be taken and the reporting requirements necessary to ensure compliance with conditions of certification AQ-SC3, AQ-SC4 and AQ-SC5.	Submit the AQCMP to the CPM for approval. The CPM will notify the project owner of any necessary modifications to the plan within 30 days from the date of receipt. The AQCMP must be approved by the CPM before the start of ground disturbance.	60 days prior to the start of any ground disturbance	1/24/11	GenOn	9/21/2010 Submittal 002	2010-1220	Approved 10/06/10		9/21/10	Approved 06/10/2010 by email (On File) from CEC: J. Caswell				Stephen L. Erickson
CONS	Ā	<u>1:5C3</u>	The AQCMM shall submit documentation to the CPM in each monthly compliance report (MCR) that demonstrates compliance with mitigation measures a through m. for purposes of preventing all lugitive dust plumes from leaving the project site and linear facility routes. Any deviation from the following mitigation measures shall require prior CPM.	The project owner shall include in the MCR (1) a summary of all actions taken to maintain compliance with this condition; (2) copies of any compliants filled with the air district in relation to project construction; and (3) any other documentation deemed necessary by the CPM and ADCMM to verify compliance with this condition. Such information may be provided via electronic format or disk at the project owner's discretion.	Monthly	Include in MCR	GenOn					Monthly 10th Busness day of each month	Currently No noted Issues with any Monthly report			aqemm	Stephen L. Erickson
CONS	ΩA	<u>2-5C4</u>	The AQCMM or an AQCMM delegate shall monitor all construction activities for visible dust plumes. Observations of visible dust plumes with the potential to be transported of the project site, 200 bet beyond the certaine of the construction of linear facilities, or within 100 feet upwind of any regularly occupied structures not owned by the project owner indicate that existing mitigation measures are not providing effective mitigation. The AQCMM or delegate shall then implement the following procedures for additional mitigation measures in the event that such visible dust plumes are observed.	The AQCMP shall include a section detailing how additional mitigation measures will be accomplished within the specified time limits.	Monthly	Include in MCR	GenOn					Monthly 10th Busness day of each month	Currently No noted Issues with any Monthly report				Stephen L. Erickson
CONS	DA	<u>1-5C5</u>	The AQCMM shall submit to the CPM, in the MCR, a construction mitigation report that demonstrates compliance with mitigation measures a, through 1 for pupposes of controlling dised construction related emissions. Any deviation from the following mitigation measures shall require prior CPM notification and approval.	The project owner shall include in the MCR-(1) a summary of all actions taken to maintain compliance with this condition; (2) a list of all heavy equipment used on site during that month, including the owner of that equipment and a letter from each owner indicating that the equipment has been properly maintaind; and (3) any other documentation deemed necessary by the CPM and AQCMM to verify compliance with this condition. Such information may be provided via electronic format or disk at the project owner's discretion.	Monthly	Include in MCR	GenOn	Jan 19, 2012 Submittal 086				Monthly 10th Busness day of each month	issues with any Monthly				Stephen L. Erickson
CONS	<u>A0</u>	<u>1-5C6</u>	The project owner shall submit to the CPM for review and approval any modification proposed by the project owner to any project air permit. The project owner shall submit to the CPM any modification to any permit progeod by the District or U.S. EPA, and any revised permit issued by the District or U.S. EPA, for the project.	submit any proposed air permit modification to the CPM within five working days of either: 1) submittle by the project owner to an agency, or 2) receipt of proposed modifications from an agency. The project owner shall submit all modified air permits to the CPM within 15 days of receipt.	Within 5 working days of its submittal	Include in MCR	GenOn					Monthly 10th Busness day of each month					Tom Bertolini
PC-2	Ag	<u>1-SC7</u>	Provide emission reductions in the form of offests or emission reduction crudits (ERCs) in the quantities of at least 78.83 tons per year (tp) NOx, 14.23 (py VOC, 31.57 (py PMI), and 4.96 (py SOx emissions. The project owner shall demonstrate that the reductions are provided in the form equired by the Box. New encode the test is the reduction are provided in the form equired by the Box. New encode the test of the second second second second second second encode Box Area. Air Duality Management District Certificate Namiser 756, 831, 553, and 184, or another list, as allowed by this condition. If additional ERCs are submitted, the project owner shall submit a modified list including the additional ERCs to the CPM. The project owner shall negated CPM approval for any substitutions, modifications, or additions to the listed credits.	Submit to the CPM records showing that the project's offset requirements have been met pror to initiating construction. If the CPM sparses a substitution conditication beind at CPCs, the CPM shall first statement of the approval with the project once and the Energy Commission docket. The CPM shall minima an updated list of approved ERCs for the project.	Prior to Initiating Construction	4/1/13	GenOn	10/13/2010 Submittal 006	2010-1361	Approved 10/29/2010	10/13/2010	10/13/2010	CEC Acceptance 11/01/2010 per email from J Caswell (On File) and Additional verifications per acceptance of section 4.0 of MCR No. 14				Peter Landreth
COMM &OPS	s <u>aq</u>	<u>1-SC8</u>	Submit to the CPM quarterly operation reports that include operational and emissions information as necessary to demonstrate compliance with the conditions of certification. The quarterly operation report shall specifically note or highlight incluences of noncompliance.	Submit quarterly operation reports to the CPM and APCO no later than 30 days following the end of each calendar quarter. This information shall be maintained on site for a minimum of five years and shall be provided to the CPM and District personnel upon request.	Quarterly	30 days after end of quarter	NRG										Scott Seipel
СОММ	DA	<u>1-5C9</u>	The facility shall be operated such that simultaneous commissioning of no more than two combustion turbines will occur without abatement of nitrogen oxide and CO emissions by its SCR system and oxidation catalyst system. Operation of a combustion turbine during commissioning without abatement shall be limited to discrete commissioning activities that can only be properly executed without the SCR or Oxidation Catalyst Systems fully genetionial.	submit a monthly compliance report to the CPM during the commissioning period demonstrating compliance with this condition.	Monthly	Include in MCR	KIEWIT					Monthly 10th Busness day of each month	issues with any Monthly				Doug King
СОММ			Minimize emissions of carbon monoxide and nitrogen oxides from Gas Turbines to the maximum extent possible during the commissioning period.	A summary of significant operation and maintenance events and monitoring records required shall be included in the quarterly operation report (AQSC8).	Quarterly	30 days after end of quarter	GenOn										Tom Bertolini
СОММ	AG		At the earliest feasible opportunity in accordance with the recommendations of the equipment manufacturers and the construction contractor, shall une the 5-1, 5-2, S-3 and S-4 Gas Turbines combustors to minimize the emissions of carbon monoxide and nitrogen oxides.	A summary of significant operation and maintenance events and monitoring records required shall be included in the quarterly operation report (AQSC8).	Quarterly	30 days after end of quarter	K & N							СРМ		AQMD	Tom Bertolini
СОММ	<u>vo</u>	<u>13</u>	At the earliest feasible opportunity in accordance with the recommendations of the equipment manufactures and the construction contractor, install, adjust, and operate the A_1 , A_3 , A_5 and A^* Outdanio Catalysta and A_2 , A_4 , A_6 and A^* SCR Systems to minimize the emissions of carbon monoxide and nitrogen oxides from S-1, S-2, S-3, and S-4 Gas Turbines. (Basic: BACT, Regulation 2, Rule 2, Section 409)	A summary of significant operation and maintenance events and monitoring records required shall be included in the quarterly operation report (AQSC8).	Quarterly	30 days after end of quarter	K&G									AQMD	Doug King Randy Dixon

		Mirant Marsh Landing CEE Compliance Matrix Based on CEC Final Decision 08 - AFC -03	Color Code Key	: Pre-Const	Construction	Commiss.	Operations	To CEC or Agency	Approved by CEC							
Sort Code	Cond. #	Description of Project Owner's Responsibilities	Verification/Action/Submittal Required by Project Owner	Timeframe	Date Due to CEC CPM	Lead Party	Date sent to CEC, CBO or agency	CEC Log # and Status	Comments	Date Submitted to GenOn	Date sent to CEC, CBO or agency2	Approved	СРМ	СВО	Other	Responsible Party
СОММ	<u>AQ-4</u>	Submit a plan to the District Engineering Division and the CEC CPM, describing the procedures to be followed during the commissioning of the gas turbines. The plan shall include a description of each commissioning activity, the articipated duration of each activity in hours, and the purpose of the activity. The activities described shall include, but not be limited to, the turbing of the Dy-Low-Nox combustors, the installation and operation of the required emission control systems, the installation, califortian, and testing of the CO and NOx continuous emission monitors, and any activities requiring the fing of the GT without abatement by the respective oxidiation catalysis and occ SCR systems. Do not fire any of the Gas Turbines comer than 28 days after the District receives the commissioning plan.	Submit a commissioning plan to the CPM and APCO for approval at least four weeks proor to first firing of the gas turbine describing the procedures to be followed during the commissioning period and the anticipated duration of each commissioning activity.	Four weeks prior to first firing of GT during Commissioning	10/14/12	KIEWIT	10/17/12 Submittal 135								AQMD	Doug King
COMM	<u>AQ-5</u>	During the commissioning period, shall demonstrate compliance with AO-7, AO- 08, AO-98, and AO-10 through the use of properly operated and mainteined commous unsigned monotions and delia recorders for the following parameters and emission concentrations film (hours, lust flow rates, stark gas introgen oxide mission concentrations, take gas carbon monoide emission concentrations, stark gas oxygen concentrations. The monitored parameters shall be recorded at least once avery 15 minutes (excluding normal calification periods to viten the monitored source) is not in operation for the Gas Turbines (S-1, S-2, S-3, and S- 1). The owner/operator shall use Bhierich-approved motivated for each clock heat input rates, introgen docide mass emission rates, carbon monoide anse semission trates, and NO/2 and CO emission concentrations. summarized for each clock hour and each calender day. The owner/operator shall retain records on shall for a District personnel upon request. (Basis: Regulation 2, Rule 2, Section 419)	Submit to the CPM and APCO for approval the commissioning plan as required in AQ-4.	Four weeks prior to first firing of GT during Commissioning	10/14/12	KIEWIT	10/17/12 Submittal 135								AQMD	Doug King
CONS	<u>AQ-6</u>	Install, calibrate, and operate the District-approved continuous monitors specified in AO-5 prior to first firing of the Gas Turbines (5-1, 5-2, S-3 and 5-4). After first firing of the turbines, the owner/operator shall adjust the detection range of these continuous emission monitors as necessary to accurately measure the resulting range of OD and NOX emission constraintons. The type, specifications, and location of these monitors thal be subject to District review and approval. (Basis: Regulation 2, Rule 2, Section 419)	make the site available for inspection by representatives of the District, ARB, and the Commission upon request. A summary of significant operation and maintenance events and monitoring records required shall be included in the quarterly operation report.	As Required	As required	KIEWIT			Reports submitted quarterly.							Doug King
COMM	<u>AQ-7</u>	Do not fire. Gas Turbine without abatement of nitrogen oxide emissions by the corresponding SCR System and/or abatement of carbon monoxide emissions by the he corresponding Oxidation. Catalyst for more than 22 Dunus each during the commissioning posido. The owner(operator shall operate the facility such that simultaneous consistencing of nome than 'tops and burbines will accour without distitution catalystems. Such operation of any Gas Turbine without abatement shall be limited to discribe commissioning activities that can only be properly executed without the SCR system and/or oxidation catalyst in place. Upon completion of these activities, provide written notice to the Datrict Engineering and Enforcement Divisions and the unused balance of the 232 firing hours without abatement tail engine.	Submit to the CPM and APCO for approval the commissioning plan as required in AQ-A. summary of significant operation and maintenance events and monitoring records required shall be included in the quarterly operation report (AQ-SC8).	Four weeks prior to first firing of GT during Commissioning	10/14/12	KIEWIT	10/17/12 Submittal 135		Awaiting Approval Per BAAQMD						AQMD	Doug King
OPS	<u>AQ-8</u>	Total mass emissions of nitrogen oxides, cabon monoide, presureor organic compounds, PM10, and sulfur dioxide that are emitted by the Gas Turbines (S-1, S-2, S-3, and S-4) during the commissioning period shall accrue towards the consecutive twelve-month emission limitations specified in AQ-22.	A summary of significant operation and maintenance events and monitoring records required shall be included in the quarterly operation report (AQSC8).	Quarterly	30 days after end of quarter	NRG			Reports submitted quarterly.						AQMD	Scott Seipel
OPS	<u>AQ-9</u>	Shall not operate the Gas Turbines (S-1, S-2, S-3, and S-4) in a manner such that the pollutant emissions from each gas turbine will exceed the following limits during the commissioning period. These emissions instal include emissions resulting from the start-up and shutdown of the Gas Turbines (S-1, S-2, S-3, S-4). NoVs (sa NO3 3: 005 punds per calendar day 188 pounds per Kour. CO 33.922 pounds per calendar day 2.405 pounds per thur. POC (sa CH4) 2.008 pounds per calendar day. PM10 235 pounds per calendar day. SO2 149 pounds per calendar day.	A summary of significant operation and maintenance events and monitoring records required shall be included in the quarterly operation report (AQSC8).	Quarterly	30 days after end of quarter	NRG			Reports submitted quarterly.						AQMD	Scott Seipel
COMM	<u>AQ-10</u>	Within 90 days after startup of each turbine, the Owner/Operator shall conduct Diatrica and CEG approved source tests for that turbine to determine compliance with the mession limitations specified in 24-17. The source tests shall determine NOx, CO, and POG emissions during start-up and shutdown etherne is accurate the turbine of urbiner analysis. The source tests shall determine NOx, CO, and POG emissions during start-up and shutdown etherne is accurate for the presence of urbiner analysis. The source tests shall include a minimum of three start-up and three shutdown provids. Thely working days before the execution of the source tests. Ho Overe/Operator shall submit to the District and the CEC Compliance Program Manager (CPM) a detailed source test plan designed to statistly the requirements of this Part. The District and the CEC CPM will notify the Ower/Operator of any necessary modifications to the plant within 20 working days of necepit of the plant; otherwise, the plant shall be deemed approved. The Owner/Operator shall incorporate test plant design source testing that engines that limits the District and the CEC CPM within 60 working days point to the planted source testing data. The avent-Operator shall aubmit the source testing add segas. Resplantor, 20, Reiz 2, Section 149.	Submit to the CPM and APCO for approval the commissioning plan as required in AG-4.	Thirty working days before the execution of the source tests	10/14/12	KIEWIT	10/17/12 CEC Submittal 135 Paraned Source Testing dates. 225/13 CEC Submittal 151 Update of planed Source Testing dates. 6/25/13 CEC Submittal 162 Source Test Report Submittal 64								ADMD	Doug King
OPS	<u>AQ-11</u>	Fire the Gas Turbines (S-1, S-2, S-3, and S-4) exclusively on PUC-regulated natural gas with a maximum sulfur content of 1 grain per 100 standard cubic feet. To demonstrate compliance with this limit, the operator of S-1, S-2, S-3 and S-4 shall sample and analyze the gas from each supply source at least monthly to determine the suffur content of the gas. PG&Es monthly sulfur data may be used provided that such data can be demonstrated to be representative of the gas detivered to the MLCS.	The result of the natural gas fuel sulfur monitoring data and other fuel sulfur content source data shall be submitted to the District and CPM in the quarterly operation report (AQ-SCB).	Quarterly	30 days after end of quarter	NRG			Reports submitted quarterly.							Scott Seipel

		Mirant Marsh Landing CEC Compliance Matrix Based on CEC Final Decision 08 - AFC -03	Color Code Key	Pre-Const	Construction	Commiss.	Operations	To CEC or Agency	Approved by CEC							
Sort Code	Cond. #	Description of Project Owner's Responsibilities	Verification/Action/Submittel Required by Project Owner	Timeframe	Date Due to CEC CPM	Lead Party	Date sent to CEC, CBO or agency	CEC Log # and Status	Comments	Date Submitted to GenOn	Date sent to CEC, CBO or agency2	Approved	СРМ	сво	Other	Responsible Party
OPS	AQ-12	Do not operate the units such that the heat input rate to each Gas Turbine (S-1, S- 2, S-3, and S-4) exceeds 2,202 MMBtu (HHV) per hour.	A summary of significant operation and maintenance events and monitoring records required shall be included in the quarterly operation report.	Quarterly	30 days after end of quarter	NRG			Reports submitted quarterly.							Scott Seipel
OPS	<u>AQ-13</u>	Do not operate the units such that the heat input rate to each Gas Turbine (S-1, S- 2, S-3, and S-4) exceeds 52,848 MMBtu (HHV) per day.	A summary of significant operation and maintenance events and monitoring records required shall be included in the quarterly operation report.	Quarterly	30 days after end of quarter	NRG			Reports submitted quarterly.							Scott Seipel
OPS	<u>AQ-14</u>	The owner/operator shall not operate the units such that the combined cumulative heat input rate for the Gas Turbines (S-1, S-2, S-3, apd S-4) acceeds 13,994.976 MBtu (H+V) or year but excluding heat input rate during readmines testing for black start capability, commissioning activities for black start capability, and black start emergency operations.	A summary of significant operation and maintenance events and	Quarterly	30 days after end of quarter	NRG			Reports submitted quarterly.						Amended February 2019	Scott Seipel
OPS	<u>AQ-15</u>	The owner operator shall not operate S-1, S-2, S-3, and S-4 such that the combined hours for all four units exceeds 7.008 hours per year decluding operations necessary for maintenance, tuning, testing, <u>readiness testing for</u> <u>black start capability</u> , commissioning activities for black start capability, and black start emergency operations).	A summary of significant operation and maintenance events and monitoring records required shall be included in the quarterly operation report (AQSC8).	Quarterly	30 days after end of quarter	NRG			Reports submitted quarterly.						Amended February 2019	Scott Seipel
OPS	<u>AQ-16</u>	Ensure that the each Gas Turbine (S-1, S-2, S-3, S-4) is abated by the property operated and properly maintained Selective Catalytic Reduction (SCR) System A. 2, A.4, A & A & A & and Oxidation Catalytic System A.1, A-3, A-5, A & A & Methewer fuel is combusted at those sources and the corresponding SCR catalyts bed (A-2, A, 4, 4, d & A & A).	Make the site available for inspection by representatives of the District, ARB, and the Commission upon request. A summary of significant operation and maintenance events and monitoring records required shall be included in the quarterly operation report (AQ-SC8).	As Required	As required	NRG			Reports submitted quarterly.							Scott Seipel
OPS	<u>AQ-17</u>	Normal Operations Emissions Limits The owner/operator shall ensure that the Gas Turbines (5.1-5.2-5.3-Comply with requirements (a) through (i). Requirements (a) through (i) do not apply during gas turbine start-ups, combustor turuing operations, shutdowns, cardinase testing for black start capability, commissioning activities for black start capability, or black start amergency operations."	A summary of significant operation and maintenance events and monitoring records required shall be included in the quarterly operation report.	Quarterly	30 days after end of quarter	NRG			Reports submitted quarterly.						Amended February 2019	Scott Seipel
OPS	<u>AQ-18</u>	Summary: Startup/Shutdown Limits: "The owner/operator shail ensure that the regulated air poliutant mass emission rates from each of the Gas Turbines C-1, S-2, S-3, and S-1 during a start-up or shutdom does not exceed the limits established below. Startups shall not exceed 30 minutes. Shutdowns shall not exceed 15 minutes. These requirements do not apply during readiness testing for black start Capability, commissioning activities for black start capability, or black start emergency operations.	A summary of significant operation and maintenance events and monitoring records required shall be included in the quarterly operation report (AQSC8).	Quarterly	30 days after end of quarter	NRG			Reports submitted quarterly.						Amended May 21, 2021	Scott Seipel
OPS	<u>AQ-19</u>	Do not perform combustor tuning on each Gas Turbine (S-1, S-2, S-3, or S-4) more than twice every consecutive 12 month period. Combustor tuning shall only be performed on ore gas turbine period and the period competant shall not fully the District no tater than seven days piror to combustor tuning activity. The emissions during combustor tuning from each gas turbine shall not exceed the limits established below.NOx (as NO2):80, CO-450, POC (as CH4):30	notify both the District and CPM at least 7 days prior to the combustor turning. A summary of significant operation and maintenance events and monitoring records required shall be included in the quarterly operation report (AQ-SC8) This does not include Initial Construction Turnings	7 days prior to combustor tuning	11/1/12	NRG			Reporting on as needed basis.						AQMD	Scott Selpel
OPS	<u>AQ-20</u>	Do not allow total combined emissions from the Gas Turbines (5-1, 52, 53, and 5-4), including emissions generated during reachines attru-pa, and shutdowns, <u>but excluding emissions generated during readiness testing for black start</u> . <u>capability, commissioning activities for black start</u> capability, commissioning activities for black start duy (except for days during which combiast turing events accur: (a), 2468 pounds of NOx (as NO2) per day (Basis: Comulative Increase) (b), 468 pounds of NOx (as NO2) per day (Basis: Comulative Increase) duy (Basis: Comulative Increase) (b) 566 pounds of 202 per day (Basis: Cumulative Increase) (b) 566 pounds of CO2 per day (Basis: Cumulative Increase)	A summary of significant operation and maintenance events and monitoring records required shall be included in the quarterly operation report (AQSCD).	Quarterly	30 days after end of quarter	NRG			Reports submitted quarterly.						Ameneded February_ 2019	Scott Selpel
OPS	<u>AQ-21</u>	Do not allow cumulative combined emissions from the Gas Turbines (S-1, S-2, S- 3, and S-4), including emissions generated during gas turbine start-ups, combustor thung, shutdowns, and malhunclins, <u>but excluding emissions</u> generated during readiness testing for black start capability, commissioning activities for black start capability, and black start <u>emergency operations</u> , to exceed the following limits during any consecutive twelve-morth period; (a) 2,44 pounds d NO2 (set RO2) per day (Basis: Cumulative Increase) (b) 8,378 pounds d KO2 (set RO2) per day (Basis: Cumulative Increase) (d) 683 pounds d POC (set RO3) per day (Basis: Cumulative Increase)(d) 684 pounds d PMI0 per day (Basis: Cumulative Increase)(d) 964 pounds d SO2 per day (Basis: Cumulative Increase) pounds d SO2 per day (Basis: Cumulative Increase)	A summary of significant operation and maintenance events and monitoring records required shall be included in the quarterly operation report (AQSCB).	Quarterly	30 days after end of quarter	NRG			Reports submitted quarterly.						Ameneded February. 2019	Scott Seipel
OPS	AQ-22	not allow cumulative combined emissions from the Gas Turbines (S-1, S-2, S-3, and S-4), including emissions generated during gas turbine start-ups, combustor turing, shutdows, and malinuchins. Suit excluding emissions generated, during readiness testing for black start canability, commissioning achilities, for black start capability, and black start emersency operations, to exceed the following limits during any consecutive twelw-month period. (a) 74.57 fors of NOx (as NO2) per year (Basis: Offsatis)(b) 133.57 fors of ODy target (Basis: Cumulative Increase)(c) 14.21 tots of POC (as CH4) per year (Basis: Offsatis)(c) 31.54 tons of PMID per year (Basis: Cumulative Increase)(e) 4.34 tons of SO2 per year (Basis: Cumulative Increase)(e) 4.31 tons of SO2 per year (Basis: Cumulative Increase)	A summary of significant operation and maintenance events and monitoring records required shall be included in the quarterly operation report (AQSC8).	Quarterly	30 days after end of quarter	NRG			Reports submitted quarterly.						Ameneded February 2019	Scott Seipel
OPS	AQ-23a	Do not allow the maximum projected annual toxic air contaminant <u>emissions</u> (per AO 26) from the Gas Turbines combined to exceed the following limits: formatoflyde 8,459 7,458 pounds per year, honczne <u>205</u> 342 pounds per year, Specified polycycii acranatic tydroctoms (PAHs) <u>200 H-89</u> pounds per year unless the following requirement is satisfied: (1)Perform a health risk assessment to determine the trutal facility risk using the emission raised attemimed by source testing and the most current Bay Area Air Guatity Management District approved procedures and unit risk lactors in facility attemines the manaysis. Submit the risk analysis to the District and the CEC CPM. May request that the District and CEC CCM revise the carcinogenic compound emission limits pecified adove. Demonstrates to the satisfaction of the APCO that these revised emission limits their discretion, adjust the carcinogenic compound emission limits listed above.	Source test results obtained through compliance with AQ-26 and AQ-30 shall confirm the toxic air contraminant emission rates or submit an updated health risk assessment.	With/in 60 days of initial source testing. (See condition AQ-30b)	4/1/11	NRG			Iniitial Source Test submitted 6/18/13. Annual testing required.						Amended February 2019	Scott Seipel

		Mirant Marsh Landing CEC Compliance Matrix Based on CEC Final Decision 08 - AFC -03	Color Code Key	Pre-Const	Construction	Commiss.	Operations	To CEC or Agency	Approved by CEC							
Sort Code	Cond. #	Description of Project Owner's Responsibilities	Verification/Action/Submittal Required by Project Owner	Timeframe	Date Due to CEC CPM	Lead Party	Date sent to CEC, CBO or agency	CEC Log # and Status	Comments	Date Submitted to GenOn	Date sent to CEC, CBO or agency2	Approved	СРМ	сво	Other	Responsible Party
OPS	<u>AQ-23b</u>	Perform a health risk assessment to determine the total facility risk using the emission rates determined by source testing and the most current Bay Area Air Quality Management District approved procedures and unit risk factors in effect at the time of the analysis.	Submit the risk analysis to the District and the CEC CPM . May request that the District and the CEC CPM revise the carcinogenic compound emission limits specified above. Demonstrates to the satisfaction of the APCO that these revised emission limits will not result in a significant cancer risk, the District and the CEC CPM may, at their discretion, adjust the carcinogenic compound emission limits itsed above.	Every 24 months submit with/in 60days of test	As required	NRG										Scott Selpel
OPS	<u>AQ-24</u>	Demonstrate compliance with AQ-12 through AQ-15, AQ-17(a) through AQ-17(a), AQ-18 (NOx, and CQ limits), AQ-19 (NOx and CQ limits), AQ-29(a), AQ-20(b), AQ-21(a), AQ-21(b), AQ-22(a), ad-AQ-45(b), AQ-44(a), AQ-44(a), AQ-45(b), AQ-25(a) ad-AQ-25(b), AQ-44(a), AQ-44(b), AQ-45(b), AQ-25(a) ad-AQ-25(b), AQ-44(a), AQ-44(b), AQ-45(b), AQ-45(b), by using properly operated and maintand- combustor turing, and btut down periods, readiness testing for black start capability, countisioning activities for black start capability, and black start emergency operations). The owner/operator shall monitor for all of the average hourly Heat Input Rates, corrected NOx emission concentration, NOX mass emission rate (AN), correled QC emission concentration, and CO mass emission rate during readiness testing for black start capability, countisioning activities for black start capability, and black start emergency operations for 5-3 and 5-4. (m) On a monthy basis, the commuted NOX mass emissions (as NO2) and cumulative total CO, mass emissions during readiness testing for black start. emergency operations, for the previous consecutive twelve-month period for sources 3-3 and 5-4. (m) Ad-a during during during total CO. Not: The required data in (f) thru (b) shall exclude any data during readiness testing for black start capability, and black start. emergency operations, for the previous consecutive twelve-month period for sources 3-3 and 5-4. combined.	Make the site available for inspection by representatives of the District, ARB and the Commission to verify the continuous monitoring and recordkeeping system is properly installed and operational.	As Required	As required	NRG										Scott Seipel
OPS	<u>AQ-25</u>	Demonstrate compliance with AC-17(0), AC-17(0), AC-17(1), AC-20(c), AC-20(d), AC-20(e), AC-21(c), AC-21(d), AC-21(e), AC-22(e), AC-22(e), AC-20(e), 41, 42, 43, 44(e), 44(e), 44(e), 45(e), 54(c), 44(e), 44(Make the site available for inspection by representatives of the District, ARB and the Commission to verify the calculation and record keeping system is properly installed and operational.	As Required	As required	NRG									Amended February 2019	Scott Seipel
OPS	<u>AQ-26</u>	Demonstrate compliance with AQ-23, the owner/operator shall calculate and record on an annual basis the maximum projected annual emissions of: Formatolryde, Benzene, and Specified PAHs. The owner/operator shall calculate the maximum projected annual emissions using the maximum annual heat input by the second second second second second second second second trightest emission factor (pounds of policient per MMBtu of heat input determined by the most record any source test of the S-1, 5-2, S-0, S-4 GaB Turbines. If the highest emission factor for a given pollutant occurs during minimum-head turbine operators, and endoced annual heat input rates may builted to calculate the maximum projected annual emissions to reflect the reduced heat input rates during gas turbine start-up and minimum load operation. The reduced annual heat input rate shall be subject to District review and approval.	Make the site available for inspection by representatives of the District, ARB and the Commission to verify the calculation and recordiseping system is properly installed and operational.	As Required	As required	NRG										Scott Seipel
СОММ	<u>AQ-27a</u>	Conduct a District-approved source test on each corresponding exhaust pointS to determine the corrected ammonia (NH3) emission concentration to determine compliance with AO-17(e). The source test shall be conducted over the expected operating range of the turbine (including, but not limited to, minimum and ful load mode) to establish the range of ammonia injection ranks encessary to achieve NOx emission reductions while maintaining ammonia slip levels.	Submit the results and field data collected during source tests to the District and CPM within 60 days of testing and according to a preapproved protocol (AQ-29).	Within 60 days of intial source testing	4/1/11	NRG	6/25/13 CEC Submittal 164 Source Test Report								<u>Amended May 21, 2021</u>	Doug King
OPS	<u>AQ-27b</u>	A source test shall be conducted at test once every 1.752 hours of turbine operation or once every 36 consecutive months, whichever comes first. Additional source testing may be required at the discretion of the District to address or ascertain compliance with the requirements of this <u>event</u> . Orging compliance with Ac17(e) shall be demonstrated through calculations of corrected ammonia concentrations based upon the source test correlation and continuous records of ammonia injection rate.	Testing for steady state emissions shall be conducted upon initial operation and at least once every 12 months:	within 60 days of test every 12 months	As required	NRG									Amended May 21, 2021	Scott Seipel

		Mirant Marsh Landing CEC Compliance Matrix Based on CEC Final Decision 08 - AFC -03	Color Code Key.	Pre-Const	Construction	Commiss.	Operations	To CEC or Agency	Approved by CEC							
Sort Code	Cond. #	Description of Project Owner's Responsibilities	Verification/Action/Submittel Required by Project Owner	Timeframe	Date Due to CEC CPM	Lead Party	Date sent to CEC, CBO or agency	CEC Log # and Status	Comments	Date Submitted to GenOn	Date sent to CEC, CBO or agency2	Approved	СРМ	сво	Other	Responsible Party
OPS	<u>AQ-28a</u>	The owner/operator shall perform a relative accuracy test audii (RATA) on the CENS, on at least an annual basis or as allowed by the regulations and approved by the District, in accordance with the applicable requirements of <u>40 Part 75 Appendix A and 40 CFR Part 50 Appendix B Performance</u> Specifications.	Submit the results and field data collected during source tests to the District and CPM within 60 days of testing	Annually	Include in ACR	NRG									Updated February, 2019	Scott Seipel
COMM &OPS	<u>AQ-286</u>	A referenced method source test shall be conducted at least once every 1.725 hours of turbine operation or once every 36 consecutive months, whichever consecret first. Additional source testing may be required at the discretion of the District to address or ascertain compliance with the requirements of this permit. The rowers shall conduct a District-approved source test on each corresponding exhaust point P1, P2, P3 and P4 while each Case Turbine is operating at maximum bad to determine compliance with AQ- 17(a), AQ-17(b), AQ-17(c), AQ-17(c), AQ-17(c), AQ-17(b), AQ-17(c), AQ-17(c), AQ-17(c), AQ-17(c), and AQ-17(c) and to werify the accuracy of the compliance with AQ-17(c), and AQ-17(c) and to werify the accuracy of the continuous emission monitors required an infimum. Idea to determine compliance with AQ-17(c), and AQ-17(c) and to werify the accuracy of the (as a minimum); water content, stack gas for rate, stogen concentration, mass emissions, suffur doxide concentration and mass emissions, methane, ethane, and total particulate matter emissions including condensable particulate matter.	The owner/operator shall submit the source test results to the District and the CEC CPM within 60 days of conducting the tests.	At least once. every 1,752 hours of turbine. operation or once every 38. consecutive. months. whichever comer first.		NRG									Updated February, 2019	Scott Seipel
COMM &OPS	<u>AQ-29</u>	Obtain approved for all source test procedures from the District's Source Test Section and the CEC CPM prior to conducting any tests. Comply with all applicable testing requirements for continuuus emission monitors as specified in Volume V of the District Manual of Procedures. Netly the District's Source Test Section and the CEC CPM in writing of the source test protocols and projected test dates at least 7 days prior to the testing date(s).	Submit the proposed source test plan or protocol for the source tests seven days prof to the proposed source test date to both the District and CPM for approval. The project owner shall notify the District and CPM no later than seven days prior to the proposed source test date and time.		n 1/24/11	NRG	2/25/13 CEC Submittal 151 Update of planned Source Testing dates.								AQMD	Scott Seipel
СОММ	<u>AQ-30a</u>	conduct a District-approved source test on one of the following exhaust points P-1, P-2, P-3 or P-4 while the Gas Turbine is operating at maximum allowable of the present of the test of the present of the test of the present beneral source tests demonstrates that the annual emission rates calculated pursuant to AO-26 for any of the compounds listed below are less than the BAAOMD inger levels, pursuant to Regulation 2, Rule 5, shown, then the owner/operator may discontinue future testing for that politant: Benzene S.29, pounds/ever and 0.69 pounds/burger. Formal&forked 14 pounds/ever and 9.12 pounds/burg. Specified PAHs 5 0.0033 pounds/ever	The results and field data collected during source tests shall be submitted to the District and CPM within 60 days of testing and according to a prespiroved protocol (AQ-29).	Within 60 days of initial source testing	4/1/11	KIEWIT	6/25/13 Submittal 164 Source Test Report Submitted								Ameneded February 2019	Doug King
OPS	<u>AQ-30b</u>	Testing for toxic air contaminant emissions shall be conducted upon initial operation and at least once every 24 months.	The results and field data collected during source tests shall be submitted to the District and CPM within 60 days of testing	within 60 days of test every 24 months thereafter	As required	NRG	6/25/13 Submittal 164 Source Test Report Submitted									Scott Seipel
OPS	<u>AQ-31</u>	Calculate the sulfuric acid mist (SAM) emission rate using the total heat input for the sources and the highest results of any source testing conducted pursuant to AQ-32. If this SAM mass emission limit of AQ-33 is exceeded, the owner/opeator must ultitize air dispersion modeling to determine the impact (in µg/m3) of the sulfuric acid mist emissions pursuant to Regulation 2. Rule 2, Section <u>s 305 and</u> 306. (Basis: Regulation 2, Rule 2, Section- <u>227</u>)	Make the site available for inspection by representatives of the District, ARB and the Commission to verify the calculation and recordkeeping system is properly installed and operational. The quartery operation report (AQ-SC8) shall include a determination of the impact if triggered by this condition.	As Required & Quarterly	30 days after end of quarter	NRG			Reports submitted quarterly.						Amended May 21, 2021	Scott Seipel
СОММ	<u>AQ-32a</u>	Conduct a District-sporoved source test on two of the four exhaust points while each gas turbine is operating at maximum heat input rates to demonstrate compliance with the SAM emission rates specified in A03-31. Test for (as a minimum) S02, S03, and H2S04. Submit the source test results to the District and the CEC CPW whith 60 days conducting the tests. (Basis: Regulation 2, Rule 2, Section 306227, and Regulation 2, Rule 2, Section 410409)	Submit the results and field data collected during source tests: to the District and CPM within 60 days of testing and according to a preapproved protocol (AQ-28).	Within 60 days of initial source testing and	4/1/11	KIEWIT	6/25/13 Submittal 164 Source Test Report Submitted								AQMD	Doug King
OPS	<u>AQ-32b</u>	A source test shall be conducted at least once every 1.752 hours of turbine operation or once every 35 consecutive months, whichever comes first. Additional source testing may be required at the discretion of the District to address or ascertain compliance with the requirements of this permit.	Submit the results and field data collected during source tests to the District and CPM within 60 days of testing and according to a preapproved protocol (AQ-20).	within 60 days of test	As required	NRG	6/25/13 Submittal 164 Source Test Report Submitted								<u>Amended May 21, 2021</u>	Scott Seipel

		Mirant Marsh Landing CEC Compliance Matrix														
		Based on CEC Final Decision 08 - AFC -03	Color Code Key:	Pre-Const	Construction	Commiss.	Operations	To CEC or Agency	Approved by CEC							
Sort Code	Cond. #	Description of Project Owner's Responsibilities	Verification/Action/Submittal Required by Project Owner	Timeframe	Date Due to CEC CPM	Lead Party	Date sent to CEC, CBO or agency	CEC Log # and Status	Comments	Date Submitted to GenOn	Date sent to CEC, CBO or agency2	Approved	СРМ	СВО	Other	Responsible Party
OPS	<u>AQ-33</u>	Do not allow sulfuric acid emissions (SAM) from stacks combined to exceed seven tons in any consecutive 12 month period. (Basis: Regulation 2, Rule 2, Section <u>227</u> , and Regulation 2, Rule 2, Section <u>409</u>)	A summary of significant operation and maintenance events and monitoring records required shall be included in the quarterly operation report (AQSC8).	Quarterly	30 days after end of quarter	NRG			Reports submitted quarterly.							Scott Seipel
CONS	<u>AQ-34</u>	Ensure that the stack height of emission points are each at least 165 feet above grade level at the stack base	Make the site available for inspection by representatives of the District, ARB and the Commission	As Required	As required	GenOn			Kiewit to provide per email from jason Lockwood 10.19.12							Randy Dixon
OPS	<u>AQ-35</u>	Submit all reports (including, but not limited to monthly CEM reports, monitor breakdown reports, emission excess reports, equipment breakdown reports, etc.) serequired by District Rules or Requirations and in accordance with all procedures and time limits specified in the Rule, Regulation, Manual of Procedures, or Enforcement Division Policies & Procedures Manual	Ensure that notifications and reports, including the quarterly operation report (AQ-SC8), are prepared and submitted in compliance with this condition	As Required	As required	NRG										Scott Seipel
OPS	<u>AQ-36</u>	Maintain all records and reports on site for a minimum of five years. These records shall include but are not limited to: continuous monitoring records (filmigh buts;, fuel flows, emission rates, monitor excesses, breakdowns, ecb.), source test and analytical records, natural gas sulfur content analysis results, emission calculation records, records of plant upsets and related in indents. The owner/operator shall make all records and reports available to District and the CEC CPM staff upon request.	Make the site sublishing for increasing by representatives of the District	As Required	As required	NRG										Joe Moura
OPS	<u>AQ-37</u>	notily the District and the CEC CPM of any violations of these permit conditions. Notification shall be submitted in a timely manner, in accordance with all applicable District Rules, Regulations, and the Manual of Procedures. Notwithstanding the notification and reporting requirements given in any Distric Rule, Regulation, or the Manual of Procedures, the converigentian shall submit written notification (tacsimile is acceptable) to the Enforcement Division within 96 hours of the violation of any permit condition.	A summary of significant operation and maintenance events and monitoring records required shall be included in the quarterly operation report.	Quarterly	30 days after end of quarter	NRG			Reports submitted quarterly.							Scott Seipel
CONS	<u>AQ-38</u>	Provide adequate stack sampling ports and platforms to enable the performance of source testing. The location and configuration of the stack sampling ports shall comply with the District Manual of Procedures, Volume IV, Source Test Policy and Procedures, and shall be subject to BAAOMD review and approval, except that the facility shall provide for us raphing ports that are at least 6 inches in diameter in the same plane of each gas turbine stack.	The project owner shall make the site available for inspection by representatives of the District, ARB and the Commission.	As Required	As required	GenOn			Kiewit to provide per email from jason Lockwood 10.19.12							Randy Dixon
CONS	<u>AQ-39</u>	Contact the BAAQMD Technical Services Division regarding requirements for the continuous emission monitors, sampling ports, platforms, and source tests required by AO-10, AO-27, AO-28, AQ-30 and AO-32. Conduct all source testing and monitoring in accordance with the District approved procedures.	Contact the District for specifications on monitors, ports, platforms and source tests and shall submit verification of this contact to the District and CPM with the initial source test protocol	With in 180 days of Issuance of the Authority to Construct	9/25/11	KIEWIT	9/13/2011 Submittal 061 Approved by CEC 10/7/2011 Additional submittal 10/11/2011 Submittal 068		Approval received from BAAQMD bt letter from Ken Kunaniec Air Quaklity Engineering Manager Dated 4/21/2011			10/11/2012 Submittal of BAAMD Letter only . No CEC Approval required.		N/A	AQMD	Tori Logan
OPS	<u>AQ-40</u>	Ensure that the MLGS complies with the continuous emission monitoring requirements of 40 CFR Part 75	Submit to the CPM and District the results of audits of the monitoring system demonstrating compliance with this condition as part of the quarterly operation report.	Quarterly	30 days after end of quarter	NRG			Kiewit to provide per email from jason Lockwood 10.19.12							Scott Seipel
СОММ	<u>AQ-41</u>	Commissioning Activities for Black Start Capability: The owner/operator shall perform commissioning activities for black start capability at S-3 and S-4 for no more than 64 hours combined. Upon completion of these activities, the owner/operator shall provide written notice to the District. Engineering and Enforcement Divisions.	The protect owner shall submit to the CPM the commissioning report to demonstrate the compliance of this condition within 30 days from the completion of black start capability commissioning.	Black Start Commissioning	30 days after end of commissioning	NRG			Add with Black Start Amendment February 2019						Ameneded February 2019	
COMM	<u>AQ-42</u>	Emission Line: Engineering and Emotionit Arkitotis for Black Start Capability. The Emission Line: To Commissionity Activities for Black Start Capability. The Short Start Start Capability. The Start Start Start Start Start Start Short Start br>Start Start br>Start Start br>Start Start S	The project owner shall submit to the CPM the commissioning report to demonstrate the compliance of this condition within 30. days from the completion of black start capability commissioning.	Black Start. Commissioning	30 days after end of commissioning				Add with Black Start. Amendment February 2019						Ameneded February 2019	
COMM		AQ-43 When performing any commissioning activities for black start, capability at 5-3 and 54, the connerforerator of the MLOS shall. demonstrate conjunces with conditions AQ-41 and AQ-42 through the use, of indian coverated and maintained continuous mission monitors, efforts nous: a final start of the following parameters, fuel flow rates stack as a carbon monoxide emission concentrations stack ass carbon monoxide emission concentrations stack ass carbon monoxide emission concentrations stack ass carbon monoxide emission concentrations multiple and the start of the following starts and the start multiple and the start of the start of the start of the start multiple and the start of the start of the start of the start stack ass carbon monoxide emission concentrations stack ass carbon monoxide emission concentrations of the start externation monoxide mass mission rates, and NOX and CO emission, concentrations are not a least S years from the date of entry and make such records a vallable to District personnel upon request.	The project owner shall submit to the CPM a commissioning report to demonstrate compliance with this condition within 30 days after the completion of black start capability commissioning.	Black Start Commissioning	30 days after end of commissioning				Add with Black Start Amendment February 2019						Ameneded February. 2019	
OPS	<u>AQ-44</u>	Daily Emission Limits for Black Start Operations: The owner/operator shall not allow total combined emissions from readiness testing for black start capability and black start emergency operations at Gas Turbines S-3 and S- 4 to exceed the following limits during any consecutive 24-clock hour period: (a) NOX (as NO2)	For days when Black Start Operations or readiness testing occurs, a summary of operation events, operating data and associated monitoring records shall be included in the subsequent quarterly operation report (AQ-SC8).	Quarterly	30 days after end of quarter				<u>Add with Black Start</u> Amendment February 2019						Ameneded February 2019	

		Mirant Marsh Landing CEC Compliance Matrix Based on CEC Final Decision 08 - AFC -03	Color Code Key:	Pre-Const	Construction	Commiss.	Operations	To CEC or Agency	Approved by CEC							
Sort Code	Cond. #	Description of Project Owner's Responsibilities	Verification/Action/Submittal Required by Project Owner	Timeframe	Date Due to CEC CPM	Lead Party	Date sent to CEC, CBO or agency	CEC Log # and Status	Comments	Date Submitted to GenOn	Date sent to CEC, CBO or agency2	Approved	СРМ	сво	Other	Responsible Party
OPS	<u>AQ-45</u>	Annual Emission Limits for Readiness Testing for Black Start Capability: The owner/operator shall not allow emissions from readiness testing for black start capability at Gas Turbines S-3 and 3-4 to exceed the following limits during any consecutive twelve-month at Not (as NOC) —	For days when readiness testing occurs, a summary of operation, events, operating data and associated monitoring records shall be included in the subsequent guarterity operation report (AQ-SC8),	Black Start Operation	30 days after end of quarter				<u>Add with Black Start</u> Amendment February 2019						Ameneded February 2019	
OPS	<u>AQ-46</u>	AD-46 Annual Emission Limits for Black Start Operations: The operations are real and not allow total combined emissions from readmess, testing for black start canability and black start emergency operations at Consecutive twelve-month period: (a) NOX (as NOX)	For days when readiness testing occurs, a summary of operation, events, operating data and associated monitoring records shall be included in the subsequent guarterity operation report (AQ-SC8),	Black Start Operation	As required	NRG			Add with Black Start Amendment February 2019						Ameneded February 2019	Scott Seipel
COMM / OPS	<u>AQ-47</u>	In the event that total emissions from commissioning activities, readiness, testing of blacks start capability, and black start emergency operations succeed (a): 16,283 pounds of NOr and/or (b) 15,759 pounds of POC during any 12-month period that includes commissioning activities, the owner/operator shall submit additional offset credits for the excess emissions according to the procedures set forth in District Regulation 2-2- 302: through 302-4.	If facility operations require additional offset credits to be surrendered to the District, an identification of the specific offset credits surrendered, a summary of operation events, operating data and associated monitoring records shall be included in the subsequent quarterly operation report (AQ-SC8).	Black Start Commissioning	As Required	NRG			Add with Black Start Amendment February 2019						Ameneded February 2019	Scott Selpel
OPS	<u>AQ-48</u>	The project owner shall not exceed 50 hours per year per engine for reliability related testing on the desel emergency generator and desel fire pump engines. (Basis: Title 17, California Code Regulations, Section 93115, ATCM for Stationary CI Engines)	The project owner shall verify compliance with this Condition of Certification in each quarterly report required by COC AQ-SC8.	Quarterly	30 days after end of quarter	NRG			AQ-41 added with petition to amend approved 11/17/2014. <u>Revised to AQ-48 with</u> <u>February 2019 Black Start</u> <u>Amendment</u>						Ameneded February 2019	Scott Seipel
OPS	<u>AQ-49</u>	The project owner shall operate each emergency standby engine only for the following purposes: to migate emergency conditions, for emission testing, or for enability related testing on the dised emergency generator and dised fire pump engines. (Basis: Title 17, California Code of Regulations, Section 93115, ATCM for Stationary CI Engines)	The project owner shall verify compliance with this Condition of Certification in each quarterly report required by COC AQ-SC8.	Quarterly	30 days after end of quarter	NRG			AQ-42 added with petition to amend approved 11/17/2014. <u>Revised to AQ-49 with</u> <u>February 2019 Black Start</u> <u>Amendment</u>						Ameneded February 2019	Scott Seipel
OPS	<u>AQ-50</u>	The project owner shall operate each emergency standby engine only when a non- resetable totalizing meter (with a minimum display capability of 9,999 hours) that measures the hours of operation for the engine is installed, operated and properly maintained. (Basis: Title 17, California Codo el Regulations, Section 93115, ATCM for Stationary CI Engines).	The project owner shall make the site available for inspection by representatives of the District, ARB and the Commission.	As Required	As Required	NRG			AQ-43 added with petition to amend approved 11/17/2014. <u>Revised to AQ-50 with</u> <u>February 2019 Black Start</u> <u>Amendment</u>						Ameneded February 2019	Scott Seipel
OPS	<u>AQ-51</u>	Records: The project owner shall maintain the following monthly record in a District-approved log for at least 38 months from the date of entry (50 months in the facility has been issued a Till will Wapir Facility Revelwe Permit or a Synthetic Minor Operating Permit). Log entries shall be retained on-site, either at a central location or at the engine's location, and made immediately waitable to the District atf and CPM upon request. a) Hours of operation for retainability testing. b) Hours of operation for retainability testing. c) Hours of operation for metasion testing. d) For each emergency, the nature of the emergency condition. e) Four location of cent and performed and perform a strain of the site of the s	The project owner shall make the site and records available for inspection by representatives of the District, ARB and the Commission.	As Required	As Required	NRG			AQ-44 added with petition to amend approved 11/17/2014. <u>Revised to AQ-51 with</u> <u>February 2019 Black Start</u> <u>Amendment</u>						Ameneded February 2019	Scott Seipel
OPS	AQ-52	If the emergency standby engine is located on school grounds or within 500 feet of any school ground, the following requirements shall apply. MLGS is NOT within 500 feet of any school grounds.	The project owner shall make the site and records available for inspection by representatives of the District, ARB and the Commission.	As Required	As Required	NRG			AQ-45 added with petition to amend approved 11/17/2014. <u>Revised to AQ-52 with</u> <u>February 2019 Black Start</u> <u>Amendment</u>						Ameneded February 2019	Scott Seipel
PC-1	<u>BIO-1</u>	Assign a Designated Biologist to the project. The DB must meet the specified qualifications. No site or related facility activities shall commence until an approved Designated Biologist available to be one. Adhere to condition specification if the DB needs to be replaced	Submit the resume of the proposed DB, with at least 3 references and contact information, to the (CPM) for approval.	At least 90 days prior to the start of any site (or related facilities) mobilization	11/17/10	GenOn	9/21/2010 Submission 002 Submission 006 &012&020 2/2/2012 Submittal 088	2010-1221 Returned 10/6/2010	Approved 10/20/2010 Addnti resumes submitted 2/2/2012 Approved addnti monitors 2/24/12		9/21/2010	CEC approval per CEC Blue sheet report dated 10-06-10 (on file) Additional Verifications per implied acceptance of MCR No.2 & MCR No. 14 & MCR No.18				Stephen L. Erickson
CONS	<u>BIO-2</u>	Ensure that the DB performs the specified 1. through 0. of the condition during any site (or related facilities) mobilization, ground distubance, granding, construction, or periation, and closure activities. The DB may be assisted by the approved Biological Monitor(s), but remains the contact for the project owner and CPM.	Designated Biologist must maintain written records of the tasks described in condition and provide summaries for inclusion in the MCR.	Monthly	Include in MCR	BIOLOGIST					Monthly 10th Busness day of each month	Currently No noted issues with any Monthly report				Stephen L. Erickson
CONS	<u>BIO-3</u>	Construction/Operation Manager shall act on the advice of the DB to ensure conformance with the biological resources Conditions of Certification. If required by the DB, Construction'Operation Manager shall hait ad activities in areas specified by the DB. The Designated Biologist shall flow the process 1. through 3 in the condition if construction is halted	Designated Biologist must notify the CPM immediately of any non- compliance activity or hait of any site mobilization, ground disturbance, grading, construction, and ops activities.	As Required	As required	BIOLOGIST										Stephen L. Erickson

			Mirant Marsh Landing CEC Compliance Matrix Based on CEC Final Decision 08 - AFC-03	Color Code Key	Pre-Const	Construction	Commiss.	Operations	To CEC or Agency	Approved by CEC							
	rt Code	Cond. #	Description of Project Owner's Responsibilities	Verification/Action/Submittel Required by Project Owner	Timeframe	Date Due to CEC CPM	Lead Party	Date sent to CEC, CBO or agency	CEC Log # and Status	Comments	Date Submitted to GenOn	Date sent to CEC, CBO or agency2	Approved	СРМ	СВО	Other	Responsible Party
PC-1		<u>BIO-4a</u>	Develop and implement a CPM-spproved Worker Environmental Awareness Program (WEAP) in which each of its employees, as well as employees of contractors and subcontractors who work on the project site or any related operation, and closure are informed about sensitive biological resources associated with the project. The WEAP must have the specified 1. through 6. of the condition.	Provide to the CPM the proposed WEAP and all supporting written materials and electronic media prepared or roviewed by the DB and a resume of the person(s) administering the program.	60 days prior to th start of any site (o related facilities) mobilization	e f 12/17/10	BIOLOGIST	10/26/2010 Submittal 009 Resubmit WEAP Handout 12/21/2010 Submittal 023 Submittal 029 Submittal 030 1/26/2011	2010-1490 2010- 1790 12/3/2010	Additional Information Submitted 12/3/2010 WEAP handbook revised 17/4/2011 Submitted WEAP training video 1/26/2011 Approved (No Date Given)		10/26/10	2/4/2011 Verified MCR No.5 2/11/2011				Stephen L. Erickson
CONS		<u>BIO-4b</u>	Report the number of persons who have completed the training in the prior month and a running total of all persons who have completed the training to date.	Include a running total in MCR.	Monthly	Include in MCR	KIEWIT			Current as of MCR 24		Monthly 10th Busness day of each month	Currently No noted issues with any Monthly report				Raja Ponniah
PC-1		<u>BIO-4c</u>	Deliver copies of final CPM approved WEAP materials to site.	Submit two copies of the CPM approved materials.	At least 10 days prior to site or related facilities mobilization	2/5/11	BIOLOGIST	1-28-11 Submittal 030 Submittal 032	2010-1490	Additional Information Submitted 12/3/2010 Approved 1/11/2011 Additional copies sent per request of Ann Crisp 1/28/2011		10/26/2010	1/11/2011 Delivery to site Verified by Project delivery records submittal to CEC no approval required				Stephen L. Erickson
OPS		<u>BIO-4d</u>	Keep signed WEAP statements in project files.	During project operation, signed statements for active project operational personnel shall be kept on file for six months following the termination of an individual's employment.	As required	As required	NRG						Verified Monthly in MCR's in sections 2.05				Dan Leach
PC-1		<u>BIO-5</u>	Prepare the proposed BRMMP (see BIO-6 for detailed requirements of the BRMMP).	Submit two copies of the BRMIMP to the CEC CPM for review and approval and to USFWS/CDFG for review and comment	At least 60 days prior to site or related facilities mobilization	12/17/10	BIOLOGIST	10/13/2010 Submittal 006 Resub 11/18/2010 Submittal 014 & Submittal 020 Submittal 030	21010-1362 11/3/10 2010- 1679 11/18/2010	Additional Information Submitted 12/3/2010 Additional copy sent per request of Ann Crisp 1/28/2011 Approved (No Date Given)		10/13/10	2/4/2011 Verified MCR No.5 2/11/2011				Stephen L. Erickson
CONS		<u>BIO-5b</u>	Revise or supplement the BRMMP to reflect any BIO permit conditions received after the original BRMMP is accepted.	Submit any bio permits not yet received when the BRMIMP is first submitted to the CPM and HTAC	Within 5 days of receipt	As required	BIOLOGIST	Submittal 020 Submittal 030					Verified Monthly in MCR's in sections 2.04 and 2.06				Stephen L. Erickson
CONS		<u>BIO-Sc</u>	Any changes to the approved BRMIMP must also be approved by the CPM and submitted to the HTAC to ensure no conflicts exist.	Notify the CPM before implementing any modifications to the approved BRMIMP	Within 5 days	As required	BIOLOGIST						Verified Monthly in MCR's in sections 2.04 and 2.06				Stephen L. Erickson
CONS		<u>BIO-5d</u>	Implementation of BRMIMP measures will be reported in the MCR by the DB.	Provide report for inclusion in MCR.	Monthly	Include in MCR	BIOLOGIST					Monthly 10th Busness day of each month	Currently No noted issues with any Monthly report				Dawn Owens
CONS		<u>BIO-5e</u>	Prepare a written construction closure report identifying which items of the BRMIMP have been completed, a summary of all modifications to mitigation measures made during the projects site mobilization, ground disturbance, grading, and construction phases, and which mitigation and monitoring items are still coststanding.	Provide construction closure report to the CPM for review and approval.	Within 30 days after completion o construction	f 1/28/12	BIOLOGIST			Submittal #172		8/14/2013					Stephen L. Erickson
CONS		<u>BIO-6a</u>	Implement measures set forth in condition in a manner to avoid or minimize impacts to the local biological resources.	Provide report for inclusion in MCR.	Monthly	Include in MCR	BIOLOGIST					Monthly 10th Busness day of each month	Currently No noted issues with any Monthly report				Stephen L. Erickson
CONS		BIO-6b	Submit a written construction termination report identifying how bio mitigation measures have been completed.	Provide construction termination report to the CPM for review and approval. Provide additional copies to the CDFG and USFWS.	Within 30 days after completion of construction	f 1/28/12	BIOLOGIST			Submittal #172		8/14/2013					Stephen L. Erickson
PC-2		<u>BIO-7</u>	Conduct migratory bird pre-construction nest surveys as required by condition. If active nests are detected during the survey, the report shall include a map or aerial photo identifying the location of the nest and shall dispict the boundaries of the no-disturbance buffer zone around the nest.	Provide the CPM a letter-report describing the findings of the pre- construction nest surveys, including the time, date, and duration of the survey, identity and quadifications of the surveyor(s); and a list of species observed. Additional copies shall be provided to CDFG.	At least 10 days prior to site or related facilities mobilization	2/5/11	BIOLOGIST	3/8/2011 Submission 038 3/13/2012 Submission 041 5/21/2013 Submittal 105 7/13/12 Submittal 112		Approved, but ongoing review required. Request to remove hawk nest submitted 3/13/2012	3/8/2011	3/8/2011	3/28/2011				Stephen L. Erickson
OPS		<u>BIO-8</u>	Provide an annual Payment to Friands of San Pablo Bay. The First Annual Payment shall be at least equal to \$2,693.00 + \$20,000 payment of good faith	Provide written verification to the CPM, USPWS, and CDFG that first annual payment was made. Thereafter within 30 days of the each commencement anniversary date provide written verification of payment to parties above	30 days after the start of project operation	1/22/12	NRG	9/10/12 Submittal 124 Submittal 138			9/10/2012		Proof of payment submitted 9/10/2012 - No acceptance is required Email verification to C stora on 9/18/12				Dan Leach

		Mirant Marsh Landing CEC Compliance Matrix								_						
		Based on CEC Final Decision 08 - AFC -03	Color Code Key	Pre-Const	Construction	Commiss.	Operations	To CEC or Agency	Approved by CEC							
Sort Code	Cond. #	Description of Project Owner's Responsibilities	Verification/Action/Submittal Required by Project Owner	Timeframe	Date Due to CEC CPM	Lead Party	Date sent to CEC, CBO or agency	CEC Log # and Status	Comments	Date Submitted to GenOn	Date sent to CEC, CBO or agency2	Approved	СРМ	сво	Other	Responsible Party
OPS	<u>BIO-8 2013</u>	Provide an annual Payment to Friends of San Pablo Bay. The First Annual Payment shall be at least equal to \$2,693.00 + \$20,000 payment of good faith	Provide written verification to the CPM, USFWS, and CDFG that first annual payment was made. Thereafter writin: 30 days of the each commencement anniversary date provide written verification of payment to parties above	30 days after the COD anniversary	1/22/12	NRG						Proof of payment submitted 5/29/2014 - via Email to C stora on 7/15/13.				Dan Leach
OPS	<u>BIO-8 2014</u>	Provide an annual Payment to Friends of San Publo Bay. The First Annual Payment shall be at least equal to \$2,893.00 + \$20,000 payment of good faith	Provide writtee verification to the CPM, USFWS, and CDFG that first annual payment was made. Thereafter within 30 days of the each commencement anniversary cide provide written verification of payment to parties above	30 days after the COD anniversary	5/31/14	NRG						Proof of payment submitted 5/30/2014 - via Email to C Remy- Obad on 9/16/16.				Dan Leach
OPS	<u>BIO-8 2015</u>	Provide an annual Payment to Friends of San Publo Bay. The Frest Annual Payment shall be at least equal to \$2,893.00 + \$20,000 payment of good faith	Provide written verification to the CPM, USFWS, and CDFG that first annual payment was made. Thereafter writin 30 days of the each commencement anniversary date provide written verification of payment to parties above	30 days after the COD anniversary	5/31/15	NRG						Proof of payment submitted 5/29/2015 - via Email to C Remy- Obad on 9/16/16.				Dan Leach
OPS	<u>BIO-8 2016</u>	Provide an annual Payment to Friends of San Pablo Bay. The First Annual Payment shall be at least equal to \$3,036 + \$20,000 payment of good faith	Provide written verification to the CPM, USFWS, and CDFG that first annual payment was made. Thereafter writin 30 days of the each commencement anniversary cide provide written verification of payment to parties above	30 days after the COD anniversary	5/31/16	NRG						Proof of payment submitted 5/31/2016 - via Email to C Remy- Obad on 8/11/16.				Dan Leach
OPS	<u>BIO-8 2017</u>	Provide an annual Payment to Friends of San Publo Bay. The First Annual Payment shall be at least equal to \$3115 + \$20,000 payment of good fash	Provide written welfication to the CPM, USPVS, and CDFG that first annual payment was made. Thereafter within 30 days of the tach commencement aniversary date provide written verification of payment to parties above	30 days after the COD anniversary	5/31/17	NRG										Dan Leach
OPS	<u>BIO-8 2018</u>	Provide an annual Payment to Friends of San Publo Bay. The First Annual Payment shall be at least equal to \$3,218 + \$20,000 payment of good faith	Provide written verification to the CPM, USPVS, and CDFG that first annual payment was made. Thereafter within 30 days of the each commencement anniversary cide provide written verification of payment to parties above	30 days after the COD anniversary	5/31/18	NRG										Dan Leach
OPS	<u>BIO-8 2019</u>	Provide an annual Payment to Friends of San Pablo Bay. The Annual Payment shall be at least equal to \$3.311.00 (inflation adjusted)+ \$20,000 payment of good faith.	Provide written verification to the CPM, USFWS, and CDFG that first annual payment was made. Thereafter writin 30 days of the each commencement anniversary cide provide written verification of payment to parties above	30 days after the COD anniversary	5/31/19	NRG										Dan Leach
OPS	<u>BIO-8 2020</u>	Provide an annual Payment to Friends of San Pablo Bay. The Annual Payment shall be at least equal to \$3,311.00 (inflation adjusted)+ \$20,000 payment of good faith.	Provide written verification to the CPM, USFWS, and CDFG that first annual payment was made. Thereafter writin 30 days of the each commencement anniversary date provide written verification of payment to parties above	30 days after the COD anniversary	5/31/20	NRG										Dan Leach
OPS	<u>BIO-8 2021</u>	Provide an annual Payment to Friends of San Pablo Bay. The Annual Payment shall be at least equal to \$3,311.007 (inflation adjusted)+ \$20,000 payment of good faith.	Provide written verification to the CPM, USFWS, and CDFG that first annual payment was made. Thereafter writin 30 days of the each commencement anniversary cited provide written verification of payment to parties above	30 days after the COD anniversary	5/31/21	NRG										Dan Leach
PC-2	<u>CIV-1a</u>	Submit design of the proposed drainage structures and the grading plan.	Submit documents to the CBO for review and approval.	At least 30 days prior to the start of site grading	2/23/11	KIEWIT	2/19/2011 to CEC and CBO Submittal 37		CBO comments 3/10/11 Approved 3/29/2011	2/19/2011	To the CBO 2/18/11	3/29/2011 Verified MCR No.7 4/16/2011				Kyle Stuckenholtz
PC-2	CIV-1b	Submit the erosion and sedimentation control plan.	Submit documents to the CBO for review and approval.	At least 30 days prior to the start of site grading	F 2/23/11	KIEWIT	2/19/2011 to CEC and CBO Submittal 37		Approved 3/28/2011	2/19/2011	To the CBO 2/18/11	3/28/2011 Verified MCR No.7 4/16/2011				Kyle Stuckenholtz
PC-2	<u>CIV-1c</u>	Submit the storm water pollution prevention plan (SWPPP).	Submit documents to the CBO for review and approval.	At least 30 days prior to the start of site grading	3/20/11	KIEWIT	2/19/2011 to CEC and CBO Submittal 37		CBO comments 3/10/11 Approved 3/28/2011	2/19/2011	To the CBO 3/2/11	3/28/2011 Verified MCR No.7 4/16/2011				Kyle Stuckenholtz
PC-2	<u>CIV-1d</u>	Submit related calculations and specifications, signed and stamped by the responsible civil engineer.	Submit documents to the CBO for review and approval.	At least 30 days prior to the start of site grading	f 2/23/11	KIEWIT	2/19/2011 to CEC and CBO Submittal 37		CBO comments 3/10/11 Approved 3/28/2011	2/19/2011	To the CBO 2/21/11	3/28/2011 Verified MCR No.7 4/16/2011				Kyle Stuckenholtz
PC-2	<u>CIV-1e</u>	Submit the soils, geotechnical, or foundation investigations reports required by the 2007 CBC.	Submit documents to the CBO for review and approval.	At least 30 days prior to the start of site grading	f 2/23/11	KIEWIT	2/19/2011 to CEC and CBO Submittal 037 Submittal 039		CBO comments 3/10/11 Approved 3/28/2011	2/19/2011	To the CBO 2/18/11	3/28/2011 Verified MCR No.7 4/16/2011				Reid Strain

		Mirant Marsh Landing CEC Compliance Matrix Based on CEC Final Decision 08 - AFC -03						1		•						
		Based on CEC Final Decision 08 - AFC -03	Color Code Key	Pre-Const	Construction	Commiss.	Operations	To CEC or Agency	Approved by CEC							
Sort Code	Cond. #	Description of Project Owner's Responsibilities	Verification/Action/Submittal Required by Project Owner	Timeframe	Date Due to CEC CPM	Lead Party	Date sent to CEC, CBO or agency	CEC Log # and Status	Comments	Date Submitted to GenOn	Date sent to CEC, CBO or agency2	Approved	СРМ	СВО	Other	Responsible Party
CONS	<u>CIV-2</u>	RE shall step all earthwork and construction in the affected areas when the responsible solis, geotechnical, or civil engineer experienced and inovieldgeable in the practice of solis engineering identifies untoresen adverse soli or geologic conditions. Subtim modified plans, specifications and eculations to the CBD based on these new conditions. Obtain approval from the CBD based on these new conditions. Obtain approval from the CBD based atthwork and construction in affected area.	Notify the CPM within 24 hours when earthwork and construction are stopped as a result of unforeseen adverse geological conditions. Within 24 hours of the CBO's approval to exame earthwork and construction in the affected areas, provide to the CPM a copy of the CBO's approval.	Within 24 hours of construction halt due to geologic conditions	As required	KIEWIT										Gene Amrhein
cons c	<u>CIV-3</u>	Perform inspections in accordance with this condition (see codes referenced). If work is not being performed in accordance with approved plans, the discrepancies shall be reported immediately to the RC, CBD and CPM. EPC must prepare written report detailing all discrepancies, non-compliance items, and proposed corrective action to the CBO/CPM.	RE shall transport to the CBO and CPM a NCR and the proposed corrective action for review and approval. Within 5 days of resolution, EPC must submit details of correction action to the CBO and CPM.	Within 5 days of discovery of any discrepancies	As required	KIEWIT	9/2/2011 Submittal 059 Submittal 060 9/13/2011 Submittal 061 9/23/2011 Submittal 063 10/14/2011 Submittal 073 00/11/2011 Submittal 073 2/10/2012 Submittal 092a 2/17/12 Submittal 092		9/22011 Submitted NCT- 001, 9/132011 Submitted NCR-2,34, 9/232011 Additional information for NCR 334 10/14/2011 Submitted Additional information for NCR 2 10/17/2011 Additional information for NCR 5 10/24/2011			All relevent NCR's are closed(Verified on NCR.(cg) and substated on substate required from CEC				Gene Amrhein
CONS	<u>CIV-4</u>	After completion of finished grading and erosion and sedimentation control and drainage facilities, the Project Owner shall obtain the CBO's approval of the final "as-graded" grading plans and final "as-built" plans for the erosion and sedimentation control facilities.	Submit to the CBO for review and approval the final grading plans (including final changes) and the responsible civil engineer's signed statement that the installation of the facilities and all erosion control measures were completed in accordance with final approved plans.	Within 30 days of completion of work	1/28/12	KIEWIT			Submittal # 175		10/23/013					Kyle Stuckenholtz
PC-1 <u></u>	<u>CUI-1a</u>	Obtain the services of a Cultural Resources Specialist (CRS), and one or more alternate CRSs, if alternates are needed	Submit resumes to the CEC CPM for review and approval.	At least 30 days prior to start of ground disturbance	2/23/11	GenOn	9/29/2010 Submittal 003	2010-1261 returned 10/4/10	Approved 10/4/2010 Approved Karin Beck as ACRS 2/24/12		9/29/2010	CEC Acceptance resumes on 10/5/2010 verified by email from J Caswell (On File) Additionally verified by implied acceptance of section 4.0 of MCR's No.2 No.14 &MCR No.18				Stephen L. Erickson
CONS <u>C</u>	<u>CUL-1b</u>	Submit the resume of the proposed new CRS to the CPM for review and approval. Also provide the new CRS with capies of the AFC, data responses, confidential reports, and maps and drawing showing the loopint of the power plant and all linear facilities.	Provide the required written documentation to the CPM.	At least 10 days prior to a termination or release of the CRS or within 10 days after the resignation of a CRS	, As required	GenOn	9/20/12 Submittal 129		10/4/2010 Approval 10/12/2011 Approval of Ms. Karin Beck as an Alternate 2/14/2012		Revision submitted 9/20/2012	CEC Acceptance resumes on 10/5/2010 verified by email from J Caswell (On File) Additionally verified by implied acceptance of section 4.0 of MCR's No.2 No.14 &MCR No.19				Stephen L. Erickson
PC-1 <u>C</u>	<u>CUL-1c</u>	Provide a letter naming anticipated CRMs for the project and stating that the identified CRMs meet the minimum qualifications for cultural resources monitoring required by this Condition.	Provide the required written documentation to the CPM.	At least 20 days prior to ground disturbance	3/5/11	GenOn	10/7/2010 Submittal 004 3/30/2012 Submittal 042 8/31/11 9/13/2011 11/14/2100 Submittal 075 11/30/2011 Submittal 079 2/8/12 Submittal 099	10/12/2010	Approved 10/12/2010 Submitted Ms. Kathieen Kubal 8/31/2011 Submitted Mr. Jay Baker 9/13/2011Submitted Alexandra Greenwald 11/14/2011Submitted Joseph Belk 11/30/2011 Approval 10/12/2011		10/7/2010	CEC Acceptance resumes on 10/5/2010 verified by email from J Caswell (On File) Additionally verified by implied acceptance of section 4.0 of MCR's No.2 No. 14 &MCR No.20				Stephen L. Erickson
CONS <u>c</u>	<u>CUL-1d</u>	Submit the resumes of the technical specialists to the CPM for review and approval.	Provide the required written documentation to the CPM.	At least 10 days prior to technical specialists beginning new tasks	As required	CULTURAL SPECIALIST	9/13/2011 Submittal 061 Approved by CEC 10/7/2011 Additional submittal 10/11/2011					CEC Acceptance resumes on 10/5/2010 verified by email from J Caswell (On File) Additionally verified by implied acceptance of section 4.0/verified MCR No.5 2/11/2011				Stephen L. Erickson
PC-1 C	<u>CUL-1e</u>	Confirm in writing to the CPM that the approved CRS will be available for onsite work and is prepared to implement cultural resources conditions.	Provide the required written documentation to the CPM.	At least 10 days prior to the start of ground disturbance	3/15/11	GenOn	10/7/2010 Submittal 004	2010-1261	Approved (No Date Given)		10/7/10	CEC Acceptance resumes on 10/5/2010 verified by email from J Caswell (On File) Additionally verified by implied acceptance of section 4.0Verified MCR No.5 2/11/2011				Stephen L. Erickson
PC-1 <u>c</u>	<u>CUL-2a</u>	Provide to the CRS, if the CRS has not previously worked on the project, copies of the AFC, data responses, confidential cultural resources reports, all supplements and the SA for the project. Also provide site maps and drawings for cultural resource planning activities.	Provide requested into to the CRS.	At least 30 days prior to the start of ground disturbance	2/23/11	GenOn	12/10/2010 Submittal 21	2010-1831	Approved (No Date Given)		12/10/10	2/4/2011 Verified MCR No.4				Stephen L. Erickson

		Mirant Marsh Landing CEC Compliance Matrix Based on CEC Final Decision 08 - AFC -03	Color Code Key	Pre-Const	Construction	Commiss.	Operations	To CEC or Agency	Approved by CEC							
Sort Code	Cond. #	Description of Project Owner's Responsibilities	Verification/Action/Submittal Required by Project Owner	Timeframe	Date Due to CEC CPM	Lead Party	Date sent to CEC, CBO or agency	CEC Log # and Status	Comments	Date Submitted to GenOn	Date sent to CEC, CBO or agency2	Approved	СРМ	сво	Other	Responsible Party
CONS	<u>CUL-2b</u>	Provide to the CRS and CPM a schedule of project activities for the following week, including the identification of area(s) where ground disturbance will occur during that week.	On a weekly basis during ground disturbance, a current schedule of anticipated project activity shall be provided to the CRS and CPM by letter, e-mail, or fax.	Weekly during construction	Weekly	KIEWIT			Current as of MCR 25			Verified by weekly Email notices				Raja Ponniah
PC-1	<u>CUL-3a</u>	Submit the Cultural Resources Monitoring and Mitigation Plan (CRMMP), as prepared by the CRS. (See condition for specific requirements.)	Submit the entire CRMMP to the CEC CPM for review and approval.	At least 30 days prior to ground disturbance	2/23/11	CULTURAL SPECIALIST	10/26/2010 Submittal 010 Revised 11/2/2010 Submittal 030	2010-1485 2010- 1566	Approved 1/11/2011		10/26/10	1/11/2011 Verified MCR No.5 2/11/2011				Stephen L. Erickson
PC-1	CUL-3b	Agree to pay curation fees for any materials collected as a result of the archaeological investigations (survey, testing, data recovery)	Provide the required written documentation to the CPM.	At least 30 days prior to ground disturbance	2/23/11	GenOn	10/26/2010 Submittal 007	2010-1485	Approved 1/11/2011		10/26/10	1/11/2011 Verified MCR No.5 2/11/2011				Stephen L. Erickson
CONS	CUL-4a	If any archaeological monitoring or data recovery activities are conducted during project construction, submit a final Cultural Resources Report (CRR).	Provide the required written documentation to the CPM for review and approval.	Within 90 days after completion of landscaping	f 3/28/12	CULTURAL SPECIALIST			Submittal # 173		9/4/2013					Stephen L. Erickson
CONS	CUL-4b	If cultural materials requiring curation were collected, provide to the CPM a copy of an agreementor other written commitment form.	Provide the required written documentation to the CPM.	Within 90 days after completion o landscaping	f 3/28/12	CULTURAL SPECIALIST			Confirmation email		9/4/2013					Stephen L. Erickson
CONS	CUL-4c	Provide documentation to the CPM confirming that copies of the final CRR have been provided to the SHPO, the CHRIS, the curating institution, if archaedogical materials were collected, and to the Tribal Chairpersons of any Native American groups requesting copies of project-related reports.	Provide the required written documentation to the CPM.	Within 10 days after CPM approva of CRR	I CEC Dependant	CULTURAL SPECIALIST										Stephen L. Erickson
CONS	CUL-4d	If the project is suspended, submit a draft CRR to the CPM for review and approval.	Provide the required written documentation to the CPM for review and approval.	Within 30 days after requesting a suspension	As required	CULTURAL SPECIALIST			Project is not suspended			Nothing required at this time				Stephen L. Erickson
PC-1	<u>CUL-Sa</u>	The CRS shall prepare a WEAP that addresses all issues specified in Condition and provided training to all new workers within their first week of employment at the project site, laydown areas, and along the linear facilities routes.	Provide the draft text and graphics for the training program to the CPM for teview and approval.	At least 20 days	2/23/11	CULTURAL SPECIALIST	10/26/2010 Submittal 007 Submittal 023 Submittal 029 Submittal 032 1/26/2011	2010-1362	Approved 12/10/2010 Submitted WEAP training Video 1/26/2010 Final version sent with the word DRAFT removed 1/28/2011		10/26/2010	12/10/2010 Approved by Email (on file) from J Caswell CEC				Stephen L. Erickson
CONS	CUL-5b	Provde the WEAP Training Acknowledgement forms of workers who have completed the training in the prior month and a running total of all persons who have completed training to date.	Include a running total in MCR.	Monthly	Include in MCR	KIEWIT					Monthly 10th Busness day of each month	Currently No noted issues with any Monthly report				Raja Ponniah
CONS	<u>CUL-6a</u>	Ensure that CRS, alternate CRS or CRMs monitor full time all ground disturbances at project site along the linear facilities routes, and laydown areas, roads, and other ancillary areas. And Ensure that the CRMs kee a daily log of any monitering	As long as no cultural resources are found, Provide daily a statement that "no cultural resources over 50 years of age were discovered" to the CPM as an e-mail	Daily	Daily	CULTURAL SPECIALIST						Verified in Monthly reports in section 2.12. Requirement complete with suspension Approval received per teleconferance and verified by email 9.14.12				Stephen L. Erickson
CONS	CUL-6b	Submit monthly monitoring summary reports of cultural resources related monitoring, created by the CRS as required by the condition.	Include in each MCR a copy of the monthly summary report of cultural resources-related monitoring prepared by the CRS and attach any new DRR 523 A forms completed	Monthly	Include in MCR	CULTURAL SPECIALIST					Monthly 10th Busness day of each month	Currently No noted issues with any Monthly report				Dawn Owens
CONS	<u>CUL-6c</u>	Notify CEC prior to changing or eliminatinating monitoring.	Provide letter or email to CPM for review and approval detailing justification for changing or eliminating monitoring.	At least 24 hours prior to changing level	As required	CULTURAL SPECIALIST	9/10/12 Submittal 123		Notice given Submittal 123			Requirement complete with suspension Approval received per teleconferance and verified by email 9.14.12				Stephen L. Erickson
CONS	<u>CUL-6d</u>	A Native American monitor shall be obtained to monitor ground disturbance in areas and at depths, if any, where the CUL-1 geoarchaeological study identified the potential for buried prehistoric archaeological deposits and anywhere else that if Native American artifacts are encountered during ground disturbance.	Provide the required written documentation to the CPM.	No later than 30 days after discovery	As required	CULTURAL SPECIALIST			As Required in Monthly Reports included in section 2.12		As Required in Monthly Reports included in section 2.12	Requirement complete with suspension Approval received per teleconferance and verified by email 9.14.12				Stephen L. Erickson
CONS	<u>CUL-6e</u>	Submit any comments or information provided by Native Americans in response to the project owner's transmittals of information.	Provide the required written documentation to the CPM.	Within 15 days of receipt	As required	GenOn			As Required in Monthly Reports included in section 2.12		As Required in Monthly Reports included in section 2.12	Requirement complete with suspension Approval received per teleconferance and verified by email 9.14.12				Stephen L. Erickson
PC-1	<u>CUL-7a</u>	Grant authority to hait construction to the CRS, alternate CRS and the CRMs in the event previously unknown cultural resource sites or materials are encountered or if known resources may be impacted in a previously unanticipated manner (discovery).	Provide the CPM and CRS with a letter confirming that the CRS, atternate CRS and CRMs have the authority to hait construction activities in the vicinity of a cultural resource discovery, and that the project owner shall ensure that the CRS notifies the CPM within 34 hours of a discovery, or by Monday moming in the cultural resources discovery occurs between 8:00 AM on Friday and 8:00 AM on Sunday morning.	At least 30 days prior to ground disturbance	2/23/11	GenOn	10/26/2010 Submittal 007	2010-1487	Approved 1/11/2011		10/26/10	1/11/11				Stephen L. Erickson
CONS	<u>CUL-76</u>	Ensure the CRS notifies all Native American groups that expressed a desire to be notified in the event of a discovery and complete a DPR 523 forms as specified in the condition	Unless discovery is treated prescipilibley, Submitt completed DPR 523 forms to CPM for review and approval	Within 24 hours of discovery (48 to notify Native American groups)	f As required	CULTURAL SPECIALIST			Nothing required at this time			Verified in Monthly reports in section 2.12. Requirement complete with suspension Approval received per teleconferance and verified by email 9.14.12				Stephen L. Erickson

		Mirant Marsh Landing CEC Compliance Matrix Based on CEC Final Decision 08 - AFC -03	Color Code Key	Pre-Const	Construction	Commiss.	Operations	To CEC or Agency	Approved by CEC							
Sort Code	Cond. #	Description of Project Owner's Responsibilities	Verification/Action/Submittal Required by Project Owner	Timeframe	Date Due to CEC CPM	Lead Party	Date sent to CEC, CBO or agency	CEC Log # and Status	Comments	Date Submitted to GenOn	Date sent to CEC, CBO or agency2	Approved	СРМ	СВО	Other	Responsible Party
CONS	<u>CUL-8</u>	If soils must be acquired from a non commercial borrow site, the CRS shall survey the borrow site for cultural resources and record on DPR 523 forms and that are identified and convey the results and recommendation for further action to the CPM	Notify the CRS and CPM as soon as it is known that non commercial borrow site will be used and provide documentation of previous archaeological surveys. If none available sate must be surveyed 30 days before any soil borrow activates and submit the survey and recommendation to the CPM.	At least 30 days prior to and non commercial site borrow activities	As required	CULTURAL SPECIALIST			Nothing required at this time			Verified in Monthly reports in section 2.12. Requirement complete with suspension Approval received per teleconferance and verified by email 9.14.12				Stephen L. Erickson
CONS	ELEC-1	Prior to the start of any increment of electrical construction for electrical equipment and systems 480 volts and higher, with the exception of underground duct work and any physical layout drawings and drawings not related to code compliance and life safety, submit for CBO design review and approval the proposed final design, perioritations and ecolutations.	Submit to the CBO for design review and approval the items listed in this condition	At least 30 days prior to start of construction of each increment of electrical construction	As required	KIEWIT			Nothing required at this time			Verified in Monthly reports in section 2.13.				Tharu Nadarajah
CONS	<u>GEN-1</u>	Design, construct, and inspect the project in accordance with the codes listed in the condition.	The project owner shall submit to the CPM and the CBO a statement of verification, signed by the responsible design engineer, attesting that all designs, construction, installation, and inspection requirements of the applicable LORS and the Energy Commission's decision have been met in the area of latify design. The project owner shall provide the CPM a copy of the certificate of occupancy within 30 days of receipt from the CBO.	Five (5) days prior to requesting the issuance of the certificate of occupancy	2/24/13	KIEWIT										Mike Rinehart
PC-2	<u>GEN-2a</u>	Furnish the CPM and the CBO with a schedule of facility design submittals, and master drawings and master specifications list. The master drawings and master specifications list shall contain a list of proposed submittal packages of designs, calculations, and specifications for major structures, systems, and equipment. The schedule shall contain the planned date d date A submittal to the CBO. Provide specific packages to the CPM upon request. Also planned and ealculations for all construction work shall be submitted to the CBO for approval.	Submit to the CBO and to the CPM the schedule, and the master drawings and master specifications list of documents to be submitted to the CBO for review and approval.	At least 60 days prior to the start of rough grading	1/24/11	KIEWIT	11/19/2010 Submittal 016 1/4/11 to the CBO	2010-1726	Approved 12/15/2010	11/18/2010	11/19/2010	CEC Acceptance Per email from J Caswell on 12/15/10 (TN2010- 1726) Additionaly Verified on MCR No. 4	Approved			Sarah Copeland
CONS	GEN-2b	Furnish the CPM and the CBO with an updated schedule of facility design submittals	Provide schedule updates in the monthly compliance report	Monthly	Include in MCR	KIEWIT					Monthly 10th Busness day of each month	Currently No noted issues with any Monthly report				Sarah Copeland
CONS	GEN-3	Make payments to the CBO for design review, plan check and construction inspections based upon a reasonable fee schedule to be negotiated between NCPA and the CBO.	Send copy of CBO's receipt of payment to CPM in next MCR indicating applicable fees have been paid.	Monthly	Include in MCR	GenOn					Monthly 10th Busness day of each month	Currently No noted issues with any Monthly report				Chuck Hicklin
PC-2	<u>GEN-4</u>	Assign a California registered architect, or a structural or civil engineer as the resident engineer (RE) in charge of the project.	Submit to the CBO for review and approval, the resume and registration number of the RE and any other delegated engineers assigned to the project. Notify the CPM of the CBO's approvals of the RE and other delegated engineer(s) within five days of the approval.	At least 30 days prior to start of rough grading	2/23/11	KIEWIT	12/3/2010; To CBO 1 26-11 Submittal 019 Submittal 036	2010-1785	Approved (No Date Given)	11/19/10	12/3/10	2/4/2011 Verified on MCR No. 5 2/11/2011		2/4/2011		Gene Amrhein
PC-2	<u>GEN-5</u>	Assign at least one of each of the following California registered engineers to the project: a civil engineer; a solls, geotechnical, or civil engineer experienced and knowledge the product to be athen a structure and engineer (and the geotechnical design competent and protein in the design of power plant structures and equipment to upports; a mechanical engineer; and an electrical engineer.	Submit to the CBO for review and approval, resumes and registration numbers of the responsible engineers. Notify the CPM of the CBO's approvals of the responsible engineers within five days of the approval.	At least 30 days prior to start of rough grading	2/23/11	KIEWIT	To CBO 1/17/11 To CEC 2/16/2011 Submittal 036 6/28/2011 addtnl Submittal 052 Submittal 057		CBO Approved 2-16-11 CEC Approved 3/16/2011 Submitted Tharu Nadaraj (Electrica) and Chad Enders (Civil) for approval 6/28/2011 Mr. Nadaraj and Mr. Enders resumes approved 8/12/11 Submitted Gen Amthein, Chad Enders and Shong Liu for Design Engineer 8/15/2011	11/30/10	1/17/11	2/16/2011 Verified through CBO Returns and MCR No.7 4/16/2011		2/16/2011		Jake Albers
CONS	<u>GEN-6</u>	Assign to the project, qualified and certified special inspector(s) who shall be responsible for the special inspections required by the 2007 CBC.	Submit to the CBO for review and approval, with a copy to the CPM, the name(s) and qualifications of the certified weld inspector(s), or other certified special inspector(s) assigned to the project	At least 15 days prior to start of an activity requiring special inspection	As required	KIEWIT	To CBO 2/2/11 Sent to CE 9/23/2011 Submittal 064 Submittal 065		CBO Approved 2-24-11 9/23/2011 Sent Quals to OEC for Jay Locatelli, Micah Ek, Jeffrey Rooks, Jason Burris, Ryan Doyel, and Laura Johnson. Also sent CBO approvals for Jahn Sasser, Stanley Silva, and Anselmo De Haro. CEC approval 10/5/11.		2/2/11	2/24/2011 Verified MCR No.7 4/16/2011		2/24/2011		Dennis Chambers
CONS	<u>GEN-7</u>	If any discrepancy in design and/or construction is discovered in any engineering work that has undergone CBO design review and approval, the project owner shall document the discrepancy and recommend required corrective actions.	Transmit a copy of the CBO's approval of any corrective action taken to resolve a discrepancy to the CPM in the next monthly compliance report. If any corrective action is disapproved, the project owner shall advise the CPM, within five days, of the reason for disapproval and the revised corrective action to obtain CBO's approval.	Monthly	Include in MCR	KIEWIT					Monthly 10th Busness day of each month	Currently No noted issues with any Monthly report				Gene Amrhein to communicate any CBO issues back to KC.
CONS	<u>GEN-8</u>	Obtain the CBO's final approval of all completed work that has undergone CBO design review and approval. Request the CBO to inspect the completed structure and review the submitted documents. Notify the CPM where obtaining the CBO's final approval. Retain one set of approved engineering plans, specifications, and calculations (chicking all approved change) at the project site or at another accessible location during the operating life of the project. Electronic copies of the approved plans, specifications, and marked-up as-builts shall be provided to the CBO for retention by the CPM.	final inspection, and (b) a signed statement that the work conforms to the	Within 15 days of completion of any work	As required Include in MCR	KIEWIT			Submittal as available in Monthly reports in Section 2.20			Currently No noted issues with any Monthly report				Raja Ponniah
PC-2	<u>GEO-1</u>	Specifically include in the Soits and Engineery Report, laboratory test data, associated geotechnical engineering analyses, and a thorough discussion of the potential for liquidation and associated lateral spread, and dynamic compaction. The report should also include recommendations for ground improvement and or foundation systems necessary to migrate these potential geologic hazards, if present.	Include in the application for a grading permit a copy of the Solis Engineering Report which address the potential for liquetaction and associated lateral spread, astellaner due to compressible solis, dynamic company on the spread of the analysis application of the standard company of the spread of the analysis application of the spread project foundation and grading plant design of review and comment by the Chief Building Official (CBO)	At least 30 days prior to the start of grading	2/23/11	KIEWIT	2/19/2011 to CEC and CBO Submittal 037		Approved 3/28/2011	2/18/11	2/19/11	3/28/2011 CEC agrees that all HAZ submittals made to date have been approved excepting HAZ-8 per email verification 8/24/12				Raja Ponniah Randy Dixon

		Mirant Marsh Landing CEC Compliance Matrix														
		Based on CEC Final Decision 08 - AFC -03	Color Code Key:	Pre-Const	Construction	Commiss.	Operations	To CEC or Agency	Approved by CEC							
Sort Code	Cond. #	Description of Project Owner's Responsibilities	Verification/Action/Submittel Required by Project Owner	Timeframe	Date Due to CEC CPM	Lead Party	Date sent to CEC, CBO or agency	CEC Log # and Status	Comments	Date Submitted to GenOn	Date sent to CEC, CBO or agency2	Approved	СРМ	СВО	Other	Responsible Party
OPS	<u>HAZ-1</u>	Do not use any hazardous material in any quantity or strength not listed in Appendix B unless approved in advance by the CEC CPM.	Provide to the CPM, in the Annual Compliance Report, a list of hazardous materials contained at the facility.	Annually	Include in the ACR	NRG	6/25/13 Submittal 165 O&M HMBP to the CEC									David Frandsen
CONS	<u>HAZ-2</u>	Concurrently provide and updated Business Plan, and updated Spill Prevention Control, and Courtermessure Plan, and an updated Risk Management Plan to CCCHSD-HMP, and the CPM for review. Refert all dranges in doc and provide copies to CCCHSD-HMP, CCCFPD and the CPM	Provide a copy of the final updated Business Plan and Updated SPCC plan to CPM for approval. Provide the final RMP to CCHSD+MMP and the CCPPD for information and to the CPM for approval	At least 30 days prior to receiving any hazardous material on site	10/14/12	GenOn	7/11/12 Submittal 111 8/17/12 Submittal 118 9/17/12 Submittal 126		Draft RMP sent to the CEC on 7/11/2012 Updated construction SPCC and HMBP plans submitted to the CEC. 8/17/2012	9/17/12		Per teleconferance on 8/23/12 Kiewit plan is acceptable through construction CEC agrees that all HAZ submittals made to date have been approved excepting HAZ-8 per email verification 8/24/12		c	CCHSD-HMP and CCCFPD	Diane Griffin
CONS	<u>HAZ-3</u>	Develop and implement a Salety Management Plan (SMP) for the delivery of aqueous ammonia and other liquid hazmat by tanker truck.	Submit the plan to the CPM for review and approval.	At least 30 days prior to delivery of any hazardous material to the facility	9/30/12	GenOn	10/9/2012 Submittal 131					CEC agrees that all HAZ submittals made to date have been approved excepting HAZ-8 per email verification 8/24/12				Tom Bertolini
CONS	HAZ-4	Design ammonia storage facility to either ASME Pressure Vessel Code and ANSI K61.6 or to API 620. Tanks shall be protected by a secondary containment basin capable of holding 125% of the storage volume	Submit final design drawings and specifications for the ammonia storage tank and secondary containment basin to the CPM for review and approval	At least 60 days prior to delivery of aqueous ammonia	8/31/11	GenOn - Tank Kiewit- Secondary containment	6/19/2012 Submittal 108 110					Verified as accepted per Email notice from CEC MS. C Stora on 9/4/2012				Jake Albers Dave Hammond
CONS	HAZ-5	Direct all vendors delivering aqueous ammonia to the site to use only tanker truck transport vehicles that meet or exceed the specifications of DOT Code MC-307.	Submit copies of notification letter to supply vendors indicating the transport vehicle specs to the CPM for review and approval.	At least 30 days prior to reciept of aqueous ammonia on site	10/1/12	GenOn	8/3/2012 Submittal 113					Verified as accepted per Email notice from CEC MS. C Stora on 9/4/2012				Tom Bertolini
CONS	HAZ-6	Direct all vendors delivering any hazardous material to the site to use only the route approved by the CPM.Obtain approval of the CPM if an alternate route is desired.	Submit copies of the required transportation route limitation direction to the CPM for review and approval.	At least 60 days prior to reciept of any hazardous material on site	9/1/13	GenOn	8/3/2012 Submittal 113					Verified as accepted per Email notice from CEC MS. C Stora on 9/4/2012				Tom Bertolini
PC-2	<u>HAZ-7</u>	Prepare a site-specific construction security plan for the construction phase which addresses the items in the Condition.	Notify the CPM that a site-specific construction security plan is available for review and approval.	At least 30 days prior to start of construction	4/1/13	KIEWIT	11/24/2010 Submittal 017	2010-1731	Approved (No Date Given)	11/30/10	11/24/10	2/4/2011 CEC agrees that all HAZ submittals made to date have been approved excepting HAZ-8 per email verification 8/24/12				Raja Ponniah
CONS	HAZ-8a	Prepare a site-specific security plan for the commissioning and operational phases which addresses all the items in the Condition.	Notify the CPM that a site-specific operations site security plan is available for review and approval.	At least 30 days prior to reciept of hazardous materials on site	10/1/12	GenOn	8/23/2012 Submittal 121 9/17/12 Submittal 126		Letter only due to security needs and FOI requests.		8/22/12	August 22 2012 letter submitted and plan is on file				Kirk Emmons
OPS	<u>HAZ-8b</u>	Include a statement that all current project employee and appropriate contractor background investigations have been performed, and that updated certification statements have been appended to the operations security plan. Also include a statement that the operations security plan includes all current hazardous materials transport vendor certifications for security plan and employee background investigations.	Provide information for inclusion in annual compliance report.	Annually	Include in the ACR	NRG			Reports submitted annually.							Dan Leach
CONS	MECH-1a	MAJOR PIPING 4. PLUMBING SYSTEMS: Submit for CBO design review and approval the proposed final design, specifications and calculations for each plant major piping and plumbing system listed in the CBO approved master drawing and master specification list.	Submit to the CBO for design review and approval the final plans, specs, and catcs for each major plant piping and plumbing system listed in Facility Design Table 2, including a copy of the signed and stamped statement from the responsible mechanical engineer certifying compliance with LORS	At least 30 days prior to the start of any piping or plumbing construction	As required	KIEWIT					MCR	Approved in monthly installments included in Monthly reports under section 2.21				Jake Albers
CONS	MECH-1b	Upon completion of construction of any such major piping or plumbing system, the project owner shall request the CBO's inspection approval of that construction.	Provide the required written documentation to the CPM.	Monthly	Include in MCR	KIEWIT					Monthly 10th Busness day of each month	Currently No noted issues with any Monthly report				Raja Ponniah
CONS	MECH-2a	PRESSURE VESSELS: Submit for CBO design review and approval the proposed final design, specifications and calculations for each plant pressure vessel listed in the CBO approved master drawing and master specification list.	Submit to the CBO for design review and approval the final plans, specs, and calcs, including a copy of the signed and stamped statement from the responsible mechanical engineer certifying compliance with LORS	At least 30 days prior to start of onsite fabrication or installation of any pressure vessel	As required	KIEWIT					MCR	Approved in monthly installments included in Monthly reports under section 2.22			Cal-OSHA	Jake Albers
CONS	MECH-2b	Upon completion of construction of pressure vessels, the project owner shall request the CBO's inspection approval of that construction.	Provide the required written documentation to the CPM.	Monthly	Include in MCR	KIEWIT					Monthly 10th Busness day of each month	Currently No noted Issues with any Monthly report				Raja Ponniah
CONS	MECH-3	HVAC SYSTEMS: Submit for CBO design review and approval the proposed final design, specifications and calculations for each HVAC system listed in the CBO approved master drawing and master specification list.	Submit the calcs, plans, and specs to the CBO, including a copy of the signed and stamped statement from the responsible mech engr certifying compliance with CBC and other applicable codes, with a copy of transmittal to CPM.	At least 30 days prior to start of construction of any HVAC or refrig system	As required	KIEWIT					MCR	Approved in monthly installments included in Monthly reports under section 2.22				Jake Albers

		Mirant Marsh Landing CEC Compliance Matrix														
		Based on CEC Final Decision 08 - AFC -03	Color Code Key:	Pre-Const	Construction	Commiss.	Operations	To CEC or Agency	Approved by CEC							
Sort Code	Cond. #	Description of Project Owner's Responsibilities	Verification/Action/Submittel Required by Project Owner	Timeframe	Date Due to CEC CPM	Lead Party	Date sent to CEC, CBO or agency	CEC Log # and Status	Comments	Date Submitted to GenOn	Date sent to CEC, CBO or agency2	Approved	СРМ	сво	Other	Responsible Party
PC-1	NOISE-1	Notify all residents within one mile of the site and one-half mile of the linear facilities, by mail or other effective means, of the commencement of project construction. Extabilish a telephone number for use by the public to report any undexisable notes conditions associated with the construction and operation of the project and include that telephone number in the above notice. The telephone number shall be posted at the project site during construction in a manner visible to passetup and maintained until project hab been prestrional for one year.	Transmit to the CPM a statement, signed by the project owner's project manager, stating that the above notification has been performed and describing the method of that notification, verying that the telephone number has been established and posted at the site, and giving that telephone number.	At least 15 days prior to the start of ground disturbance	3/10/11	GenOn	12/14/2010 Submittal 22	2010-1903	Approved (No Date Given)		12/14/10	2/4/2011 Verified as accepted in MCR MCR No.4 MCR 17 MCR No. 21				Stephen L. Erickson
CONS	NOISE-2	Throughout the construction and operation of the project, document, investigate, evaluate, and attempt to resolve all project-related noise complaints. Noise Complaint Resolution process will be used.	File a Noise Complaint Resolution Form with the City and the CPM documenting resolution of the compliant.	Within 5 days of receiving a noise compliant	As required	K&G	2/4/2011 Submittal 034		Received noise complaint 1/31/2011. Submited form to the CEC 2/4/2011							Raja Ponniah
PC-1	NOISE-3	Submit a noise control program and statement signed by project manager verifying that noise control program will be implemented throughout construction of the project. The noise control program must comply with applicable OSHA and Cal-OSHA standards.	Submit a noise control program and project manager's verification letter to the CEC CPM for review and approval.	At least 30 days prior to ground disturbance	2/23/11	KIEWIT	11/19/2010 Submittal 016 1/4/11 to the CBO	2010-1727	Approved 12/15/2010		11/19/2010	CEC acceptance per email (TN2010-1727) 12/15/2010 Also Verified as accepted MCR No.4				Raja Ponniah
СОММ	<u>NOISE-4a</u>	Project design will include noise mitigation measures to ensure that noise levels due to operation of the project atone will not exceed an hourly average of 54 dBA at or near LT-1 and 45 dBA at or near LT-2; No single piece of equipment shall be allowed to stand out as a source of noise that draws legitimate compliaints.	Conduct a community noise survey at monitoring location LT-1, LT-2, or at a closer location acceptable to the CPM. This survey during the power plants full-load operation shall also include measurement of one-third octave band sound pressure levels.Conduct a survey of noise at monitoring locations.	Within 30 days of project's first achieving a sustained output ol 85% or greater of rated capacity	1/22/12	KIEWIT	7/8/13 CEC Submittal 167									Jake Albers Jason Lockwood
СОММ	<u>NOISE-4b</u>	Submit a summary report of the survey to the CPM. Included in the survey report shall be a description of any additional mitigation measures necessary to achieve compliance with the above listen does limit, and a schedule, subject to CPM approval, for implementing these measures. When these measures are in place, the project owner shall repeat the noise survey.	Submit required info to the CPM.	Within 15 days after completing noise survey	2/6/12	KIEWIT	7/8/13 CEC Submittal 167									Jake Albers Jason Lockwood
СОММ	NOISE-5	Conduct an occupational noise survey to identify the noise hazardous areas in the facility when plant reaches 85% of rated capacity or greater	Prepare a report of the survey results and, if necessary, identify proposed mitigation measures that will be employed to comply with the applicable California and federal regulations.	Within 30 days after completing survey	2/21/12	KIEWIT	7/8/13 CEC Submittal 168									Doug King
PC-1	<u>NOISE-6</u>	Heavy equipment operation and noisy construction work relating to any project leatures, including pile driving, shall be restricted to the times delineated below, unless a water has been issued by the City of Antoch to ratemative construction hour limitations (specified to be Monday through Saturday 6 00 a.m. to 7:00 p.m., and Saturdays and biologies 900 a.m. to 5:00 p.m.). Hourings through Fridger 7:00 a.m. to 6:00 p.m. Weekends and holidays 9:00 a.m. to 5:00 p.m. Hour toxica dher engine-powerd equipment hab the equipped with adequate millers. Haul trucks shall be operated in accordance with posted speed limits. Truck engine exhaust brake use shall be limited to emergencies.	Transmit to the CPM a statement, signed by the project owner's project manager, acknowledging that the above restriction will be observed throughout the the constaution of the project. If waiver is issued by the city it should be provided to the CPM for review and approval, also verified MCR No.4 MCR 17 MCR No. 21	Prior to Ground Distrubance	2/23/11	KIEWIT	11/19/2010 Submittal 016 5/5/2011 Submittal 047 5/19/2011 Submittal 049 12/28/2011 Submittal 083 April 27, 2012 Submittal 099	2010-1728	Approved 12/15/2010 4/22/20115/ubmitted request for Waiver for well drilling and foundation poors. 5/19/2011 Submitted request for waiver for well drilling in July and Aug. Submitted hours for 0700-2400 12/29/2011 Approved for request 4/27/2011. Approved 5/4/2012.		11/19/2010	Approved by CEC 12/15/10 by email from J Caswell (TN2010-1228) also 5/4/2012. with suspension Approval received per teleconferance and verified by email 9.14.12. Also verified MCR No.4 MCR 17 MCR No.21				Raja Ponniah
PC-1	<u>PAL-1a</u>	Provide the CPM with the resume and qualifications of the Palaontological Resource Specialist (PRS) for review and approval.	Submit the resume, references, and statement of availability to the CPM for review and approval.	At least 60 days prior to ground disturbance	1/24/11	GenOn	9/29/2010 Submittal 003 4/22/2011	2010-1260 10/5/2010	Approved 9/30/2010 New Monitor Annette Conrelius 8/12/2011 submitted resume for Teresa Butler.		9/29/2010	11/29/2010 Email acceptance from CEC (On File) Also Verified as accepted per Section 4.0 in MCR No.2 with suspension Approval received per teleconferance and verified by email 9.14.12				Stephen L. Erickson
PC-1	PAL-1b	Provide a letter with resumes naming articipated monitors stating they meet mimimum quals for monitoring.	Submit the requested into to the CPM .	At least 20 days prior to ground disturbance	3/5/11	GenOn	11/2/2010 Submittal 003 Submittal 010 Submittal 045 Submittal 056	2010-1565	Approved (No Date Given)		11/2/2010	11/29/2010 Email acceptance from CEC (On File) also per section 4.0 MCR No.5 on 2/4/2011 & 2/11/2011 with suspension Approval received per				Stephen L. Erickson
PC-1	PAL-2	Provide to the PRS and the CPM, for approval, maps and drawings showing the footprint of the power plant, construction laydown areas and all related facilities.	Provide maps and drawings to the PRS and CEC CPM	At least 30 days prior to ground disturbance	2/23/11	GenOn	12/2/2010 Sumbittal 21		Approved (No Date Given)		12/2/2010	2/4/2011 Verified as accepted MCR No.5 2/11/2011 with suspension Approval received per teleconferance and verified by email 9.14.12				Stephen L. Erickson
PC-1	PAL-3	The PRS shall prepare and submit a Paleontological Resources Monitoring and Mitigation Plan (PRMMP) to identify general and specific measures to minimize potential impacts to significant paleontological resources.	Provide the PRMMP to the CEC CPM, including an allidavit of authorship by the PRS and acceptance of the PRMMP by the project owner evidenced by a signature.	At least 30 days prior to ground disturbance	2/23/11	PRS	11/4/2010 Submittal 011 Final 12/14/2010 Submittal 022	2010-1577	Ammended 7/26/10 Attidavit not required. Approved 12/21/2010		11/4/2010	CEC Acceptance by Email from J Caswell 11/29/2010 (On File) Additional Verificationper acceptances of section 4.0 of MCR No.3 with suspension Approval received per teleconferance and verified by email 9.14.12				Stephen L. Erickson

		Mirant Marsh Landing CEC Compliance Matrix Based on CEC Final Decision 08 - AFC -03	Color Code Key:	Pre-Const	Construction	Commiss.	Operations	To CEC or Agency	Approved by CEC							
Sort Code	Cond. #	Description of Project Owner's Responsibilities	Verification/Action/Submittal Required by Project Owner	Timeframe	Date Due to CEC CPM	Lead Party	Date sent to CEC, CBO or agency	CEC Log # and Status	Comments	Date Submitted to GenOn	Date sent to CEC, CBO or agency2	Approved	СРМ	сво	Other	Responsible Party
PC-1	<u>PAL-4</u>	If deemed needed, the PRS shall prepare and conduct weekly CPM-approved training for all project managers, construction supervisors and workers who are involved with or operate ground disturbing equipment or tools.	Provide the WEAP materials to the CPM including: brochure, reporting procedures, script, and final video.	At least 30 days prior to ground disturbance	2/23/11	PRS	10/26/2010 Submittal 008 Submittal 023 Submittal 029 Submittal 032 1/26/2011	2010-1489	APPROVED ON GOING 11/29/2010 Submitted WEAP training video 1/28/2011 Unapproved with combination of all 3 ology sections into one booklet. 2/1/2011 Returned for uniformity reasons and a request to include section on local laws and ordinances. Approved 2/8/2011		10/26/2010	CEC Acceptance by Email from J Caswell 11/29/2010 (On File) Additional Verificationper acceptances of section 4.0 of MCR No. 3 with suspension Approval received per teleconferance and verified by email 9.14.12				Stephen L. Erickson
CONS	PAL-5	Ensure that the PRS and PRM(s) monitor consistently with the PRMMP, all construction-related grading, excavation, trenching, and auguring in areas where potentially lossil-bearing materials have been identified.	Paleo monitors shall provide monthly summaries for inclusion in MCR.	Monthly	Include in MCR	PRS	8/9/12 Submittal 117		Letter Submitted 8/15/2012 requesting closure to monitoring due to age of fossils already recovered.		Monthly 10th Busness day of each month	Currently No noted Issues with any Monthly report				Dawn Owens
CONS	Pal-6	Through the designated PRS, ensure that all components of the PRMMP are adequately performed (see list of activities included in Condition).	Maintain in compliance file copies of signed contracts or agreements with the designated PRS and other qualified research specialists. Maintain these files for a period of three years after completion and approval of the CPM-approved PRR required bu PAL-07.	As required	As required	PRS						Verified as accepted per Email notice from CEC MS. C Stora on 9/4/2012				Stephen L. Erickson
CONS	<u>PAL-7</u>	Ensure preparation of a Paleontological Resources Report (PRR) by the designated PRS to be completed following completion of ground disturbing activities.	Submit the PRR under confidential cover to the CPM.	Within 90 days after completion of ground disturbing activities	f 3/28/12	PRS			Submittal # 174		9/4/2013					Stephen L. Erickson
PC-2	<u>SOCIO-1</u>	Pay the one-time statutory school development fee to the Antioch Unified School District as required by Education Code Section 17620	Provide the CPM proof of payment of the fee	At least 30 days prior to start of project construction	4/1/13	GenOn	2/4/2011 Submittal 034 2/2/2012 Submittal 087		Approved (No Paperwork Given) Submited additional payment 2/2/2012	2/4/2011	2/4/2011	2/9/2011 Verified MCR No.6 3/14/2011				Dawn Owens
PC-1	Soll & Water- 1a	Coordinate with the Water Board as necessary develop and implement a construction SWPPP	Submit to the CPM copies of all correspondence with the Water Control Board regarding the SWPPP within 10 days of receipt.	No later than 30 days prior to start of site mobilization	1/16/11	KIEWIT	1/5/2011 Submittal 025		Approved (No Date Given)		1/5/2011	2/4/2011 Verified MCR No.6 3/14/2011			RWQCB	Raja Ponniah
PC-1	Soil & Water- 1b	Develop and implement a Storm Water Pollution Prevention Plan (construction SWPPP) for the LEC site, laydown areas, and on-site linear facilities. Submit to the CPM a copy of the construction SWPPP. Info should include a copy of the Notice of Intent for Compliance with the General NPDES permit	Submit to the CPM a copy of the NOTICE OF INTENT FOR COMPLIANCE with the General NPDES permit.	No later than 60 days prior to site mobilization	12/17/10	KIEWIT	1/5/11		Approved (No Date Given)	12/1/2010	1/5/2011	2/4/2011 Verified MCR No.6 3/14/2011				Raja Ponniah
PC-1	Soil & Water- 2a	Obtain CPM approval for a site-specific Drainage, Erosion, and Sedimentation Control Plan (DESCP)	Submit a copy of the DESCP to the CPM along with evidence from Contra Costa County that the DESCP meets the requirements of Contra Costa Clean Water Program.	No later than 30 days prior to the start of site mobilization	1/16/11	KIEWIT	1/24/2011 Submittal 028	2011-0158	Approved (No Paperwork Given)	12/1/2010	1/24/2011	2/4/2011 Verified MCR No.6 3/14/2011			Contra Costa County	Raja Ponniah
PC-2	Soil & Water- 2b	Coordinate with Contra Costa County to ensure that the DESCP meets local requirements for a post-construction Storm Water Control Plan.	The DESCP shall meet local requirements for a post-construction Storm Water Control Plan.	No later than 30 days prior to the start of construction.	3/20/11	KIEWIT	2/19/2011 Submittal 37		Approved 3/28/2011	11/29/2010	2/19/2011	3/28/2011 Verified MCR No.7 4/16/2011			Contra Costa County	Raja Ponniah
CONS	Soil & Water- 2c	Monitor and Maintain effective drainage, erosion and sediment control measures during construction	Provide Analysis of effectiveness of drainage, erosion and sediment control measures and the results of monitoring and maintain activities in MCR	Monthly	Include in MCR	KIEWIT					Monthly 10th Busness day of each month	Currently No noted issues with any Monthly report				Raja Ponniah
CONS	Soil & Water- <u>3</u>	If groundwater is encountered during construction or operation: comply with the requirements of the CVRWOCB Order NO. R5-2008-0081 for Waste Discharge Requirements for Dewatering and Other Low threat Discharges to Surface Waters.	Submit a complete Notice of Intent (NOI) to obtain coverage under CVRWOCB Order No. R5-2008-0081. Submit copies to the CPM of all correspondence between the project owner and the CVRWOCB regarding Order No. R5-2008-0081 within 10 days of its receipt or submittal.	Prior to any groundwater discharge or dewatering activities	As required	KIEWIT	11/9/2011 Submittal 074 11/23/2011 Submittal 077 1/5/2012 Submittal 084 5/10/12 Submittal 101		Provided NOI from RWB 11/9/2011. Addnl 11/23/2011		11/9/11, 11/23/11, 5/10/12	Verified as accepted per Email notice from CEC MS. C Stora on 9/4/2012			RWQCB	Raja Ponniah
CONS	Soil & Water- <u>4</u>	Comply with the requirements of the General National Pollutant Discharge Elimination System (NPDES) Parmit for Discharges of Storm Water Associated with Industrial Activity (WQO 97-03-DWQ).	Develop andsubmit an Industrial SWPPP for the operation of the MLGS. Submit copies to the CPM of all correspondence between the project owner and the Central Valley Regional Water Quality Control Board regarding the industrial SWPPP within 10 days of its receipt or submittal.	Prior to commercial ops	12/23/11	GenOn	4/25/2013 Submittal 161								RWQCB	Diane Griffin Raja Ponniah
CONS	Soil & Water-5a	Provide 2 copies of the executed Water Water Discharge Agreement with DDSD for the king team discharge of all waterwater streams for the MLGS to DDSD waterwater treatment facilities. Shall specify Paek discharge rate of 118 gpm. Do not connect to City of Articoch waterwater priptine along Witter Are wito the final agreement in place and submitted to CPM	Submit 2 copies of the of the executed agreement for the discharge of wastewater form the MLGS	No later than 60 days prior to connection the DDSD wastewater pipline	9/1/11	GenOn	3/12/2012 Submittal 094 3/20/2013 Submittal 154		Approved by CEC per email response	3/12/2012	3/12/2012 Submitted 2 copies of signed Permit on 3/20/2013	Verified as accepted per Email notice from CEC MS. C Stora on 9/4/2012				Dawn Owens

		Mirant Marsh Landing CEC Compliance Matrix Based on CEC Final Decision 08 - AFC -03	Color Code Key.	Pre-Const	Construction	Commiss.	Operations	To CEC or Agency	Approved by CEC							
Sort Code	Cond. #	Description of Project Owner's Responsibilities	Verification/Action/Submittal Required by Project Owner	Timeframe	Date Due to CEC CPM	Lead Party	Date sent to CEC, CBO or agency	CEC Log # and Status	Comments	Date Submitted to GenOn	Date sent to CEC, CBO or agency2	Approved	СРМ	сво	Other	Responsible Party
OPS	Soil & Water	During operation an monitoring reports provided to DDSD shall also be provided to the CPM.	Submit any wasterwater quality monitoring reports required by DDSD, and a full explanation of corrective actions taken if a violation occurs to the CPM in the annual compliance report	Annually	Include in the ACR	NRG			Reports submitted annually.							David Frandsen
OPS	Soil & Water 5c	Notify the CPM of any violations of discharge limits	Submit any notice of violations from DDSD to the CPM and fully explain the corrective actions taken in the annual compliance report	Within 10 days of receipt of violation	As required	NRG										David Frandsen
CONS	Soil & Water	Install and Maintain metering devices as part of the water supply and distribution system to monitor and record in gallons per the volume of ground water and potable water supplied to the MLGS.	Submit Evidence to the CPM that metering devices have been installed and are operational on groundwater wells, potable eater and recycled water (if applicable) pipelines serving the project.	At least 60 days prior to use of any water source for	9/30/11	KIEWIT	9/21/12 Submittal 130					Submittal evidentury only no approval required				Raja Ponniah
OPS	Soil & Water 6b		Provide (1) a report on the service testing and calibration of the metering devices, (2) a water use summary report which is based on and distinguished between groundwater, potable water and recycled water, (3) copies of meter accords for the CIV of Anicoh documented the volume of potable water supplied over the previous year as specified (4) Brackish groundwater sample laboratory test ests) (4 in years where ground water is used) (5) data or into describing the water conservation program w/ estimates of the annual water saved in the AGR	operation Annually	Include in the ACR	NRG			Reports submitted annually.							Dan Leach
CONS	Soil & Water <u>6c</u>	Provide evidence to the CPM that the City has agreed to supply emergency backup water to the project in sufficient quantities to meet the projects needs at a flow rate comparable with the flow rate provide by one on site well	Submit to the CPM evidence that city water meters are installed and are operational. And proof that the City can deliver alternative water the site in the event of an emergency interruption at a flow rate of 420gpm	No later than 30 days prior to installing a connection to the City of Antioch potable water main	9/1/11	GenOn	9/29/2011 Submittal 067 Additional submittal 10/11/2011 Submittal 069		Provided copies of correspondence regarding supply of city water.			Verified as accepted per Email notice from CEC MS. C Stora on 9/4/2012				Dawn Owens
	Soli & Water 6d	If Primary Alternative water source is approved by CPM to be City of Antioch Fresh Water Supply. (1)Pay fee equal to no more than \$1,000 AF of City of Antioch Water consumed annually. (2) A payment of \$15,000 shall be made to the city to offset water used during construction.	Provide evidence that brackish groundwater is environmentally undestrable or economical unscund. Provide proof that the initial water conservation fee of \$15,000 was paid to the city of Antioch.	Prior to site operations	4/1/13	GenOn	9/29/2011 Submittal 067		Provided evidence of \$15,000 payement to the city.	9/18/2012	Sent by Email to CEC PM C Strora 9/18	9/1912 Email confirmation to Dawn confirmation				Dawn Owens
OPS	Soil & Water 6e	If Primary Alternative water source (City of Antioch Water) is being used in operation, Pay an annual fee of \$1,000' AF of City of Antioch Water consumed annually	Calculate the annual use payment at the rate of \$1,000/ AF of fresh water reported annual in in the ACR. Pay the amount confirmed by the CPM	No later than 60 days following the approval of the ACR	As required	NRG			Paid annually in May.							Dan Leach
CONS	STRUC-1a	Prior to the start of any increment of construction, submit to the CBO for design review and approval the proposed lateral force procedures for project structures and equipment identified in the CBO-exproved master drawing and master specification list. Must include terms within this condition	Construction of any structure or component shall not begin until the CBO has approved the lateral force procedures to be employed in designing that structure or component. Submit to the CBO the final design plans, spec and calcs with a copy of the transmittal letter to the CPM.	At least 60 days prior to start of any structure or	, As required	KIEWIT						Verified as accepted per Email notice from CEC MS. C Stora on 9/4/2012				Reid Strain
CONS	STRUC-1b	Submit to the CPM a copy of a statement from the CBO that the proposed structural plans, specifications, and calculations have been approved and comply with the requirements set forth in applicable engineering LORS.	Submit required info to the CPM.	Monthly	Include in MCR	KIEWIT					Monthly 10th Busness day of each month	Currently No noted issues with any Monthly report				Reid Strain
CONS	<u>STRUC-2</u>	Submit to the CBO the required number of sets of the documents related to work that has undergone CBO design review and approval related to concrete cylinder strength test reports and por sign-off sheets, bot trouge and field veli rejunction reports, and other reports covering structural activities requiring special inspections in accordance with CBC.	If discrepancies are found, within 5 days the Project Owner shall prepare and submit an NCR to the CBO with a copy of the transmittal letter to the CPM. Within 5 days of resolution, the Project Owner shall submit a copy of the correction action to the CBO and CPM. The CBO's approval or disapproval shall be submitted to the CPM within 15 delays.	As required	As required	KIEWIT						Verified by CBO approvals and documented in Monthly reports section 2.26				Dennis Chambers
CONS	STRUC-3	Submit to the CBO design changes to the final plans required by the CBC, including the revised drawings, specifications, calculations, and a complete description of, and supporting rationale for, the proposed changes, and shall give	Notify the CBO of the intended filing of design changes, and notify the CPM in the MCR of the CBO's approval of the revised plans.	Monthly	Include in MCR	KIEWIT			No inpending changes		Monthly 10th Busness day of each month	Currently No noted issues with any Monthly report				Sarah Copeland
CONS	STRUC-4	to the CBO prior notice of the infended filing. Tanks and vessels containing quantities of toxic or hazardous materials exceeding amounts specified in the 2007 CBC shall, at a minimum, be designed to comply with the requirements of that chapter.	Submit to the CBO for design review and approval the final plans, specs, and cates, including a copy of the signed and stamped statement from the responsible engineer certifying compliance with LORS	At least 30 days prior to the start of installation of the tanks or vessels	As required	GenOn - Ammonia Tank KIEWIT - All Other						Verified by CBO approvals and documented in Monthly reports section 2.28				Jake Albers Dave Hammond
CONS	TLSN-1	Construct the proposed transmission line according to the requirements of California Public Utility Commission's GD-95, GD-92, GD-93, DT, Telle 8, and Group 2, High Volges Existencia Safety Orders, Section 2700 through 2774 of the California Code of Regulations, and Practic Gas and Electric's EMF-reduction guidelines.	Submit to the CPM a letter signed by a CA registered EE affirming that the line will be constructed according to the requirements set forth in the Condition.	At least 30 days prior to starting construction of proposed new lines	4/1/12	KIEWIT	4/13/12 Submittal 097				4/13/2012	Verified as accepted per Email notice from CEC MS. C Stora on 9/4/2012				Luke Goss
CONS	TLSN-2	Every reasonable effort will be made to identify and correct, on a case-specific basis, any compliants of interference with radio or TV signals from operation of the proposed line and associated switchyard.	Submit to the CPM a letter signed by a CA registered EE affirming the project owners intention to comply with this requirment.	At least 30 days before starting operation of either line option	8/22/12	KIEWIT	8/21/2012 Submittal 120				8/21/2012	Verified as accepted per Email notice from CEC MS. C Stora on 9/4/2012				Luke Goss
CONS	<u>TLSN-3</u>	Use a qualified individual to massure the strengths of the electric and magnetic fields from the line at the points of maximum intensity along the proposed route. The massurements shall be made before and after energization according to ANSI/IEEE standard procedures. These measurements shall be completed not later than six months after the start of operations.	File copies of the pre-and post-energization measurements with the CPM.	Within 60 days after completion of measurements	11/12/12	KIEWIT	7/12/13 CEC Submittal 169									Doug King
CONS	<u>TLSN-4</u>	Ensure that the rights-of-way of the proposed transmission line are kept free of combustible material, as required under the provisions of Saction 4232 of the Public Resources Code and Section 1250 of Title 14 of the California Code of Regulations.	Transmit to the CPM a letter affirming the intention to comply with this condition.	At least 30 days before the start of operations	8/24/2012 Submittal	GenOn	8/22/2012 Submittal 122				8/22/2012	Verified as accepted per Email notice from CEC MS. C Stora on 9/4/2012				Randy Dixon

		Mirant Marsh Landing CEC Compliance Matrix														
		Based on CEC Final Decision 08 - AFC -03	Color Code Key.	Pre-Const	Construction	Commiss.	Operations	To CEC or Agency	Approved by CEC							
Sort Code	Cond. #	Description of Project Owner's Responsibilities	Verification/Action/Submittal Required by Project Owner	Timeframe	Date Due to CEC CPM	Lead Party	Date sent to CEC, CBO or agency	CEC Log # and Status	Comments	Date Submitted to GenOn	Date sent to CEC, CBO or agency2	Approved	СРМ	сво	Other	Responsible Party
CONS	TLSN-5	Ensure that all permanent metallic objects within the right-of-way of the project- related lines are grounded according to industry standards regardless of ownership.	Transmit to the CPM a letter confirming compliance with this condition.	At least 30 days before lines are energized	8/22/12	KIEWIT	8/20/2012 Submittal 119				8/21/2012	Verified as accepted per Email notice from CEC MS. C Stora on 9/4/2012				Luke Goss
PC-1	TRANS-1	In coordination with Contra Costa County Public Works Department, develop and implement a construction traffic control plan to include the items specified within the condition	Provide CCCPW and the city of Antioch Engineering Department for review and comment the construction staffic control plan, Provide to the CPM the construction control plan and the CCPV and the City of Antioch Engineering Departments comments for review and approval.	At least 60 days prior to the start of site mobilization	12/17/10	KIEWIT	11/18/2010 Submittal 015 1/5/2011 Submittal 024 Submittal 031 Submittal 033 1/31/2011	2010-1685 2011- 0219	Returned for addional Informatio 12/13/2010. Resubmitted 1/5/2011 Resubmitted additional information 1/31/2011 Resubmitted the plan in the CEC suggested format 21/1/2011	11/18/2010	11/18/2010	2/8/2011 Verified by			Contra Costa County Public Works Department and City of Antioch Engineering Department	Raja Ponniah
PC-1	TRANS-2a	Prepare a mitigation plan for Wilbur Ave should it be damaged by project construction. Should ensure that if damage occurs it will be repaired to original condition. The plan include the condition specified items (Photographic/videotape evidence of per construction condition is req.)	Submit a mitigation plan focused on restoring the local identified roads to is pre-project condition to the City of Antioch for review and comment and to the CPM for Review and approval.	At least 90 days prior to the start of any site (or related facilities) mobilization	11/17/10	KIEWIT	11/18/2010 Submittal 015	2010-1686	Approved 2/4/2011 No Paperwork Given		11/18/2010	2/4/2011 Verified MCR No.6 3/14/2011			City of Antioch Engineering Department	Raja Ponniah
CONS	TRANS-2b	Restore any area of Wilbur Ave that were damaged during construction to their original condition.	Provide photol videotape documentation to the CCCPW and the City of Antioch Engineering Department and the CPM that, any damaged areas have been restored.	Within 90 days	3/28/12	KIEWIT	3/15/2013 Submittal 176								Contra Costa County Public Works Department and City of Antioch Engineering Department	Raja Ponniah
CONS	<u>TSE-1</u>	Provide the CPM and CBD with a schedule of transmission facility design submittals, a master drawing list, a master specifications list, and a major equipment and structure list as indicated in the condition.	Provide into to CBO and CPM.	At least 60 days prior to start of transmission line construction.	3/2/12	KIEWIT	10/21/2011 Submittal 082					Submittal requirement only no approvals requested, updates for schedule are provided in Monthly reports				Luke Goss
PC-2	<u>TSE-2</u>	Assign an electrical engineer and at least one of each of the following: a civil engineer; goetechnical engineer or a civil engineer experienced and knowledgeable in the practico of osl engineering; a degin engineer who is either a structural engineer or a civil engineer ard tably competent and proficient in the design of power plant structures and doppment supports; or a mechanical engineer.	Prior to the start of rough grading, the project owner shall submit to theCBO for review and approval, the names, qualifications, and registration numbers of all the responsible engineers assigned to the project. The project owner shall notify theCPM of the CBO's approvable engineer is subsequently the approval. If the designated responsible engineer is subsequently treasigned or registed, the project owner has five days in which to submit the name, qualifications, and registration number of the newly assigned engineer to the CBO for review and approval. The project owner shall notify the CPM of the CBO's approval of the new engineer whin the days of the approval of the new engineer whin the days of the approval of the project owner shall notify the CPM of the CBO's approval of the new engineer whin the days of the approval of the project owner shall notify the CPM of the CBO's approval of the new engineer whin the days of the approval of the project owner shall notify the CPM of the CBO's approval of the new engineer whin the case of the approval of the approval the project owner shall notify the CPM of the CBO's approval of the new engineer to the project owner shall notify the CPM of the CBO's approval of the new engineer of the project owner shall notify the CPM of the CBO's approval of the new engineer to the project owner shall notify the CPM of the CBO's approval of the new engineer to the project owner shall not the approval owner shall not the project owner sh	Prior to start of rough grading	2/23/11	KIEWIT	To CBO 1-27-11 To CEC 2/16/2011 Submittal 036 8/15/2011 Submittal 057 9/29/2011 Submittal 066	Verballty approved (C.H.)	CBO Approved 2-16-11 CEC Approved 3/16/2011 Submitted Reid Strain for Design Engineer and Richard Jacober for Electrical Engineer 8/16/2011 9/29/2011 Submitted Daren Phelps as EE. CEC Approved 10/5/11.	11/30/10	1/27/2011	3/16/11		2/16/2011		Jake Albers
CONS	<u>TSE-3</u>	If any discrepancy in design and/or construction is discovered in any engineering work that has undergone CBO design review and approval, the project owner shall document the discrepancy and recommend corrective action. The discrepancy documentation shall become a controlled document and shall be submitted to the CBO for review and approval and refer to this condition of centification.	Submit a copy of the OBO's approval or disapproval of any corrective action taken to resolve a discrepancy to the CPM.	Within 15 days of receipt	As required	KIEWIT	3/2/12 Submittal 093				3/2/2012	Verified as accepted per Email notice from CEC MS. C Stora on 9/4/2012				Luke Goss
CONS	<u>TSE-4</u>	For the power plant switchyard, cutlet line and termination, construction shall not begin until plans for that increment of construction have been approved by the CBO. These plans, together with design changes and design change notices, shall remain on the site for one year after completion of construction.	Submit to the CBO for review and approval the final design plans, specifications and calculations	Before the start of each increment of construction	As required	K&G	9/20/12 Submittal 127			9/20/2012	9/20/2002	Verified as accepted per Email notice from CEC MS. C Stora on 9/4/2012				Luke Goss
CONS	<u>TSE-5a</u>	Design, construct, and operate the proposed transmission facilities in in conformance with all applicable LORS, and the requirements listed in the condition.	Submit to the CBO: a) Design drawings, specifications, and calculations conforming with CPUC General Order 95 or National Electric Safety Code (NESD); Tills 6 the California Code and Regulations (Title 8), Articles 35, 38 and 37 of the <i>High</i> Voltage Electric Safety Orders, CA ISO standards, National Electric Code (NEC) and related industry standards, for the poles/towers, fundations, anchor botis, conductors, grounding systems, and major witchward equipment;	Prior to start to start of construction of the transmission facilities	5/1/12	KIEWIT	3/12/12				3/12/2012	Verified as accepted per Email notice from CEC MS. C Stora on 9/4/2012				Luke Goss
CONS	<u>T58-56</u>	Provide electrical one-line diagrams signed and sealed by the registened professional electrical engineer in charge, a route may, and an engineering description of the equipment and configurations covered by requirements TSE-5 a) through ().	b) For each element of the transmission facilities identified above, the submittal package to the CBO shall contain the design criteria, a discussion of the calculation methods), a sample calculation based on "worst case conditions" and a statement signed and sealed by the registrate drapped in tegorable charge, or other acceptuals allemander "Centernal Order 16 or National Electric Salety Code (NESC): Title 8 of the California Order and Regulations" (The 8), Articles 25, 80 and 27 of the High Voltage Electric Salety Order, California ISO standards, National Electric Code (NEC), and related industry standards;	Prior to start to start of construction of the transmission facilities	5/1/12	KIEWIT	9/20/12 Submittal 128			3/12/2012 9/20/2012	3/12/2012 9/20/2012	Verified as accepted per Email notice from CEC MS. C Stora on 9/4/2012				Luke Goss
CONS	<u>TSE-5c</u>	Provide the final Detailed Facility Study (DFS) including a description of facility uggrades, operational mitigation measures, and/or special protection system sequencing and timing if applicable.	c) Electrical one-line diagrams signed and sealed by the registered professional electrical engineer in charge, a route map, and an engineering description of the equipment and configurations covered by requirements ${\bf TSE-5}$ a) through (f).	Prior to start to start of construction of the transmission facilities	5/1/12	KIEWIT	3/12/12				3/12/2012	Verified By email from(CEC) C Stora on 9/4/12				Luke Goss
CONS	<u>TSE-5d</u>	Provide the executed project owner and California ISO facility interconnection agreement.	d) The Special Protection System (SPS) sequencing and timing if applicable shall be provided concurrently to the CPM.	Prior to start to start of construction of the transmission facilities	5/1/12	GenOn	10/1/13		See email from CEC C Stora							Ashis Sengupta
CONS	<u>TSE-5e</u>	Provide evidence showing coordination with the affected agencies and utilities including but not limited to Western Area Power Administration and Lodi Electric Utility.	 A letter stating that the mitigation measures or projects selected by the transmission owners for each reliability criteria violation, for which the project is responsible, are acceptable. 	Prior to start to	5/1/12	GenOn	10/1/13		See email from CEC C Stora							Ashis Sengupta

		Mirant Marsh Landing CEC Compliance Matrix Based on CEC Final Decision 08 - AFC-03	Color Code Key	: Pre-Const	Construction	Commiss.	Operations	To CEC or Agency	Approved by CEC							
Sort Code	Cond. #	Description of Project Owner's Responsibilities	Verification/Action/Submittal Required by Project Owner	Timeframe	Date Due to CEC CPM	Lead Party	Date sent to CEC, CBO or agency	CEC Log # and Status	Comments	Date Submitted to GenOn	Date sent to CEC, CBO or agency2	Approved	СРМ	сво	Other	Responsible Party
CONS	<u>TSE-5f</u>	Inform the CPM and CBO of any impending changes which may not conform to the requirements of TSE-05 and request approval to implement such changes.	f) The final Phase II Interconnection Study, including a description of facility upgrades, operational mitigation measures, and/or special protection system sequencing and timing if applicable, and.	Prior to start to start of construction of the transmission facilities	5/1/12	GenOn	3/2/12			3/2/2012	3/2/2012	Verified as accepted per Email notice from CEC MS. C Stora on 9/4/2012				Chuck Hicklin
CONS	<u>TSE-5g</u>	Provide a copy of the executed LGIA signed by the California ISO and the Project Owner.	g) A copy of the executed LGIA signed by the California ISO and the project owner. Prior to the start d construction of or modification of transmission facilities, the project owner shall inform the CBO and the CPM d any anticipated changes to the design that are different from the design previously submitted and approved and shall submit a detailed description of the proposed change and complete engineering, environmental, and economic rationale for the change to the CPM and CBO for relevant and approved.	Prior to start to start of construction of the transmission facilities	5/1/12	GenOn	3/2/12			3/2/2012	3/2/2012	Verified as accepted per Email notice from CEC MS. C Stora on 9/4/2012				Chuck Hicklin
CONS	<u>TSE-5h</u>	Inform the CPM and CBO of any impending changes which may not conform to the requirements of TSE-05 and request approval to implement such changes.	Inform the CBO and CPM of any impending changes.	Prior to start to start of construction of the transmission facilities	As required	KIEWIT			No inpending changes							Sarah Copeland
CONS	TSE-6	Provide notice to the Cal-ISO prior to synchronizing the facility with the California transmission system:	Provide notice to the Cal-ISO prior to synchronizing the facility with the California transmission system:	One week prior to initial synchronization w/ the grid	11/1/12	GenOn									Cal-ISO	Randy Willard
CONS	<u>TSE-7</u>	Inspect the transmission facilities during and after project construction, and for any subsequent CPM- and CB0-approved changes, to ensure conformance with CPUC General Orient 65 or National Exercits Safety Code (NESC). Title 8 of the California Code and Regulations. (Title 8): Articles 35, 36 and 37 of the High Voltage Electric Safety Ordens, California ISO standards, National Electric Code (NEC) and related industry standards.	Transmit to the CPM and CBO. 'As built' engineering description(s) and one-line drawings of the electrical portion of the facilities signed and sealed by the registred electrical engineer in charge, a statement verifying conformly with the standards set forth in Condition, 'as built' engineering description of the mechanical, structural, and civily portion of the transmission facilities signed and sealed by the registered engineer in charge or an acceptable alternative verification; and a summary of inspections of the completed transmission facilities, and identification of any nonconformity owch and corrective actions taken, signed and sealed by the registered engineer in charge.	Within 60 days after first synchronization to the grid	1/20/13	KIEWIT			Submitted to Steve Erickson January 2013							Luke Goss / Raja Ponniah (Inspection summary only)
CONS	<u>VIS-1a</u>	Develop a treatment plan for the surfaces of all project structures and buildings visible to the public as specified in the condition.	Submit the proposed treatment plan to the CPM for review and approval and simultaneously to the CCC or responsible jurisdiction for review and comment. Any modifications must be sent to the CPM for approval	At least 90 days prior to specifying the vendor the colors and finishes of the first structures or building that are surface treated during manufacturing	12/1/10	K&M	5/19/2011 Submittal 049 6/6/2011 Submittal 050		Submitted plan per Condition on 5/19/2011 Submitted Hard Copies to Dawn Owens for submission to the City and County on 5/19/2011. Based on comments from the CEC resubmitted on 6/6/2011. Verbal approval received on Vis1 approval around 6/15/2011.						Contra Costa County	Jake Albers
CONS	<u>VIS-1b</u>	Treat the surfaces of all project structures and buildings visible to the public as specified in the condition.	Notify the CPM that the surface treatment of all listed structures and buildings has been completed and is ready for inspection and submit electronic color photographs taken from the same KOPs.	Prior to start of commerical operation	12/23/11	KIEWIT	Email from Christine Stora of the CEC dated 3/15/13 conditionally accepting the surface treatments.									Raja Ponniah
OPS	VIS-1c	Ensure proper treatment maintenance for the life of the project.	Provide a status report regarding surface treatment maintenance in the ACR which specifies the items in the condition	Annually	Include in the ACR	NRG			Reports submitted annually.							Dan Leach
CONS	VIS-2a	Develop a landscaping plan which would Provide landscaping that reduces the visibility of the power plant structures and complies with local policies and	Submit landscaping plan to the CPM for review and approval and simultaneously to CCC for review and comment.	At least 90 days prior to installation	12/1/12	GenOn	2/25/13 Submittal 150								Contra Costa County	Stephen L. Erickson
CONS	<u>VIS-2b</u>	erdinances Provide landscaping that reduces the visibility of the power plant structures and complies with local policies and ordinances.	Simultaneously to CCC for review and comment.	Within 7 days after completing landscaping	3/1/13	GenOn	Submittai 150		3/12/2014: DJH contacting Zion to make repairs prior to scheduling an inspection.						Contra Costa County	Stephen L. Erickson
OPS	<u>VIS-2c</u>	Maintain landscaping, including any needed irrigation and annual or semi annual debris removal for the life of the project	Report landscaping maintence activities, including replacement of dead or dying vegetation for the previous year of operation in the ACR	Annually	Include in the ACR	NRG			Reports submitted annually.							Dan Leach
CONS	<u>VIS-3a</u>	Design and install all permanent exterior lighting such that (a) lamps and reflectors are not visible from beyond the project site, including any dF-site security buffer areas; (b) lighting does not cause excessive reflected glare; (c) inderet lighting does not illuminate the rightime sky; (c) illumination of the project and its immediate vicinity is minimized, and (e) the plan complies with local policies and ordinances.	Contact the CPM to discuss the documentation required in the lighting mitigation plan. The project owner shall not order any exterior lighting unti receiving CPM approval of the lighting mitigation plan.	exterior lighting	2/1/13	KIEWIT	3/26/2012 Submittal 096		The following participated on the call on 3/7/12: Scott Kennedy, Tharu Nadarajah, Greg Zullig, Kelly Zullig (all PKS), David Flores and Chrstine Stora (CEC) Drawing documentation to follow.		3/7/2012	3/7/2012 Verified in MCR No. 21				Tharu Nadarajah
CONS	<u>VIS-3b</u>	Prepare a lighting mitigation plan that includes the specific info set forth in the condition.	Submit to the CPM for review and approval and simultaneously to the Contra Costa County for review and comment a lighting mitigation plan.	At least 60 days prior to ordering any permanent exterior lighting	3/1/13	KIEWIT	3/26/2012 Submittal 096 4/16/12 Submittal 098				4/16/2012	5/3/2012 Verified in MCR No. 21			Contra Costa County	Tharu Nadarajah
CONS	<u>VIS-3c</u>	Notify the CPM that the permanent exterior lighting has been completed and is ready for inspection.	Set up an inspection appointment.	Prior to start of commercial operation	12/29/11	KIEWIT	David Flores of the CEC performed the inspection with Raja on 4/2/13									Raja Ponniah

		Mirant Marsh Landing CEC Compliance Matrix Based on CEC Final Decision 08 - AFC -03	Color Code Key:	Pre-Const	Construction	Commiss.	Operations	To CEC or Agency	Approved by CEC							
Sort Code	Cond. #	Description of Project Owner's Responsibilities	Verification/Action/Submittal Required by Project Owner	Timeframe	Date Due to CEC CPM	Lead Party	Date sent to CEC, CBO or agency	CEC Log # and Status	Comments	Date Submitted to GenOn	Date sent to CEC, CBO or agency2	Approved	СРМ	сво	Other	Responsible Party
CONS	VIS-3d	Notify the CPM of any complaints re: lighting.	Submit a complaint resolution form to the CPM record each lighting complaint and document resolution of that complaint.	Within 48 hours after receiving a complaint	As required	KIEWIT- During Construction GenOn -			No Complaints							Raja Ponniah Randy Dixon
PC-1	WASTE-1a	Comply with BAAQMD Regulation 11, nale 2 reg for management and disposal of acbestos contain material removed during preject demolition.	Provide to the CPM copies of the BAAQMD notification materials, acknowledgment letter and job number assigned by the BAAQMD for review and approval	No less than 10 day prior to commencement of project related demolition	1/7/11	K&G	1/24/2011 Submittal 028		Approved 1/31/2011 No Paperwork		1/24/2011	1/31/2011 Verified MCR No. 5 2/11/2011			BAAQMD	Raja Ponniah
CONS	WASTE-1b	Manage asbestos waste during demolition to comply with BAAQMD regulation 11, rule 2	Provide summary report(s) to the CPM on asbestos waste management via MCR to include items specified w/in the condition	Monthly	Include in MCR	K&G					Monthly 10th Busness day of each month	Currently No noted issues with any Monthly report			BAAQMD	Raja Ponniah
PC-1	WASTE-2	Complete a lead-based paint survey of all structures to be demolished and ensure that project related demoliton debris contain lead based paint is property managed and disposed of in accordance with all applicable LORS	Verification: At least 30 days prior to the start of project-related demolition, the project owner shall submit to the CPM for review and approval a copy of the lead-based paint survey concluded for the project site. The project manager shall also provide to the CPM a description of the procedures to be employed during demolition to ensure that lead-based paint debris and wates are managed in accordance with all applicable LORRs.	At least 30 days prior to the start of project-related demolition	1/16/11	GenOn	1/5/2011 Submittal 025	2011-0137	Approved 1/31/2011 No Paperwork		1/5/2011	1/31/2011 Verified in MCR No. 21				Kirk Emmons
PC-1	WASTE-3	Provide the resume of a Registered PE or Geologist, who shall be available for consultation during site characterization (if needed), excavation and grading activities.	Submit resume to CPM for approval. Provide to the CPM a copy of the contract with the approved professional Engineer/Geologist prior to start of project related demolition	At least 30 days prior to site mobilization	1/16/11	KIEWIT	11/24/2010 Submittal 017	2010-1730	Approved 1/18/2011	12/1/2010	11/24/2010	1/18/2011 Verified in MCR No. 21				Raja Ponniah
CONS	WASTE 4	If potentially contaminated soil is identified during site characterization, excavation, or grading at either the proposed site or linear facilities, as evidenced by discoloration, doc, detection by Nanhddi instruments, or other signs, the Professional Engineer or Professional Gaologist shall inspect the site, determine the need of samping to confirm the nature and extent of contamination, and provide a written report to the project owner, representatives of DTSC, and the <i>CPNI</i> stating the recommended course of action.	Submit any final reports filed by the Professional Engineer or Professional Geologist to the CPA. Project owner must notify the CPM within 24 hours of any orders issued to halt construction.	Within 5 days of their receipt	As required	KIEWIT	4/15/2011 Submittal 046 4/26/2011 10/14/2011 11/22/2011 Submittal 078 12/14/2011 Submittal 081 4/27/12 Submittal 100 5/18/2012 Submittal 100 5/25/12 Submittal 107 6/05/2012		Otly dirt - East side Otly dirt- Middle of Power Block, 11/23/2011 addini of on East Side: Dec. 14 075C contespondence	4/15/11, 4/26/11, 10/14/11, 11/12/111, 12/14/11, 5/17/12, 5/18/12, 6/5/2012	4/15/11, 4/26/11, 10/14/11, 11/23/11, 12/14/11, 5/11/2, 5/18/12, 6/5/2012	Verified as accepted per Email notice from CEC MS. C Stora on 9/4/2012				Gene Amrhein
PC-1	WASTE-5a	Comply with all applicable provisions of the city of Antioch's Construction and Denotition Debris Recycling Ordinance No. 1018-C-S., including preparation of a Construction and Denotition Debris Recycling Ordinance Waste Management Plan for all wastes generated during project demolition and construction activities.	At least 45 days prior to the start of project-related demolition, the project owner shall submit to the city a draft Construction and Demolition Debris Recycling Ordinance Waste Management Plan for review and comment. Submit to the CPM for review and approval the draft Waste Management Plan and any comments on the plan provided by the city	Not less than 15 days prior to the start of project- related demolition	4/16/13	KIEWIT	12/02/2010 Submittal 013 to City 12/03/2010 to CEC Resubmit to CEC 12/21/2010 Submittal 19 Submittal 023	2010-1784 2010-1927	Approved 1/31/2011 No Paperwork	11/18/2010	12/2/2010	1/31/2011 Verified MCR No.5 2/11/2011		En	City of Antioch gineering Department	Raja Ponniah
CONS	WASTE-5b	Require all project contractors and subcontractors to athere to the city's waste diversion requirements and provide to the project owner adequate documentation of the types and volumes of wastes generated, how the wastes were managed, and volumes of wastes diverted	Submit documentation to the city of Antioch, with copies to the CPM, demonstrating compliance with th diversion program requirements. The required documentation shall include a final completed Waste Management Plan (is set Griff by the city ordinance) and all necessary receipts or records of measurement from entities receiving project wastes.	Not later than 30 days after completion of project construction	1/28/12	KIEWIT	Loaded recycle receipts to the City of Antioch FTP site on 6/26/2013, and set an email to Julie Haas-Wajdowicz asking for confirmation.		Submittal # 171		8/21/2013			En	City of Antioch gineering Department	Raja Ponniah
CONS	WASTE-5c	Comply with all applicable provisions of the city of Antioch's Construction and Demolition Debris Recycling Ordinance No. 1018- C-S	Provide documentation to the CPM that the project has satisfactorily complied with the city of Antioch Ordinance No. 1018-C-S	Prior to start of project Operation	12/23/11	KIEWIT	Submittal 166 sent to CEC on 6/26/2013		Submittal # 171		8/21/2013					Raja Ponniah
PC-1	WASTE-6a	Obtain a hazardous waste generator identification number from the United States Environmental Protection Agency prior to generating any hazardous waste during construction.	Keep a copy of the identification number on file at the project site and provide the number to the CPM.	Prior to start of construction	5/1/13	K&M	11/16/2010 Submittal 013 Submittal 054	2010-1665	Approved 7/22/2011		11/16/2010	CEC Acceptance 11/18/2010by J Caswell Re- Verified By Email from C Stora on 9/18/12	Approved			Raja Ponniah
CONS	WASTE-6b	Obtain a hazardous waste generator identification number from the United States Environmental Protection Agency prior to generating any hazardous waste during <u>operations.</u>	Keep a copy of the identification number on file at the project site and provide the number to the CPM.	At least 30 days prior to commercial operation.	1/22/12	NRG	11/16/10		Approved 7/22/2011							Stephen L. Erickson Diane Griffin
СОММ	WASTE-7a	Prepare an Operation Waste Management Plan for all wastes generated during operation of the facility	Submit the plan to the CPM for review and approval. The plan shall contain, at a minimum the items in the condition. submit any required revisions to the CPM within 20 days of notification from the CPM that revisions are necessary.	No less than 30 days prior to the start of project operation	11/23/11	GenOn	Submittal 152 sent to the CEC on 3/2/13				3/2/2013					Diane Griffin
OPS	WASTE-7b	Update the Operation Waste Management Plan as necessary to address current waste generation and management practices.	Document in each ACR the actual volume of wastes generated and the waste management methods used during the year; provide a comparison of the actual waste generation and management methods used to those proposed in the original Operation Waste Management Plan	Annually	Include in the ACR	NRG			Reports submitted annually.							David Frandsen
OPS	WASTE-8	Ensure that all spills or releases of hazardous substances, hazardous materials, or hazardous watels are documented and cleaned up and that waters generated from the release/spill are propelly managed and disposed of in accordance with all unsathrotized nelesses and spills of hazardous substances, hazardous materials, or hazardous waters that occur on the project property or related linear facilities as specified in the condition	Provided to the CPM unauthorized release/spill documentation	Within 30 days of the date the release was discovered.	As required	NRG										David Frandsen

Mirant Marsh Landing CEC Compliance Matrix

Mirant Marsh Landing CEC Compliance Matrix Based on CEC Final Decision 08 - AFC -03		Mirant Marsh Landing CEC Compliance Matrix								_						
		Based on CEC Final Decision 08 - AFC -03	Color Code Key:	Pre-Const	Construction	Commiss.	Operations	To CEC or Agency	Approved by CEC							
Sort Code	Cond. #	Description of Project Owner's Responsibilities	Verification/Action/Submittel Required by Project Owner	Timeframe	Date Due to CEC CPM	Lead Party	Date sent to CEC, CBO or agency	CEC Log # and Status	Comments	Date Submitted to GenOn	Date sent to CEC, CBO or agency2	Approved	СРМ	сво	Other	Responsible Party
OPS	WASTE-9	Notily the CPM of any impending waste management-related enforcement action by any local, state, or federal authority taken or proposed to be taken against the project itself, or against any waste hauler or disposed tacility or treatment operator with which the owner contracts that may be related to management of project wastes	Notify the CPM in writing and provide a description and timeline for steps to be taken to address the action.	Within 10 days of becoming aware of an impending enforcement action	As required	NRG										David Frandsen
PC-1	<u>WASTE-10</u>	Ensure that the Marsh Landing Generating Station site is properly characterized so as to be able to identify hazardous wastes present at the project site. The project owner shall work closely with PG2E and Ensure that PG2E tablows any and all directives issued by the California EPA Department of Tox's Substances Control (DTSC) to characterize, assess, and remodate the project site. Nos sol escavation or grading shall commance until the CPM gives approval	Provide the CPM for review and approval all project-related plans, results, and assessments provided by PG&E to DTSC and all obtainable project- related written correspondence between DTSC and PG&E	At least thirty (30) days prior to the start of any soil excavation or grading	2/23/11	GenOn	11/29/2010 Submittal 018 Submittal 024 Submittal 038 6/28/2011 Submittal 052 Submittal 053 Submittal 054	2010-1738 returned 12/3/2010 2011- 0144	Pending DTSC approval of plan letter. Additional correspondence provided 1/5/2011 (Not plan letter.) Approved 2/7/2010 Additul sent 6/28/2011 Approved Corrective Measures Completion Report and Final Revision 7/27/2011		11/29/2010	2/7/2011 Verified MCR No.6 3/14/2011				Stephen L. Erickson
PC-2	WORKER SAFETY-1	Submit a copy of the Project Construction Safety and Health Program containing the following construction plans: PFE, Exposure Menitoring, IIPP,EAP, and FPP. provide a copy of a latter to the CPM from the CCF line Protection Distinct stating the fire department's comments on the Construction File Prevention Plan and Emergency Action Plan.	The Safety Program, PPE, IIPP, and Exposure Monitoring Program shall be submitted to the CEC CPM for review and approval: the EAP and PPP shall be submitted to the CCC Fire Protection District for review and comment prior to submittal to the CPM for approval.	At least 30 days prior to start of construction	4/1/13	KIEWIT	1/11/2011 Submittal 026	2011-0111	Approved (No Paperwork Given)	11/19/2010	1/11/2011	2/7/2011 Verified MCR No.6 3/14/2011			Contra Costa County Fire Protection District	Raja Ponniah
СОММ	WORKER SAFETY-2	Prepare and submit an O&M Safety & Health Plan containing: an IIPP, EAP, HMMP, FPP, and PPE.	The Operations IIPP, EAP, PPE shall be submitted to the CEC CPM for review and comment; the EAP and FPP shall also be submitted to the CCC Fire Protection District for review and comment. Provide a copy of a letter to the CPM from the CCC Fire Protection District stating the fire department's comments on the Operations Fire Prevention Plan and Emergency Action Plan.		9/7/12	GenOn	10/9/12 Submittal 132 10/10/12 Submittal 133								Contra Costa County Fire Protection District	Margie Hansen Diane Griffin
PC-1	<u>WORKER</u> <u>SAFETY-3a</u>	Provide a site Construction Safety Supervisor (CSS) who, by way of training and/or experience, is knowledgeable of power plant construction activities and relevant laws, confinances, regulations, and standarts: to capable of detertiying workpace hazards retaining to the construction activities; and has authority to take apopropriate action to assure compliance and mitigate hazard	Submit to the CPM the name and contact information for the Construction Safety Supervisor (CSS). The contact information of any replacement CSS shall be submitted to the CPM within one business day.	At least 30 days prior to the start of construction	3/20/11	KIEWIT	11/18/2010 Submittal 13 Kiewit Submittal 015		CEC approval per email from J Caswell on 11/16/10		11/18/2010	2/4/2011 Verified MCR No.6 3/14/2011				Raja Ponniah
CONS	WORKER SAFETY-3b	The CSS shall prepare and submit a monthly safety inspection that includes the into specified in the verification language of the condition.	Submit required info to the CPM.	Monthly	Include in MCR	KIEWIT			CEC approval per email from J Caswell on 11/16/10		Monthly 10th Busness day of each month	Currently No noted issues with any Monthly report				Raja Ponniah
PC-2		Make payments to the CBO for the services of a Safety Monitor (in addition to the other services provided by the CBO). Safety monitor shall be responsible for verifying that the construction safety supervisor implements all required Cal/OSHA and CEC safety requirements.	Provide proof of agreement to fund the safety monitor services to the CPM for review and approval.	Prior to the start of construction	4/1/13	GenOn	1/31/2011 Submittal 031	2011-0220	Provided CBO letter confirming service were covered by GenOn 1/31/2011 Approved 4/2/2011	1/31/2011	1/21/2011	2/4/2011 Verified MCR No.6 3/14/2011				Chuck Hicklin
PC-1	WORKER SAFETY-5a	Ensure that a portable automatic external defibrillator (AED) is located on site during demolition 8. construction, and shall implement a program to ensure that workers are properly trained in its use and that the equipment is properly maintained and functioning at all times.	Submit to the CPM proof that a portable automatic external defibrillator (AED) exists on site and a copy of the training and maintenance program for review and approval.	At least 30 days prior to the start of construction	12/2/10	KIEWIT	11/24/2010 Submittal 013 and 017 Kiewit		CEC approval per email from J Caswell on 11/16/10	11/30/2010	11/24/2010	2/4/2011 Verified MCR No.6 3/14/2011				Raja Ponniah
CONS	WORKER SAFETY-8	The project owner shall submit the fire protection drawings and specifications for the Battery Energy Storage System (BSSS) to the Contra Costa County Fire Protection, District for review and comment, and to the Delegate Chief Building Official (DCBO) for plan check and inspection, and to the CPM for review and approval.	Verification: At least sixty (50) days prior to the start of construction of the BESS project, the project owner shall provide the complete set of BESS fire, protection drawing and specifications to the Contra Costa County Fire Protection District for review and comment, and to the DCSO for plan check, approval and construction inspection, and to the CPM for review and. <u>approval.</u>	Prior to the start of construction		KIEWIT									Ameneded February 2019	