DOCKETED	
Docket Number:	08-AFC-03C
Project Title:	Marsh Landing Generating Station Compliance
TN #:	244180
Document Title:	2022 Q2 MLGS Quarterly Operation Report - OCR
Description:	Quarterly Compliance Operations Report
Filer:	David Frandsen
Organization:	NRG
Submitter Role:	Applicant
Submission Date:	7/22/2022 12:16:23 PM
Docketed Date:	7/22/2022



Marsh Landing LLC
Marsh Landing Generating Station
3201-C Wilbur Ave.
P.O. Box 1687
Antioch, CA 94509
T 925-779-6665 F 925-779-6679
U nrgEnergy.com

July 22, 2022

Mr. Keith Winstead Compliance Project Manager California Energy Commission 1516 Ninth Street, MS 15 Sacramento, CA 95814-5512

Subject: Quarterly Operations Report - 2022 Q2

Mr. Winstead,

The Marsh Landing Generating Station achieved Commercial Operation status on May 1, 2013.

Per the requirements of Revised Staff Assessment please find enclosed a copy of the Quarterly Operations Report for the Commercial Operations period, April 1<sup>st</sup> – June30<sup>th</sup>, 2022.

This report includes updates to the table of CEC requirements which include the new requirements associated with Black Start Operations.

This information is being submitted to comply with the requirements of the Energy Commission's Final Decision for this project, docket number 08-AFC-3C.

Please let me know if you have any questions. (925-779-6695)

Sincerely,


#### David Frandsen

David Frandsen MLGS Compliance Manager

Enclosures: 1 Electronic copy on Memory Stick of QOR 2022 Q2

# MARSH LANDING GENERATING STATION QUARTERLY OPERATION REPORT

Report Period: Q2 April 1 – June 30, 2022



For Submittal to California Energy Commission Sacramento, California 08 – AFC – 3C

# **Quarterly Operation Report**

### **Table of Contents**

- 1.0 Fleet Performance Report
- 2.0 Event Data Report
- 3.0 Generation Report
- 4.0 Air Quality Documents Submitted with this Report
- 5.0 Compliance Matrix

# MARSH LANDING GENERATING STATION QUARTERLY OPERATION REPORT

Section 1.0 Fleet Performance Report



For Submittal to California Energy Commission Sacramento, California 08 – AFC – 3C

(NERC, Inc. OMC)

	Net Max Capacity	Net Dependable Capacity	Equivalent Availability Factor	Equivalent UnPlanned Outage Factor	Equivalent Forced Outage Rate	Net Capacity Factor	Net Actual Generation	Successful Starts	Start Reliability	Service Hours	Total Net Heat Rate
MLGS1 Apr 2022	197.50	197.50	98.89	1.11	100.00	0.00	-289.26	0.00	0.00	0.00	0.00
MLGS1 May 2022	194.60	194.60	100.00	0.00	0.00	0.10	141.40	1.00	100.00	2.47	34823.48
MLGS1 Jun 2022	191.90	191.90	100.00	0.00	0.00	1.45	1997.62	2.00	100.00	13.07	12550.48
Unit Summary	194.67	194.67	99.63	0.37	34.58	0.50	1849.76	3.00	100.00	15.54	16241.06

(NERC, Inc. OMC)

From: 04/01/2022 To: 06/30/2022

	Net Max Capacity	Net Dependable Capacity	Equivalent Availability Factor	Equivalent UnPlanned Outage Factor	Equivalent Forced Outage Rate	Net Capacity Factor	Net Actual Generation	Successful Starts	Start Reliability	Service Hours	Total Net Heat Rate
MLGS2 Apr 2022	196.70	196.70	98.89	1.11	22.84	2.86	4053.54	4.00	100.00	27.03	9494.25
MLGS2 May 2022	193.80	193.80	100.00	0.00	0.00	0.26	377.77	2.00	100.00	3.88	21998.53
MLGS2 Jun 2022	191.10	191.10	100.00	0.00	0.00	9.90	13616.93	11.00	100.00	89.68	10944.85
Unit Summary	193.87	193.87	99.63	0.37	6.35	4.26	18048.24	17.00	100.00	120.59	10850.43

Print Date & Time: 07/20/22 04:05 PM

(NERC, Inc. OMC)

	Net Max Capacity	Net Dependable Capacity	Equivalent Availability Factor	Equivalent UnPlanned Outage Factor	Equivalent Forced Outage Rate	Net Capacity Factor	Net Actual Generation	Successful Starts	Start Reliability	Service Hours	Total Net Heat Rate
MLGS3 Apr 2022	196.30	196.30	98.89	1.11	100.00	0.00	-142.87	0.00	0.00	0.00	0.00
MLGS3 May 2022	193.40	193.40	94.65	5.35	99.97	0.00	-147.41	1.00	100.00	0.01	0.00
MLGS3 Jun 2022	190.40	190.40	99.46	0.54	16.79	2.14	2926.97	4.00	100.00	19.33	11835.05
<b>Unit Summary</b>	193.37	193.37	97.63	2.37	73.11	0.69	2636.69	5.00	100.00	19.34	13195.45

(NERC, Inc. OMC)

	Net Max Capacity	Net Dependable Capacity	Equivalent Availability Factor	Equivalent UnPlanned Outage Factor	Equivalent Forced Outage Rate	Net Capacity Factor	Net Actual Generation	Successful Starts	Start Reliability	Service Hours	Total Net Heat Rate
MLGS4 Apr 2022	198.10	198.10	98.89	1.11	100.00	0.00	-71.64	0.00	0.00	0.00	0.00
MLGS4 May 2022	195.20	195.20	94.78	5.22	89.20	0.48	690.28	3.00	100.00	4.70	14457.77
MLGS4 Jun 2022	191.80	191.80	100.00	0.00	0.00	4.47	6179.30	4.00	100.00	35.47	9783.98
Unit Summary	195.03	195.03	97.85	2.15	54.28	1.61	6797.94	7.00	100.00	40.17	10368.55

(NERC, Inc. OMC)

	Net Max Capacity	Net Dependable Capacity	Equivalent Availability Factor	Equivalent UnPlanned Outage Factor	Equivalent Forced Outage Rate	Net Capacity Factor	Net Actual Generation	Successful Starts	Start Reliability	Service Hours	Total Net Heat Rate	
Marsh Landing Rollup	776.93	776.93	98.68	1.32	37.26	1.77	29332.63	32.00	100.00	195.64	11289.45	

(NERC, Inc. OMC)

**From:** *Apr* 2022

**To:** Jun 2022

	Net Max Capacity	Net Dependable Capacity	Equivalent Availability Factor	Equivalent UnPlanned Outage Factor	Equivalent Forced Outage Rate	Net Capacity Factor	Net Actual Generation	Successful Starts	Start Reliability	Service Hours	Total Net Heat Rate	
<b>Grand Summary</b>	776.93	776.93	98.68	1.32	37.26	1.77	29332.63	32.00	100.00	195.64	11289.45	

Print Date & Time: 07/20/22 04:05 PM

# MARSH LANDING GENERATING STATION QUARTERLY OPERATION REPORT

Section 2.0 Event Data Report



For Submittal to California Energy Commission Sacramento, California 08 - AFC - 3C

# **Event Report**

								Marsh	Landin	g 1		
Event Start	Event End	Event Duration	Eq Hrs	Event Num	Event Index	Event Type	Event Red	Event Cap	Cause Code	Amp Code	Fail Code	Event Description
03/28/2022 10:57	04/03/2022 07:00	140.05	0.00	5	1	RS	0	202.5	0			Reserve Shutdown
04/03/2022 07:00	04/03/2022 15:00	8.00	8.00	6	1	U1	197.5	0	3631		F060	OMS #239818 Black Start 480 volt breaker replacement and electrical meter installation - Switch Panel 21
04/03/2022 15:00	05/14/2022 18:35	987.58	0.00	7	1	RS	0	197.5	0			Reserve Shutdown
05/14/2022 21:03	06/13/2022 02:44	701.68	0.00	8	1	RS	0	194.6	0			Reserve Shutdown

# **Event Report**

							1	Marsh	Landin	g 2		
Event Start	<b>Event End</b>	Event Duration	Eq Hrs	Event Num	Event Index		Event Red	Event Cap	Cause Code	Amp Code		Event Description
03/26/2022 16:03	04/03/2022 07:00	182.95	0.00	9	1	RS	0	201.6	0			Reserve Shutdown
04/03/2022 07:00	04/03/2022 15:00	8.00	8.00	10	1	U1	196.7	0	3631		F060	OMS #239820 Black Start 480 volt breaker replacement and electrical meter installation - Switch Panel 21
04/03/2022 15:00	04/14/2022 08:55	257.92	0.00	11	1	RS	0	196.7	0			Reserve Shutdown
04/14/2022 11:22	04/15/2022 14:36	27.23	0.00	12	1	RS	0	196.7	0			Reserve Shutdown
04/15/2022 17:04	04/25/2022 16:52	239.80	0.00	13	1	RS	0	196.7	0			Reserve Shutdown
04/25/2022 23:19	04/26/2022 07:20	8.02	0.00	14	1	RS	0	196.7	0			Reserve Shutdown
04/26/2022 23:00	05/11/2022 09:35	346.58	0.00	15	1	RS	0	196.7	0			Reserve Shutdown
05/11/2022 11:01	05/14/2022 18:50	79.82	0.00	16	1	RS	0	193.8	0			Reserve Shutdown
05/14/2022 21:17	06/07/2022 14:23	569.10	0.00	17	1	RS	0	193.8	0			Reserve Shutdown

# **Event Report**

							Ì	Marsh	Landin	g 3		
Event Start	Event End	Event Duration	Eq Hrs	Event Num	Event Index	Event Type	Event Red	Event Cap	Cause Code	Amp Code	Fail Code	Event Description
03/28/2022 10:57	04/03/2022 07:00	140.05	0.00	11	1	RS	0	199.3	0			Reserve Shutdown
04/03/2022 07:00	04/03/2022 15:00	8.00	8.00	12	1	U1	196.3	0	3631		F060	OMS #239822 Black Start 480 volt breaker replacement and electrical meter installation - Switch Panel 21
04/03/2022 15:00	05/14/2022 06:02	975.03	0.00	13	1	RS	0	196.3	0			Reserve Shutdown
05/14/2022 06:02	05/14/2022 21:27	15.42	15.42	14	1	U1	193.4	0	3643	79	F790	OMS #11735676 BLACK START (BESS) COMMISSIONING AND TESTING
05/14/2022 21:27	05/20/2022 08:00	130.55	0.00	15	1	RS	0	193.4	0			Reserve Shutdown
05/20/2022 08:00	05/20/2022 20:56	12.93	12.93	16	1	U1	193.4	0	3898			OMS #11802690 Black Start Inverter Testing on Plant transformers, TA Fan, and SFC.
05/20/2022 20:56	05/25/2022 14:00	113.07	0.00	17	1	RS	0	193.4	0			Reserve Shutdown
05/25/2022 14:00	05/25/2022 14:58	0.97	0.97	18	1	U1	193.4	0	3898			BESS - Forced Outage to install metering instrumentation on the SFC BKR.
05/25/2022 14:58	05/25/2022 15:58	1.00	0.00	19	1	RS	0	193.4	0			Reserve Shutdown
05/25/2022 15:59	05/27/2022 07:00	39.02	0.00	20	1	RS	0	193.4	0			Reserve Shutdown
05/27/2022 07:00	05/27/2022 17:30	10.50	10.50	21	1	U1	193.4	0	3898			OMS# 244109 BESS Testing Unit SFC Starts vs. Inverters
05/27/2022 17:30	06/13/2022 02:54	393.40	0.00	22	1	RS	0	193.4	0			Reserve Shutdown

# **Event Report**

							Ì	Marsh	Landin	g 4		
Event Start	Event End	Event Duration	Eq Hrs	Event Num	Event Index	Event Type	Event Red	Event Cap	Cause Code	Amp Code	Fail Code	Event Description
03/28/2022 10:57	04/03/2022 07:00	140.05	0.00	12	1	RS	0	201.2	0			Reserve Shutdown
04/03/2022 07:00	04/03/2022 15:00	8.00	8.00	13	1	U1	198.1	0	3631		F060	OMS #239824 Black Start 480 volt breaker replacement and electrical meter installation - Switch Panel 21
04/03/2022 15:00	05/11/2022 10:36	907.60	0.00	14	1	RS	0	198.1	0			Reserve Shutdown
05/11/2022 12:19	05/14/2022 06:02	65.72	0.00	15	1	RS	0	195.2	0			Reserve Shutdown
05/14/2022 06:02	05/14/2022 21:27	15.42	15.42	16	1	U1	195.2	0	3643	79	F790	OMS #11735680 BLACK START (BESS) COMMISSIONING AND TESTING
05/14/2022 21:27	05/16/2022 18:20	44.88	0.00	17	1	RS	0	195.2	0			Reserve Shutdown
05/16/2022 21:18	05/20/2022 08:00	82.70	0.00	18	1	RS	0	195.2	0			Reserve Shutdown
05/20/2022 08:00	05/20/2022 20:56	12.93	12.93	19	1	U1	195.2	0	3898			OMS #11802688 Black Start (BESS) Inverter Testing on Plant transformers, TA Fan, and SFC.
05/20/2022 20:56	05/27/2022 07:00	154.07	0.00	20	1	RS	0	195.2	0			Reserve Shutdown
05/27/2022 07:00	05/27/2022 16:44	9.73	9.73	21	1	U1	195.2	0	3898			OMS 3244108 BESS Testing for Inverter vs SFC Starting
05/27/2022 16:45	05/27/2022 17:30	0.75	0.75	23	1	U1	195.2	0	3898	T2	F790	OMS #244108 BESS Testing of Inverters vs SFC Startup and Wave Forms
05/27/2022 17:30	06/10/2022 12:50	331.33	0.00	22	1	RS	0	195.2	0			Reserve Shutdown

# MARSH LANDING GENERATING STATION QUARTERLY OPERATION REPORT

Section 3.0 Generation Report



For Submittal to California Energy Commission Sacramento, California 08 - AFC - 3C

From: 04/01/2022 To: 06/01/2022

(NERC, Inc OMC)																	
	Date	Period Hours	Gross MWh	Net MWh	SS MWh	SH	RS	FOH	РОН	MOH	EFDH	EPDH	EFDHRS	EMDH	SF	BS	IS
MLGS1	04/01/2022	2 24	0	-10	10	0.00	24.00	0.00	0.00	0.00	0.00	0.00	0.00	0.00	0	0	0
MLGS1	04/02/2022	2 24	0	-10	10	0.00	24.00	0.00	0.00	0.00	0.00	0.00	0.00	0.00	0	0	0
MLGS1	04/03/2022	2 24	0	-10	10	0.00	16.00	8.00	0.00	0.00	0.00	0.00	0.00	0.00	0	0	0
MLGS1	04/04/2022	2 24	0	-10	10	0.00	24.00	0.00	0.00	0.00	0.00	0.00	0.00	0.00	0	0	0
MLGS1	04/05/2022	2 24	0	-10	10	0.00	24.00	0.00	0.00	0.00	0.00	0.00	0.00	0.00	0	0	0
MLGS1	04/06/2022	2 24	0	-10	10	0.00	24.00	0.00	0.00	0.00	0.00	0.00	0.00	0.00	0	0	0
MLGS1	04/07/2022	2 24	0	-10	10	0.00	24.00	0.00	0.00	0.00	0.00	0.00	0.00	0.00	0	0	0
MLGS1	04/08/2022	2 24	0	-10	10	0.00	24.00	0.00	0.00	0.00	0.00	0.00	0.00	0.00	0	0	0
MLGS1	04/09/2022	2 24	0	-10	10	0.00	24.00	0.00	0.00	0.00	0.00	0.00	0.00	0.00	0	0	0
MLGS1	04/10/2022	2 24	0	-10	10	0.00	24.00	0.00	0.00	0.00	0.00	0.00	0.00	0.00	0	0	0
MLGS1	04/11/2022	2 24	0	-10	10	0.00	24.00	0.00	0.00	0.00	0.00	0.00	0.00	0.00	0	0	0
MLGS1	04/12/2022	2 24	0	-10	10	0.00	24.00	0.00	0.00	0.00	0.00	0.00	0.00	0.00	0	0	0
MLGS1	04/13/2022	2 24	0	-10	10	0.00	24.00	0.00	0.00	0.00	0.00	0.00	0.00	0.00	0	0	0
MLGS1	04/14/2022	2 24	0	-10	10	0.00	24.00	0.00	0.00	0.00	0.00	0.00	0.00	0.00	0	0	0
MLGS1	04/15/2022	2 24	0	-10	10	0.00	24.00	0.00	0.00	0.00	0.00	0.00	0.00	0.00	0	0	0
MLGS1	04/16/2022	2 24	0	-10	10	0.00	24.00	0.00	0.00	0.00	0.00	0.00	0.00	0.00	0	0	0
MLGS1	04/17/2022	2 24	0	-10	10	0.00	24.00	0.00	0.00	0.00	0.00	0.00	0.00	0.00	0	0	0
MLGS1	04/18/2022	2 24	0	-10	10	0.00	24.00	0.00	0.00	0.00	0.00	0.00	0.00	0.00	0	0	0
MLGS1	04/19/2022	2 24	0	-10	10	0.00	24.00	0.00	0.00	0.00	0.00	0.00	0.00	0.00	0	0	0
MLGS1	04/20/2022	2 24	0	-10	10	0.00	24.00	0.00	0.00	0.00	0.00	0.00	0.00	0.00	0	0	0
MLGS1	04/21/2022	2 24	0	-10	10	0.00	24.00	0.00	0.00	0.00	0.00	0.00	0.00	0.00	0	0	0
MLGS1	04/22/2022	2 24	0	-10	10	0.00	24.00	0.00	0.00	0.00	0.00	0.00	0.00	0.00	0	0	0
MLGS1	04/23/2022	2 24	0	-10	10	0.00	24.00	0.00	0.00	0.00	0.00	0.00	0.00	0.00	0	0	0
MLGS1	04/24/2022	2 24	0	-10	10	0.00	24.00	0.00	0.00	0.00	0.00	0.00	0.00	0.00	0	0	0
MLGS1	04/25/2022	2 24	0	-8	8	0.00	24.00	0.00	0.00	0.00	0.00	0.00	0.00	0.00	0	0	0
MLGS1	04/26/2022	2 24	0	-5	5	0.00	24.00	0.00	0.00	0.00	0.00	0.00	0.00	0.00	0	0	0
MLGS1	04/27/2022	2 24	0	-10	10	0.00	24.00	0.00	0.00	0.00	0.00	0.00	0.00	0.00	0	0	0

From: 04/01/2022 To: 06/01/2022

	Date	Period Hours		Net MWh	SS MWh	SH	RS	FOH	РОН	МОН	EFDH	EPDH	EFDHRS	EMDH	SF	BS	IS
MLGS1	04/28/2022	2 24	0	-10	10	0.00	24.00	0.00	0.00	0.00	0.00	0.00	0.00	0.00	0	0	0
MLGS1	04/29/2022	2 24	0	-10	10	0.00	24.00	0.00	0.00	0.00	0.00	0.00	0.00	0.00	0	0	0
MLGS1	04/30/2022	2 24	0	-10	10	0.00	24.00	0.00	0.00	0.00	0.00	0.00	0.00	0.00	0	0	0

From: 04/01/2022 To: 06/01/2022

(NERC, Inc OMC)																	
	Date	Period Hours	Gross MWh	Net MWh	SS MWh	SH	RS	FOH	РОН	MOH	EFDH	EPDH	EFDHRS	EMDH	SF	BS	IS
MLGS1	05/01/2022	2 24	0	-10	10	0.00	24.00	0.00	0.00	0.00	0.00	0.00	0.00	0.00	0	0	0
MLGS1	05/02/2022	2 24	0	-10	10	0.00	24.00	0.00	0.00	0.00	0.00	0.00	0.00	0.00	0	0	0
MLGS1	05/03/2022	2 24	0	-10	10	0.00	24.00	0.00	0.00	0.00	0.00	0.00	0.00	0.00	0	0	0
MLGS1	05/04/2022	2 24	0	-10	10	0.00	24.00	0.00	0.00	0.00	0.00	0.00	0.00	0.00	0	0	0
MLGS1	05/05/2022	2 24	0	-10	10	0.00	24.00	0.00	0.00	0.00	0.00	0.00	0.00	0.00	0	0	0
MLGS1	05/06/2022	2 24	0	-10	10	0.00	24.00	0.00	0.00	0.00	0.00	0.00	0.00	0.00	0	0	0
MLGS1	05/07/2022	2 24	0	-10	10	0.00	24.00	0.00	0.00	0.00	0.00	0.00	0.00	0.00	0	0	0
MLGS1	05/08/2022	2 24	0	-10	10	0.00	24.00	0.00	0.00	0.00	0.00	0.00	0.00	0.00	0	0	0
MLGS1	05/09/2022	2 24	0	-10	10	0.00	24.00	0.00	0.00	0.00	0.00	0.00	0.00	0.00	0	0	0
MLGS1	05/10/2022	2 24	0	-10	10	0.00	24.00	0.00	0.00	0.00	0.00	0.00	0.00	0.00	0	0	0
MLGS1	05/11/2022	2 24	0	-10	10	0.00	24.00	0.00	0.00	0.00	0.00	0.00	0.00	0.00	0	0	0
MLGS1	05/12/2022	2 24	0	-10	10	0.00	24.00	0.00	0.00	0.00	0.00	0.00	0.00	0.00	0	0	0
MLGS1	05/13/2022	2 24	0	-10	10	0.00	24.00	0.00	0.00	0.00	0.00	0.00	0.00	0.00	0	0	0
MLGS1	05/14/2022	2 24	458	444	14	2.47	21.53	0.00	0.00	0.00	0.00	0.00	0.00	0.00	0	0	0
MLGS1	05/15/2022	2 24	0	-11	11	0.00	24.00	0.00	0.00	0.00	0.00	0.00	0.00	0.00	0	0	0
MLGS1	05/16/2022	2 24	0	-9	9	0.00	24.00	0.00	0.00	0.00	0.00	0.00	0.00	0.00	0	0	0
MLGS1	05/17/2022	2 24	0	-10	10	0.00	24.00	0.00	0.00	0.00	0.00	0.00	0.00	0.00	0	0	0
MLGS1	05/18/2022	2 24	0	-10	10	0.00	24.00	0.00	0.00	0.00	0.00	0.00	0.00	0.00	0	0	0
MLGS1	05/19/2022	2 24	0	-11	11	0.00	24.00	0.00	0.00	0.00	0.00	0.00	0.00	0.00	0	0	0
MLGS1	05/20/2022	2 24	0	-9	9	0.00	24.00	0.00	0.00	0.00	0.00	0.00	0.00	0.00	0	0	0
MLGS1	05/21/2022	2 24	0	-11	11	0.00	24.00	0.00	0.00	0.00	0.00	0.00	0.00	0.00	0	0	0
MLGS1	05/22/2022	2 24	0	-10	10	0.00	24.00	0.00	0.00	0.00	0.00	0.00	0.00	0.00	0	0	0
MLGS1	05/23/2022	2 24	0	-10	10	0.00	24.00	0.00	0.00	0.00	0.00	0.00	0.00	0.00	0	0	0
MLGS1	05/24/2022	2 24	0	-11	11	0.00	24.00	0.00	0.00	0.00	0.00	0.00	0.00	0.00	0	0	0
MLGS1	05/25/2022	2 24	0	-11	11	0.00	24.00	0.00	0.00	0.00	0.00	0.00	0.00	0.00	0	0	0
MLGS1	05/26/2022	2 24	0	-10	10	0.00	24.00	0.00	0.00	0.00	0.00	0.00	0.00	0.00	0	0	0
MLGS1	05/27/2022	2 24	0	-10	10	0.00	24.00	0.00	0.00	0.00	0.00	0.00	0.00	0.00	0	0	0

From: 04/01/2022 To: 06/01/2022

	Date	Period Hours	Gross MWh	Net MWh	SS MWh	SH	RS	FOH	РОН	МОН	EFDH	EPDH	EFDHRS	EMDH	SF	BS	IS
MLGS1	05/28/2022	24	0	-10	10	0.00	24.00	0.00	0.00	0.00	0.00	0.00	0.00	0.00	0	0	0
MLGS1	05/29/2022	24	0	-10	10	0.00	24.00	0.00	0.00	0.00	0.00	0.00	0.00	0.00	0	0	0
MLGS1	05/30/2022	24	0	-10	10	0.00	24.00	0.00	0.00	0.00	0.00	0.00	0.00	0.00	0	0	0
MLGS1	05/31/2022	24	0	-10	10	0.00	24.00	0.00	0.00	0.00	0.00	0.00	0.00	0.00	0	0	0

From: 04/01/2022 To: 06/01/2022

	Date	Period Hours		Net MWh	SS MWh	SH	RS	FOH	РОН	МОН	EFDH	EPDH	EFDHRS	EMDH	SF	BS	IS
MLGS1	06/01/2022	24	0	-10	10	0.00	24.00	0.00	0.00	0.00	0.00	0.00	0.00	0.00	0	0	0
MLGS1 Summary		1488	458	-158	616	2.47 1	477.53	8.00	0.00	0.00	0.00	0.00	0.00	0.00	0	0	0

From: 04/01/2022 To: 06/01/2022

(NERC, Inc OMC)																	
	Date	Period Hours	Gross MWh	Net MWh	SS MWh	SH	RS	FOH	РОН	МОН	EFDH	EPDH	EFDHRS	EMDH	SF	BS	IS
MLGS2	04/01/2022	2 24	0	-8	8	0.00	24.00	0.00	0.00	0.00	0.00	0.00	0.00	0.00	0	0	0
MLGS2	04/02/2022	2 24	0	-8	8	0.00	24.00	0.00	0.00	0.00	0.00	0.00	0.00	0.00	0	0	0
MLGS2	04/03/2022	2 24	0	-8	8	0.00	16.00	8.00	0.00	0.00	0.00	0.00	0.00	0.00	0	0	0
MLGS2	04/04/2022	2 24	0	-7	7	0.00	24.00	0.00	0.00	0.00	0.00	0.00	0.00	0.00	0	0	0
MLGS2	04/05/2022	2 24	0	-7	7	0.00	24.00	0.00	0.00	0.00	0.00	0.00	0.00	0.00	0	0	0
MLGS2	04/06/2022	2 24	0	-8	8	0.00	24.00	0.00	0.00	0.00	0.00	0.00	0.00	0.00	0	0	0
MLGS2	04/07/2022	2 24	0	-8	8	0.00	24.00	0.00	0.00	0.00	0.00	0.00	0.00	0.00	0	0	0
MLGS2	04/08/2022	2 24	0	-8	8	0.00	24.00	0.00	0.00	0.00	0.00	0.00	0.00	0.00	0	0	0
MLGS2	04/09/2022	2 24	0	-8	8	0.00	24.00	0.00	0.00	0.00	0.00	0.00	0.00	0.00	0	0	0
MLGS2	04/10/2022	2 24	0	-8	8	0.00	24.00	0.00	0.00	0.00	0.00	0.00	0.00	0.00	0	0	0
MLGS2	04/11/2022	2 24	0	-7	7	0.00	24.00	0.00	0.00	0.00	0.00	0.00	0.00	0.00	0	0	0
MLGS2	04/12/2022	2 24	0	-7	7	0.00	24.00	0.00	0.00	0.00	0.00	0.00	0.00	0.00	0	0	0
MLGS2	04/13/2022	2 24	0	-7	7	0.00	24.00	0.00	0.00	0.00	0.00	0.00	0.00	0.00	0	0	0
MLGS2	04/14/2022	2 24	408	396	13	2.45	21.55	0.00	0.00	0.00	0.00	0.00	0.00	0.00	0	0	0
MLGS2	04/15/2022	2 24	401	388	13	2.47	21.53	0.00	0.00	0.00	0.00	0.00	0.00	0.00	0	0	0
MLGS2	04/16/2022	2 24	0	-8	8	0.00	24.00	0.00	0.00	0.00	0.00	0.00	0.00	0.00	0	0	0
MLGS2	04/17/2022	2 24	0	-8	8	0.00	24.00	0.00	0.00	0.00	0.00	0.00	0.00	0.00	0	0	0
MLGS2	04/18/2022	2 24	0	-7	7	0.00	24.00	0.00	0.00	0.00	0.00	0.00	0.00	0.00	0	0	0
MLGS2	04/19/2022	2 24	0	-7	7	0.00	24.00	0.00	0.00	0.00	0.00	0.00	0.00	0.00	0	0	0
MLGS2	04/20/2022	2 24	0	-7	7	0.00	24.00	0.00	0.00	0.00	0.00	0.00	0.00	0.00	0	0	0
MLGS2	04/21/2022	2 24	0	-7	7	0.00	24.00	0.00	0.00	0.00	0.00	0.00	0.00	0.00	0	0	0
MLGS2	04/22/2022	2 24	0	-7	7	0.00	24.00	0.00	0.00	0.00	0.00	0.00	0.00	0.00	0	0	0
MLGS2	04/23/2022	2 24	0	-8	8	0.00	24.00	0.00	0.00	0.00	0.00	0.00	0.00	0.00	0	0	0
MLGS2	04/24/2022	2 24	0	-8	8	0.00	24.00	0.00	0.00	0.00	0.00	0.00	0.00	0.00	0	0	0
MLGS2	04/25/2022	2 24	983	963	20	6.45	17.55	0.00	0.00	0.00	0.00	0.00	0.00	0.00	0	0	0
MLGS2	04/26/2022	2 24	2541	2503	38	15.67	8.33	0.00	0.00	0.00	0.00	0.00	0.00	0.00	0	0	0
MLGS2	04/27/2022	2 24	0	-8	8	0.00	24.00	0.00	0.00	0.00	0.00	0.00	0.00	0.00	0	0	0

From: 04/01/2022 To: 06/01/2022

	Date	Period Hours		Net MWh	SS MWh	SH	RS	FOH	РОН	МОН	EFDH	EPDH	EFDHRS	EMDH	SF	BS	IS
MLGS2	04/28/2022	24	0	-7	7	0.00	24.00	0.00	0.00	0.00	0.00	0.00	0.00	0.00	0	0	0
MLGS2	04/29/2022	24	0	-7	7	0.00	24.00	0.00	0.00	0.00	0.00	0.00	0.00	0.00	0	0	0
MLGS2	04/30/2022	24	0	-7	7	0.00	24.00	0.00	0.00	0.00	0.00	0.00	0.00	0.00	0	0	0

From: 04/01/2022 To: 06/01/2022

(NERC, Inc OMC)																	
	Date	Period Hours	Gross MWh	Net MWh	SS MWh	SH	RS	FOH	РОН	MOH	EFDH	EPDH	EFDHRS	EMDH	SF	BS	IS
MLGS2	05/01/2022	2 24	0	-8	8	0.00	24.00	0.00	0.00	0.00	0.00	0.00	0.00	0.00	0	0	0
MLGS2	05/02/2022	2 24	0	-8	8	0.00	24.00	0.00	0.00	0.00	0.00	0.00	0.00	0.00	0	0	0
MLGS2	05/03/2022	2 24	0	-8	8	0.00	24.00	0.00	0.00	0.00	0.00	0.00	0.00	0.00	0	0	0
MLGS2	05/04/2022	2 24	0	-8	8	0.00	24.00	0.00	0.00	0.00	0.00	0.00	0.00	0.00	0	0	0
MLGS2	05/05/2022	2 24	0	-8	8	0.00	24.00	0.00	0.00	0.00	0.00	0.00	0.00	0.00	0	0	0
MLGS2	05/06/2022	2 24	0	-8	8	0.00	24.00	0.00	0.00	0.00	0.00	0.00	0.00	0.00	0	0	0
MLGS2	05/07/2022	2 24	0	-8	8	0.00	24.00	0.00	0.00	0.00	0.00	0.00	0.00	0.00	0	0	0
MLGS2	05/08/2022	2 24	0	-7	7	0.00	24.00	0.00	0.00	0.00	0.00	0.00	0.00	0.00	0	0	0
MLGS2	05/09/2022	2 24	0	-8	8	0.00	24.00	0.00	0.00	0.00	0.00	0.00	0.00	0.00	0	0	0
MLGS2	05/10/2022	2 24	0	-8	8	0.00	24.00	0.00	0.00	0.00	0.00	0.00	0.00	0.00	0	0	0
MLGS2	05/11/2022	2 24	176	165	11	1.43	22.57	0.00	0.00	0.00	0.00	0.00	0.00	0.00	0	0	0
MLGS2	05/12/2022	2 24	0	-7	7	0.00	24.00	0.00	0.00	0.00	0.00	0.00	0.00	0.00	0	0	0
MLGS2	05/13/2022	2 24	0	-8	8	0.00	24.00	0.00	0.00	0.00	0.00	0.00	0.00	0.00	0	0	0
MLGS2	05/14/2022	2 24	453	442	12	2.45	21.55	0.00	0.00	0.00	0.00	0.00	0.00	0.00	0	0	0
MLGS2	05/15/2022	2 24	0	-9	9	0.00	24.00	0.00	0.00	0.00	0.00	0.00	0.00	0.00	0	0	0
MLGS2	05/16/2022	2 24	0	-8	8	0.00	24.00	0.00	0.00	0.00	0.00	0.00	0.00	0.00	0	0	0
MLGS2	05/17/2022	2 24	0	-8	8	0.00	24.00	0.00	0.00	0.00	0.00	0.00	0.00	0.00	0	0	0
MLGS2	05/18/2022	2 24	0	-8	8	0.00	24.00	0.00	0.00	0.00	0.00	0.00	0.00	0.00	0	0	0
MLGS2	05/19/2022	2 24	0	-8	8	0.00	24.00	0.00	0.00	0.00	0.00	0.00	0.00	0.00	0	0	0
MLGS2	05/20/2022	2 24	0	-6	6	0.00	24.00	0.00	0.00	0.00	0.00	0.00	0.00	0.00	0	0	0
MLGS2	05/21/2022	2 24	0	-8	8	0.00	24.00	0.00	0.00	0.00	0.00	0.00	0.00	0.00	0	0	0
MLGS2	05/22/2022	2 24	0	-8	8	0.00	24.00	0.00	0.00	0.00	0.00	0.00	0.00	0.00	0	0	0
MLGS2	05/23/2022	2 24	0	-8	8	0.00	24.00	0.00	0.00	0.00	0.00	0.00	0.00	0.00	0	0	0
MLGS2	05/24/2022	2 24	0	-9	9	0.00	24.00	0.00	0.00	0.00	0.00	0.00	0.00	0.00	0	0	0
MLGS2	05/25/2022	2 24	0	-9	9	0.00	24.00	0.00	0.00	0.00	0.00	0.00	0.00	0.00	0	0	0
MLGS2	05/26/2022	2 24	0	-8	8	0.00	24.00	0.00	0.00	0.00	0.00	0.00	0.00	0.00	0	0	0
MLGS2	05/27/2022	2 24	0	-9	9	0.00	24.00	0.00	0.00	0.00	0.00	0.00	0.00	0.00	0	0	0

From: 04/01/2022 To: 06/01/2022

(NERG, Inc One)	Date	Period Hours	Gross MWh	Net MWh	SS MWh	SH	RS	FOH	РОН	МОН	EFDH	EPDH	EFDHRS	EMDH	SF	BS	IS
MLGS2	05/28/2022		0	-8	8	0.00	24.00	0.00	0.00	0.00	0.00	0.00	0.00	0.00	0	0	0
MLGS2	05/29/2022	2 24	0	-8	8	0.00	24.00	0.00	0.00	0.00	0.00	0.00	0.00	0.00	0	0	0
MLGS2	05/30/2022	2 24	0	-8	8	0.00	24.00	0.00	0.00	0.00	0.00	0.00	0.00	0.00	0	0	0
MLGS2	05/31/2022	2 24	0	-8	8	0.00	24.00	0.00	0.00	0.00	0.00	0.00	0.00	0.00	0	0	0

From: 04/01/2022 To: 06/01/2022

	Date	Period Hours		Net MWh	SS MWh	SH	RS	FOH	РОН	МОН	EFDH	EPDH	EFDHRS	EMDH	SF	BS	IS
MLGS2	06/01/2022	24	0	-8	8	0.00	24.00	0.00	0.00	0.00	0.00	0.00	0.00	0.00	0	0	0
MLGS2 Summary		1488	4963	4423	539	30.92	1449.08	8.00	0.00	0.00	0.00	0.00	0.00	0.00	0	0	0

From: 04/01/2022 To: 06/01/2022

(NERC, Inc OMC)																	
	Date	Period Hours	Gross MWh	Net MWh	SS MWh	SH	RS	FOH	РОН	MOH	EFDH	EPDH	EFDHRS	EMDH	SF	BS	IS
MLGS3	04/01/2022	2 24	0	-5	5	0.00	24.00	0.00	0.00	0.00	0.00	0.00	0.00	0.00	0	0	0
MLGS3	04/02/2022	2 24	0	-5	5	0.00	24.00	0.00	0.00	0.00	0.00	0.00	0.00	0.00	0	0	0
MLGS3	04/03/2022	2 24	0	-5	5	0.00	16.00	8.00	0.00	0.00	0.00	0.00	0.00	0.00	0	0	0
MLGS3	04/04/2022	2 24	0	-5	5	0.00	24.00	0.00	0.00	0.00	0.00	0.00	0.00	0.00	0	0	0
MLGS3	04/05/2022	2 24	0	-5	5	0.00	24.00	0.00	0.00	0.00	0.00	0.00	0.00	0.00	0	0	0
MLGS3	04/06/2022	2 24	0	-5	5	0.00	24.00	0.00	0.00	0.00	0.00	0.00	0.00	0.00	0	0	0
MLGS3	04/07/2022	2 24	0	-5	5	0.00	24.00	0.00	0.00	0.00	0.00	0.00	0.00	0.00	0	0	0
MLGS3	04/08/2022	2 24	0	-5	5	0.00	24.00	0.00	0.00	0.00	0.00	0.00	0.00	0.00	0	0	0
MLGS3	04/09/2022	2 24	0	-5	5	0.00	24.00	0.00	0.00	0.00	0.00	0.00	0.00	0.00	0	0	0
MLGS3	04/10/2022	2 24	0	-5	5	0.00	24.00	0.00	0.00	0.00	0.00	0.00	0.00	0.00	0	0	0
MLGS3	04/11/2022	2 24	0	-5	5	0.00	24.00	0.00	0.00	0.00	0.00	0.00	0.00	0.00	0	0	0
MLGS3	04/12/2022	2 24	0	-5	5	0.00	24.00	0.00	0.00	0.00	0.00	0.00	0.00	0.00	0	0	0
MLGS3	04/13/2022	2 24	0	-5	5	0.00	24.00	0.00	0.00	0.00	0.00	0.00	0.00	0.00	0	0	0
MLGS3	04/14/2022	2 24	0	-5	5	0.00	24.00	0.00	0.00	0.00	0.00	0.00	0.00	0.00	0	0	0
MLGS3	04/15/2022	2 24	0	-5	5	0.00	24.00	0.00	0.00	0.00	0.00	0.00	0.00	0.00	0	0	0
MLGS3	04/16/2022	2 24	0	-5	5	0.00	24.00	0.00	0.00	0.00	0.00	0.00	0.00	0.00	0	0	0
MLGS3	04/17/2022	2 24	0	-5	5	0.00	24.00	0.00	0.00	0.00	0.00	0.00	0.00	0.00	0	0	0
MLGS3	04/18/2022	2 24	0	-5	5	0.00	24.00	0.00	0.00	0.00	0.00	0.00	0.00	0.00	0	0	0
MLGS3	04/19/2022	2 24	0	-5	5	0.00	24.00	0.00	0.00	0.00	0.00	0.00	0.00	0.00	0	0	0
MLGS3	04/20/2022	2 24	0	-5	5	0.00	24.00	0.00	0.00	0.00	0.00	0.00	0.00	0.00	0	0	0
MLGS3	04/21/2022	2 24	0	-5	5	0.00	24.00	0.00	0.00	0.00	0.00	0.00	0.00	0.00	0	0	0
MLGS3	04/22/2022	2 24	0	-5	5	0.00	24.00	0.00	0.00	0.00	0.00	0.00	0.00	0.00	0	0	0
MLGS3	04/23/2022	2 24	0	-5	5	0.00	24.00	0.00	0.00	0.00	0.00	0.00	0.00	0.00	0	0	0
MLGS3	04/24/2022	2 24	0	-5	5	0.00	24.00	0.00	0.00	0.00	0.00	0.00	0.00	0.00	0	0	0
MLGS3	04/25/2022	2 24	0	-4	4	0.00	24.00	0.00	0.00	0.00	0.00	0.00	0.00	0.00	0	0	0
MLGS3	04/26/2022	2 24	0	-3	3	0.00	24.00	0.00	0.00	0.00	0.00	0.00	0.00	0.00	0	0	0
MLGS3	04/27/2022	2 24	0	-5	5	0.00	24.00	0.00	0.00	0.00	0.00	0.00	0.00	0.00	0	0	0

From: 04/01/2022 To: 06/01/2022

(NERC, Inc OMC)

	Date	Period Hours	Gross MWh	Net MWh	SS MWh	SH	RS	FOH	РОН	МОН	EFDH	EPDH	EFDHRS	EMDH	SF	BS	IS
MLGS3	04/28/2022	2 24	0	-5	5	0.00	24.00	0.00	0.00	0.00	0.00	0.00	0.00	0.00	0	0	0
MLGS3	04/29/2022	2 24	0	-5	5	0.00	24.00	0.00	0.00	0.00	0.00	0.00	0.00	0.00	0	0	0
MLGS3	04/30/2022	2 24	0	-5	5	0.00	24.00	0.00	0.00	0.00	0.00	0.00	0.00	0.00	0	0	0

Proprietary & Confidential Page 12 of 20 Print Date & Time: 07/20/22 04:10 PM

From: 04/01/2022 To: 06/01/2022

(NERC, Inc OMC)																	
	Date	Period Hours	Gross MWh	Net MWh	SS MWh	SH	RS	FOH	РОН	MOH	EFDH	EPDH	EFDHRS	EMDH	SF	BS	IS
MLGS3	05/01/2022	2 24	0	-5	5	0.00	24.00	0.00	0.00	0.00	0.00	0.00	0.00	0.00	0	0	0
MLGS3	05/02/2022	2 24	0	-5	5	0.00	24.00	0.00	0.00	0.00	0.00	0.00	0.00	0.00	0	0	0
MLGS3	05/03/2022	2 24	0	-5	5	0.00	24.00	0.00	0.00	0.00	0.00	0.00	0.00	0.00	0	0	0
MLGS3	05/04/2022	2 24	0	-5	5	0.00	24.00	0.00	0.00	0.00	0.00	0.00	0.00	0.00	0	0	0
MLGS3	05/05/2022	2 24	0	-5	5	0.00	24.00	0.00	0.00	0.00	0.00	0.00	0.00	0.00	0	0	0
MLGS3	05/06/2022	2 24	0	-5	5	0.00	24.00	0.00	0.00	0.00	0.00	0.00	0.00	0.00	0	0	0
MLGS3	05/07/2022	2 24	0	-5	5	0.00	24.00	0.00	0.00	0.00	0.00	0.00	0.00	0.00	0	0	0
MLGS3	05/08/2022	2 24	0	-5	5	0.00	24.00	0.00	0.00	0.00	0.00	0.00	0.00	0.00	0	0	0
MLGS3	05/09/2022	2 24	0	-5	5	0.00	24.00	0.00	0.00	0.00	0.00	0.00	0.00	0.00	0	0	0
MLGS3	05/10/2022	2 24	0	-5	5	0.00	24.00	0.00	0.00	0.00	0.00	0.00	0.00	0.00	0	0	0
MLGS3	05/11/2022	2 24	0	-5	5	0.00	24.00	0.00	0.00	0.00	0.00	0.00	0.00	0.00	0	0	0
MLGS3	05/12/2022	2 24	0	-5	5	0.00	24.00	0.00	0.00	0.00	0.00	0.00	0.00	0.00	0	0	0
MLGS3	05/13/2022	2 24	0	-5	5	0.00	24.00	0.00	0.00	0.00	0.00	0.00	0.00	0.00	0	0	0
MLGS3	05/14/2022	2 24	0	-4	4	0.00	8.58	15.42	0.00	0.00	0.00	0.00	0.00	0.00	0	0	0
MLGS3	05/15/2022	2 24	0	-5	5	0.00	24.00	0.00	0.00	0.00	0.00	0.00	0.00	0.00	0	0	0
MLGS3	05/16/2022	2 24	0	-5	5	0.00	24.00	0.00	0.00	0.00	0.00	0.00	0.00	0.00	0	0	0
MLGS3	05/17/2022	2 24	0	-5	5	0.00	24.00	0.00	0.00	0.00	0.00	0.00	0.00	0.00	0	0	0
MLGS3	05/18/2022	2 24	0	-5	5	0.00	24.00	0.00	0.00	0.00	0.00	0.00	0.00	0.00	0	0	0
MLGS3	05/19/2022	2 24	0	-5	5	0.00	24.00	0.00	0.00	0.00	0.00	0.00	0.00	0.00	0	0	0
MLGS3	05/20/2022	2 24	0	-4	4	0.00	11.07	12.93	0.00	0.00	0.00	0.00	0.00	0.00	0	0	0
MLGS3	05/21/2022	2 24	0	-5	5	0.00	24.00	0.00	0.00	0.00	0.00	0.00	0.00	0.00	0	0	0
MLGS3	05/22/2022	2 24	0	-5	5	0.00	24.00	0.00	0.00	0.00	0.00	0.00	0.00	0.00	0	0	0
MLGS3	05/23/2022	2 24	0	-5	5	0.00	24.00	0.00	0.00	0.00	0.00	0.00	0.00	0.00	0	0	0
MLGS3	05/24/2022	2 24	0	-5	5	0.00	24.00	0.00	0.00	0.00	0.00	0.00	0.00	0.00	0	0	0
MLGS3	05/25/2022	2 24	0	-5	5	0.02	23.02	0.97	0.00	0.00	0.00	0.00	0.00	0.00	0	0	0
MLGS3	05/26/2022	2 24	0	-5	5	0.00	24.00	0.00	0.00	0.00	0.00	0.00	0.00	0.00	0	0	0
MLGS3	05/27/2022	2 24	0	-5	5	0.00	13.50	10.50	0.00	0.00	0.00	0.00	0.00	0.00	0	0	0

From: 04/01/2022 To: 06/01/2022

(NERC, Inc OMC)

(indice)	Date	Period Hours	Gross MWh	Net MWh	SS MWh	SH	RS	FOH	РОН	МОН	EFDH	EPDH	EFDHRS	EMDH	SF	BS	IS
MLGS3	05/28/2022	24	0	-5	5	0.00	24.00	0.00	0.00	0.00	0.00	0.00	0.00	0.00	0	0	0
MLGS3	05/29/2022	24	0	-5	5	0.00	24.00	0.00	0.00	0.00	0.00	0.00	0.00	0.00	0	0	0
MLGS3	05/30/2022	24	0	-5	5	0.00	24.00	0.00	0.00	0.00	0.00	0.00	0.00	0.00	0	0	0
MLGS3	05/31/2022	24	0	-5	5	0.00	24.00	0.00	0.00	0.00	0.00	0.00	0.00	0.00	0	0	0

Proprietary & Confidential Page 14 of 20 Print Date & Time: 07/20/22 04:10 PM

From: 04/01/2022 To: 06/01/2022

	Date	Period Hours		Net MWh	SS MWh	SH	RS	FOH	РОН	МОН	EFDH	EPDH	EFDHRS	EMDH	SF	BS	IS	
MLGS3	06/01/2022	24	0	-5	5	0.00	24.00	0.00	0.00	0.00	0.00	0.00	0.00	0.00	0	0	0	
MLGS3 Summary		1488	0	-295	295	0.02	1440.17	47.82	0.00	0.00	0.00	0.00	0.00	0.00	0	0	0	

From: 04/01/2022 To: 06/01/2022

(NERC, Inc OMC)

(NERC, Inc OMC)																	
	Date	Period Hours	Gross MWh	Net MWh	SS MWh	SH	RS	FOH	РОН	MOH	EFDH	EPDH	EFDHRS	EMDH	SF	BS	IS
MLGS4	04/01/2022	2 24	0	-2	2	0.00	24.00	0.00	0.00	0.00	0.00	0.00	0.00	0.00	0	0	0
MLGS4	04/02/2022	2 24	0	-2	2	0.00	24.00	0.00	0.00	0.00	0.00	0.00	0.00	0.00	0	0	0
MLGS4	04/03/2022	2 24	0	-2	2	0.00	16.00	8.00	0.00	0.00	0.00	0.00	0.00	0.00	0	0	0
MLGS4	04/04/2022	2 24	0	-2	2	0.00	24.00	0.00	0.00	0.00	0.00	0.00	0.00	0.00	0	0	0
MLGS4	04/05/2022	2 24	0	-2	2	0.00	24.00	0.00	0.00	0.00	0.00	0.00	0.00	0.00	0	0	0
MLGS4	04/06/2022	2 24	0	-2	2	0.00	24.00	0.00	0.00	0.00	0.00	0.00	0.00	0.00	0	0	0
MLGS4	04/07/2022	2 24	0	-2	2	0.00	24.00	0.00	0.00	0.00	0.00	0.00	0.00	0.00	0	0	0
MLGS4	04/08/2022	2 24	0	-2	2	0.00	24.00	0.00	0.00	0.00	0.00	0.00	0.00	0.00	0	0	0
MLGS4	04/09/2022	2 24	0	-2	2	0.00	24.00	0.00	0.00	0.00	0.00	0.00	0.00	0.00	0	0	0
MLGS4	04/10/2022	2 24	0	-2	2	0.00	24.00	0.00	0.00	0.00	0.00	0.00	0.00	0.00	0	0	0
MLGS4	04/11/2022	2 24	0	-3	3	0.00	24.00	0.00	0.00	0.00	0.00	0.00	0.00	0.00	0	0	0
MLGS4	04/12/2022	2 24	0	-3	3	0.00	24.00	0.00	0.00	0.00	0.00	0.00	0.00	0.00	0	0	0
MLGS4	04/13/2022	2 24	0	-3	3	0.00	24.00	0.00	0.00	0.00	0.00	0.00	0.00	0.00	0	0	0
MLGS4	04/14/2022	2 24	0	-2	2	0.00	24.00	0.00	0.00	0.00	0.00	0.00	0.00	0.00	0	0	0
MLGS4	04/15/2022	2 24	0	-2	2	0.00	24.00	0.00	0.00	0.00	0.00	0.00	0.00	0.00	0	0	0
MLGS4	04/16/2022	2 24	0	-2	2	0.00	24.00	0.00	0.00	0.00	0.00	0.00	0.00	0.00	0	0	0
MLGS4	04/17/2022	2 24	0	-3	3	0.00	24.00	0.00	0.00	0.00	0.00	0.00	0.00	0.00	0	0	0
MLGS4	04/18/2022	2 24	0	-2	2	0.00	24.00	0.00	0.00	0.00	0.00	0.00	0.00	0.00	0	0	0
MLGS4	04/19/2022	2 24	0	-2	2	0.00	24.00	0.00	0.00	0.00	0.00	0.00	0.00	0.00	0	0	0
MLGS4	04/20/2022	2 24	0	-2	2	0.00	24.00	0.00	0.00	0.00	0.00	0.00	0.00	0.00	0	0	0
MLGS4	04/21/2022	2 24	0	-2	2	0.00	24.00	0.00	0.00	0.00	0.00	0.00	0.00	0.00	0	0	0
MLGS4	04/22/2022	2 24	0	-2	2	0.00	24.00	0.00	0.00	0.00	0.00	0.00	0.00	0.00	0	0	0
MLGS4	04/23/2022	2 24	0	-2	2	0.00	24.00	0.00	0.00	0.00	0.00	0.00	0.00	0.00	0	0	0
MLGS4	04/24/2022	2 24	0	-3	3	0.00	24.00	0.00	0.00	0.00	0.00	0.00	0.00	0.00	0	0	0
MLGS4	04/25/2022	2 24	0	-3	3	0.00	24.00	0.00	0.00	0.00	0.00	0.00	0.00	0.00	0	0	0
MLGS4	04/26/2022	2 24	0	-1	1	0.00	24.00	0.00	0.00	0.00	0.00	0.00	0.00	0.00	0	0	0
MLGS4	04/27/2022	2 24	0	-2	2	0.00	24.00	0.00	0.00	0.00	0.00	0.00	0.00	0.00	0	0	0

Print Date & Time: 07/20/22 04:10 PM

From: 04/01/2022 To: 06/01/2022

(NERC, Inc OMC)

		Date	Period Hours		Net MWh	SS MWh	SH	RS	FOH	РОН	МОН	EFDH	EPDH	EFDHRS	EMDH	SF	BS	IS
	GS4	04/29/2022	2 24	0	-2	2	0.00	24.00	0.00	0.00	0.00	0.00	0.00	0.00	0.00	0	0	0
LGS4 04/29/2022 24 0 -2 2 0.00 24.00 0.00 0.00 0.00 0.00 0.00	MLGS4	04/30/2022	2 24	0	-2	2	0.00	24.00	0.00	0.00	0.00	0.00	0.00	0.00	0.00	0	0	0

Proprietary & Confidential Page 17 of 20 Print Date & Time: 07/20/22 04:10 PM

From: 04/01/2022 To: 06/01/2022

(NERC, Inc OMC)																	
	Date	Period Hours	Gross MWh	Net MWh	SS MWh	SH	RS	FOH	РОН	MOH	EFDH	EPDH	EFDHRS	EMDH	SF	BS	IS
MLGS4	05/01/2022	2 24	0	-2	2	0.00	24.00	0.00	0.00	0.00	0.00	0.00	0.00	0.00	0	0	0
MLGS4	05/02/2022	2 24	0	-2	2	0.00	24.00	0.00	0.00	0.00	0.00	0.00	0.00	0.00	0	0	0
MLGS4	05/03/2022	2 24	0	-2	2	0.00	24.00	0.00	0.00	0.00	0.00	0.00	0.00	0.00	0	0	0
MLGS4	05/04/2022	2 24	0	-2	2	0.00	24.00	0.00	0.00	0.00	0.00	0.00	0.00	0.00	0	0	0
MLGS4	05/05/2022	2 24	0	-2	2	0.00	24.00	0.00	0.00	0.00	0.00	0.00	0.00	0.00	0	0	0
MLGS4	05/06/2022	2 24	0	-2	2	0.00	24.00	0.00	0.00	0.00	0.00	0.00	0.00	0.00	0	0	0
MLGS4	05/07/2022	2 24	0	-2	2	0.00	24.00	0.00	0.00	0.00	0.00	0.00	0.00	0.00	0	0	0
MLGS4	05/08/2022	2 24	0	-2	2	0.00	24.00	0.00	0.00	0.00	0.00	0.00	0.00	0.00	0	0	0
MLGS4	05/09/2022	2 24	0	-3	3	0.00	24.00	0.00	0.00	0.00	0.00	0.00	0.00	0.00	0	0	0
MLGS4	05/10/2022	2 24	0	-3	3	0.00	24.00	0.00	0.00	0.00	0.00	0.00	0.00	0.00	0	0	0
MLGS4	05/11/2022	2 24	213	207	6	1.72	22.28	0.00	0.00	0.00	0.00	0.00	0.00	0.00	0	0	0
MLGS4	05/12/2022	2 24	0	-2	2	0.00	24.00	0.00	0.00	0.00	0.00	0.00	0.00	0.00	0	0	0
MLGS4	05/13/2022	2 24	0	-2	2	0.00	24.00	0.00	0.00	0.00	0.00	0.00	0.00	0.00	0	0	0
MLGS4	05/14/2022	2 24	0	-2	2	0.00	8.58	15.42	0.00	0.00	0.00	0.00	0.00	0.00	0	0	0
MLGS4	05/15/2022	2 24	0	-2	2	0.00	24.00	0.00	0.00	0.00	0.00	0.00	0.00	0.00	0	0	0
MLGS4	05/16/2022	2 24	563	553	10	2.97	21.03	0.00	0.00	0.00	0.00	0.00	0.00	0.00	0	0	0
MLGS4	05/17/2022	2 24	0	-2	2	0.00	24.00	0.00	0.00	0.00	0.00	0.00	0.00	0.00	0	0	0
MLGS4	05/18/2022	2 24	0	-2	2	0.00	24.00	0.00	0.00	0.00	0.00	0.00	0.00	0.00	0	0	0
MLGS4	05/19/2022	2 24	0	-2	2	0.00	24.00	0.00	0.00	0.00	0.00	0.00	0.00	0.00	0	0	0
MLGS4	05/20/2022	2 24	0	-2	2	0.00	11.07	12.93	0.00	0.00	0.00	0.00	0.00	0.00	0	0	0
MLGS4	05/21/2022	2 24	0	-2	2	0.00	24.00	0.00	0.00	0.00	0.00	0.00	0.00	0.00	0	0	0
MLGS4	05/22/2022	2 24	0	-2	2	0.00	24.00	0.00	0.00	0.00	0.00	0.00	0.00	0.00	0	0	0
MLGS4	05/23/2022	2 24	0	-2	2	0.00	24.00	0.00	0.00	0.00	0.00	0.00	0.00	0.00	0	0	0
MLGS4	05/24/2022	2 24	0	-2	2	0.00	24.00	0.00	0.00	0.00	0.00	0.00	0.00	0.00	0	0	0
MLGS4	05/25/2022	2 24	0	-2	2	0.00	24.00	0.00	0.00	0.00	0.00	0.00	0.00	0.00	0	0	0
MLGS4	05/26/2022	2 24	0	-2	2	0.00	24.00	0.00	0.00	0.00	0.00	0.00	0.00	0.00	0	0	0
MLGS4	05/27/2022	2 24	0	-2	2	0.02	13.50	10.48	0.00	0.00	0.00	0.00	0.00	0.00	0	0	0

From: 04/01/2022 To: 06/01/2022

,	Date	Period Hours	Gross MWh	Net MWh	SS MWh	SH	RS	FOH	РОН	МОН	EFDH	EPDH	EFDHRS	EMDH	SF	BS	IS
MLGS4	05/28/2022	24	0	-2	2	0.00	24.00	0.00	0.00	0.00	0.00	0.00	0.00	0.00	0	0	0
MLGS4	05/29/2022	24	0	-2	2	0.00	24.00	0.00	0.00	0.00	0.00	0.00	0.00	0.00	0	0	0
MLGS4	05/30/2022	24	0	-2	2	0.00	24.00	0.00	0.00	0.00	0.00	0.00	0.00	0.00	0	0	0
MLGS4	05/31/2022	24	0	-2	2	0.00	24.00	0.00	0.00	0.00	0.00	0.00	0.00	0.00	0	0	0

#### **Generation Report**

From: 04/01/2022 To: 06/01/2022

(NERC, Inc OMC)

	Date	Period Hours		Net MWh	SS MWh	SH	RS	FOH	РОН	МОН	EFDH	EPDH	EFDHRS	EMDH	SF	BS	IS
MLGS4	06/01/2022	24	0	-2	2	0.00	24.00	0.00	0.00	0.00	0.00	0.00	0.00	0.00	0	0	0
<b>MLGS4 Summary</b>		1488	776	616	160	4.70	1436.47	46.83	0.00	0.00	0.00	0.00	0.00	0.00	0	0	0

#### Marsh Landing Generating Station Quarterly Operation Report

#### 4.0 Air Quality Documents Submitted with this Report

The following table lists the Conditions of Certification that require quarterly input, and an indication to what if any information is included in this operation report at the end of this section. This table is updated to account for the 2019 Black Start Amendment and 2021 Source Testing Amendment. This table and following section show revised text as <u>underlined</u> and <u>bold</u> changes. Future quarterly report will have these changes incorporated as shown.

Condition of	Description	Item	Subsecti
Certification	•	Included	on
AQ-11	Natural Gas Sulfur Content	Yes	4.1
AQ-12	Hourly Heat Input Rate	Yes	4.2
AQ-13	Daily Heat Input Rate	Yes	4.3
AQ-14	Yearly Heat Input Rate	Yes	4.4
AQ-15	Combined Operating Hours	Yes	4.5
AQ-16	SCR/Oxidation Catalyst O&M	Yes	4.6
AQ-17	Operation Within Emission Limits	Yes	4.7
AQ-18	SU/SD Emission Limits	Yes	4.8
AQ-19	Combustor Tuning Limits	Yes	4.9
AQ-20	Daily Combined Emission Limits including SU/SD	Yes	4.10
	Daily Combined Emission Limits including		
AQ-21	SU/SD/Tuning	Yes	4.11
	Yearly Combined Emission Limits including		
AQ-22	SU/SD/Tuning/Malfunctions	Yes	4.12
AQ-23	Yearly Max Projected Toxic Emission Rates	Yes	4.13
AQ-31	Calculated Sulfuric Acid Mist Emission Rate	Yes	4.14
AQ-33	Yearly Combined Sulfuric Acid Mist Emissions	Yes	4.15
AQ-35	Air District Reports and Notifications	Yes	4.16
AQ-37	Air Permit Violation Reports	Yes	4.17
AQ-40	CEMS Audit Results	Yes	4.18
AQ-44	Black Start Operation Daily Emissions Limits	Yes	4.19
	Black Start Readiness Testing Annual Emissions	Yes	
AQ-45	<u>Limits</u>		4.20
	Black Start Operation and Readiness Testing	Yes	
AQ-46	Annual Emissions		4.21
	Black Start Operation and Readiness Testing	Yes	
<u>AQ-47</u>	Offset Credit Accounting		4.22
AQ- <u>48</u>	Diesel Engine Hours for Reliability-Related	Yes	4.23
	Testing		
AQ- <u><b>49</b></u>	Limitations for Operation of Diesel Engine	Yes	4.24

Section 4.1 Natural Gas Sulfur Content



#### AQ-11 - Natural Gas Sulfur Content

The natural gas fuel supplied to Marsh Landing Generating Station was sampled and analyzed for sulfur content on a monthly basis during the report period of April 1 – June 30, 2022. The results of the analysis demonstrate that the sulfur content of the natural gas fuel was less than 1 grain per 100 standard cubic feet. The results from the analysis of the monthly samples are tabulated below for each month during the report period.

Month/Year	Sampling Date	Results (gr/100 scf)
April/2022	4/5/22	0.147
May/2022	5/23/22	0.131
June/2022	6/8/22	<0.120

Laboratory Analysis Reports are available upon request.

Section 4.2 Hourly Heat Input Rate



#### AQ-12 – Hourly Heat Input Rate

The hourly heat input rate to each Gas Turbine at Marsh Landing Generating Station was less than 2,202 MMBtu per hour, as recorded by the Continuous Emissions Monitoring Systems (CEMS) during the report period of April 1 – June 30, 2022. The following table provides the maximum hourly heat input rate, in MMBtu per hour for each Gas Turbine during the report period, and the date and hour that the maximum hourly heat input rate occurred.

Unit	Maximum Heat Input Rate (MMBtu/Hr)	Date/Hour
1	2098.6	6/13/2022, Hour 03
2	2109.6	6/13/2022, Hour 02
3	2074.0	6/13/2022, Hour 03
4	2107.2	5/16/2022, Hour 19

Detailed records of hourly heat input rates to each gas turbine are available upon request.

Section 4.3
Daily Heat Input Rate



#### AQ-13 – Daily Heat Input Rate

The daily heat input rate to each Gas Turbine at Marsh Landing Generating Station was less than 52,848 MMBtu per day, as recorded by the Continuous Emissions Monitoring Systems (CEMS) during the report period of April 1 – June 30, 2022. The following table provides the maximum daily heat input rate, in MMBtu per day for each Gas Turbine during the report period, and the date that the maximum daily heat input rate occurred.

Unit	Maximum Heat Input Rate (MMBtu/Day)	Date			
1	10,731.5	6/21/2022			
2	27,672.3	4/26/2022			
3	12,207.1	6/23/2022			
4	23,973.0	6/21/2022			

Detailed records of daily heat input rates to each gas turbine are available upon request.

Section 4.4 Yearly Heat Input Rate



#### AQ-14 – Yearly Heat Input Rate

The combined cumulative yearly heat input rate to all four Gas Turbines at Marsh Landing Generating Station was less than 13,994,976 MMBtu per year, excluding heat input rate during black start readiness testing, commissioning, and emergency operations, as recorded by the Continuous Emissions Monitoring Systems (CEMS) during the report period of April 1 – June 30, 2022. The following table provides the combined cumulative yearly heat input rate for all four Gas Turbines, in MMBtu per year for each month during the report period.


Month/Year	Combined Monthly Heat Input Rate (MMBtu/Month)	Combined Cumulative Yearly Heat Input Rate (MMBtu/Year)
April/2022	47,588.54	2,218,763.7
May/2022	20,755.74	2,155,037.7
June/2022	283,632.55	2,011,940.8

### No black start commissioning, readiness testing, or emergency operation activities occurred during the reporting period.

Detailed records of yearly heat input rates to all four gas turbines are available upon request.

Note: The term "Year" is defined in the Permit to Operate issued by the BAAQMD for Marsh Landing Generating Station as "Any consecutive twelve-month period of time". Therefore, the values for the combined yearly operating hours listed above, in hours per year, are for a "rolling" 12-month period (e.g. the yearly value listed for April/2022 includes the 12-month period from May 2021 through April 2022).

Section 4.5 Combined Operating Hours



#### AQ-15 – Combined Operating Hours

The combined operating hours for all four units at Marsh Landing Generating Station was less than 7,008 hours per year, excluding operations for black start commissioning, readiness testing, and/or emergency operations, as recorded by the Continuous Emissions Monitoring Systems (CEMS) during the report period of April 1 – June 30, 2022. The following table provides the combined operating hours for all four units, in hours per year for each month during the report period.

Month/Year	Combined Monthly Operating Hours (Hours/Month)	Combined Yearly Operating Hours (Hours/Year)
April/2022	27.32	1,175.40
May/2022	11.53	1,140.70
June/2022	159.00	1,072.20

### No black start commissioning, readiness testing, or emergency operation activities occurred during the reporting period.

Detailed records of the combined operating hours to all four units are available upon request.

Note: The term "Year" is defined in the Permit to Operate issued by the BAAQMD for Marsh Landing Generating Station as "Any consecutive twelve-month period of time". Therefore, the values for the combined yearly operating hours listed above, in hours per year, are for a "rolling" 12-month period (e.g., the yearly value listed for April 2022 includes the 12-month period from May 2021 through April 2022).

Section 4.6 SCR/Oxidation Catalyst O&M




#### AQ-16 – SCR/Oxidation Catalyst O&M

Each Gas Turbine at Marsh Landing Generating Station was properly abated by its associated Selective Catalytic Reduction (SCR) System and Oxidation Catalyst System during the report period of April 1 – June 30, 2022, whenever fuel was combusted in the gas turbine and the corresponding SCR catalyst bed temperature had reached the minimum operating temperature. The SCR System and Oxidation Catalyst System for each Gas Turbine was properly operated and maintained throughout this reporting period.

Detailed records of fuel combustion, SCR catalyst bed temperature and SCR System operation are available upon request.

Section 4.7 Operation Within Emission Limits



#### AQ-17 – Operation Within Emission Limits

Summary reports of NOx, CO and NH3 emissions for each Gas Turbine at Marsh Landing Generating Station are provided for each month during the report period of April 1 – June 30, 2022. The summary reports provide a listing of the maximum 1-hour values for NOx concentration, NOx lb/MMBtu, NOx lb/hr, NOx lb/hour containing a startup, CO concentration, CO lb/MMBtu, CO lb/hr, CO lb/hr containing a startup and the maximum 3-hour values for NH3 concentration. These requirements do not apply during black start readiness testing, commissioning, and/or emergency operations. The emission values listed in the summary reports are calculated directly from CEMS analyzer measurements and do not include any data recorded during startups, combustor tuning events or shutdowns except for the maximum NOx and CO lb/hr values during an hour containing a startup. The data in these reports demonstrate compliance with the emissions limits identified in Conditions 17 a, b, c, d and e.

Emissions of POC, SO2 and PM-10/PM are calculated using emission factors, either determined by source testing (POC, PM-10/PM), or from an EPA default value (SO2, for PNG fuel) and the maximum hourly heat input rate, in lb/MMBtu recorded during the report period of April 1 – June 30, 2022. (Values of Maximum Hourly Heat Input Rate are listed in AQ-12). The maximum calculated values for the emissions of POC, SO2 and PM-10/PM are listed in the following table. The values listed in this table demonstrate compliance with the emissions limits identified in Conditions 17 f, g, h and i.

	Maximum Calculated Emissions 4/1/2022 – 6/30/2022													
	POC POC SO2 SO2 PM-10/PM PM-10 Lb/MMBtu Lb/Hr Lb/MMBtu Lb/Hr Lb/MMBtu Lb/H													
Unit 1	0.00014	0.29380	0.0006	1.26	0.0020	4.20								
Unit 2	0.00014	0.29534	0.0006	1.27	0.0020	4.22								
Unit 3	0.00041	0.85034	0.0006	1.24	0.0030	6.22								
Unit 4	0.00010	0.21072	0.0006	1.26	0.0030	6.32								

No black start commissioning, readiness testing, or emergency operation activities occurred during the reporting period.

Detailed records of emissions data are available upon request.

### NRG Marsh Landing Marsh Landing Generating Station, Unit 1 NOx, CO and NH3 Emissions

April 2022			NOx					со			NH3
Day	Max 1-hr ppm @ 15% O2	Max 1-hr lb/mmBtu	Max 1-hr lbs/hr	Max 1-hr lb/startup	Daily Total lbs	Max 1-hr ppm @ 15% O2	Max 1-hr lb/mmBtu	Max 1-hr lbs/hr	Max 1-hr lb/startup	Daily Total lbs	Max 3-hr ppm @ 15% O2
1-Apr-22	0.0	0.00000	0.00	0.0	0.0	0.0	0.00000	0.0	0.0	0.0	0.0
2-Apr-22	0.0	0.00000	0.00	0.0	0.0	0.0	0.00000	0.0	0.0	0.0	0.0
3-Apr-22	0.0	0.00000	0.00	0.0	0.0	0.0	0.00000	0.0	0.0	0.0	0.0
4-Apr-22	0.0	0.00000	0.00	0.0	0.0	0.0	0.00000	0.0	0.0	0.0	0.0
5-Apr-22	0.0	0.00000	0.00	0.0	0.0	0.0	0.00000	0.0	0.0	0.0	0.0
6-Apr-22	0.0	0.00000	0.00	0.0	0.0	0.0	0.00000	0.0	0.0	0.0	0.0
7-Apr-22	0.0	0.00000	0.00	0.0	0.0	0.0	0.00000	0.0	0.0	0.0	0.0
8-Apr-22	0.0	0.00000	0.00	0.0	0.0	0.0	0.00000	0.0	0.0	0.0	0.0
9-Apr-22	0.0	0.00000	0.00	0.0	0.0	0.0	0.00000	0.0	0.0	0.0	0.0
10-Apr-22	0.0	0.00000	0.00	0.0	0.0	0.0	0.00000	0.0	0.0	0.0	0.0
11-Apr-22	0.0	0.00000	0.00	0.0	0.0	0.0	0.00000	0.0	0.0	0.0	0.0
12-Apr-22	0.0	0.00000	0.00	0.0	0.0	0.0	0.00000	0.0	0.0	0.0	0.0
13-Apr-22	0.0	0.00000	0.00	0.0	0.0	0.0	0.00000	0.0	0.0	0.0	0.0
14-Apr-22	0.0	0.00000	0.00	0.0	0.0	0.0	0.00000	0.0	0.0	0.0	0.0
15-Apr-22	0.0	0.00000	0.00	0.0	0.0	0.0	0.00000	0.0	0.0	0.0	0.0
16-Apr-22	0.0	0.00000	0.00	0.0	0.0	0.0	0.00000	0.0	0.0	0.0	0.0
17-Apr-22	0.0	0.00000	0.00	0.0	0.0	0.0	0.00000	0.0	0.0	0.0	0.0
18-Apr-22	0.0	0.00000	0.00	0.0	0.0	0.0	0.00000	0.0	0.0	0.0	0.0
19-Apr-22	0.0	0.00000	0.00	0.0	0.0	0.0	0.00000	0.0	0.0	0.0	0.0
20-Apr-22	0.0	0.00000	0.00	0.0	0.0	0.0	0.00000	0.0	0.0	0.0	0.0
21-Apr-22	0.0	0.00000	0.00	0.0	0.0	0.0	0.00000	0.0	0.0	0.0	0.0
22-Apr-22	0.0	0.00000	0.00	0.0	0.0	0.0	0.00000	0.0	0.0	0.0	0.0
23-Apr-22	0.0	0.00000	0.00	0.0	0.0	0.0	0.00000	0.0	0.0	0.0	0.0
24-Apr-22	0.0	0.00000	0.00	0.0	0.0	0.0	0.00000	0.0	0.0	0.0	0.0
25-Apr-22	0.0	0.00000	0.00	0.0	0.0	0.0	0.00000	0.0	0.0	0.0	0.0
26-Apr-22	0.0	0.00000	0.00	0.0	0.0	0.0	0.00000	0.0	0.0	0.0	0.0
27-Apr-22	0.0	0.00000	0.00	0.0	0.0	0.0	0.00000	0.0	0.0	0.0	0.0
28-Apr-22	0.0	0.00000	0.00	0.0	0.0	0.0	0.00000	0.0	0.0	0.0	0.0
29-Apr-22	0.0	0.00000	0.00	0.0	0.0	0.0	0.00000	0.0	0.0	0.0	0.0
30-Apr-22	0.0	0.00000	0.00	0.0	0.0	0.0	0.00000	0.0	0.0	0.0	0.0
Mo. Total					0.0					0.0	
12-Mo. Total	]				2,085.9					4,325.7	

Notes

<sup>\*</sup> Less than 60 minute rolling value

<sup>\*\*</sup> Invalid 3-hr rolling value

### NRG Marsh Landing Marsh Landing Generating Station, Unit 2 NOx, CO and NH3 Emissions

April			NOx					СО			NH3
2022											14113
Day	Max 1-hr ppm @ 15% O2	Max 1-hr lb/mmBtu	Max 1-hr lbs/hr	Max 1-hr lb/startup	Daily Total lbs	Max 1-hr ppm @ 15% O2	Max 1-hr lb/mmBtu	Max 1-hr lbs/hr	Max 1-hr lb/startup	Daily Total lbs	Max 3-hr ppm @ 15% O2
1-Apr-22	0.0	0.00000	0.00	0.0	0.0	0.0	0.00000	0.0	0.0	0.0	0.0
2-Apr-22	0.0	0.00000	0.00	0.0	0.0	0.0	0.00000	0.0	0.0	0.0	0.0
3-Apr-22	0.0	0.00000	0.00	0.0	0.0	0.0	0.00000	0.0	0.0	0.0	0.0
4-Apr-22	0.0	0.00000	0.00	0.0	0.0	0.0	0.00000	0.0	0.0	0.0	0.0
5-Apr-22	0.0	0.00000	0.00	0.0	0.0	0.0	0.00000	0.0	0.0	0.0	0.0
6-Apr-22	0.0	0.00000	0.00	0.0	0.0	0.0	0.00000	0.0	0.0	0.0	0.0
7-Apr-22	0.0	0.00000	0.00	0.0	0.0	0.0	0.00000	0.0	0.0	0.0	0.0
8-Apr-22	0.0	0.00000	0.00	0.0	0.0	0.0	0.00000	0.0	0.0	0.0	0.0
9-Apr-22	0.0	0.00000	0.00	0.0	0.0	0.0	0.00000	0.0	0.0	0.0	0.0
10-Apr-22	0.0	0.00000	0.00	0.0	0.0	0.0	0.00000	0.0	0.0	0.0	0.0
11-Apr-22	0.0	0.00000	0.00	0.0	0.0	0.0	0.00000	0.0	0.0	0.0	0.0
12-Apr-22	0.0	0.00000	0.00	0.0	0.0	0.0	0.00000	0.0	0.0	0.0	0.0
13-Apr-22	0.0	0.00000	0.00	0.0	0.0	0.0	0.00000	0.0	0.0	0.0	0.0
14-Apr-22	1.7	0.00638	12.79	21.6	42.6	0.0	0.00004	0.0	121.8	165.9	1.2
15-Apr-22	1.7	0.00617	11.65	19.9	42.9	0.0	0.00004	0.1	106.0	178.6	1.0
16-Apr-22	0.0	0.00000	0.00	0.0	0.0	0.0	0.00000	0.0	0.0	0.0	0.0
17-Apr-22	0.0	0.00000	0.00	0.0	0.0	0.0	0.00000	0.0	0.0	0.0	0.0
18-Apr-22	0.0	0.00000	0.00	0.0	0.0	0.0	0.00000	0.0	0.0	0.0	0.0
19-Apr-22	0.0	0.00000	0.00	0.0	0.0	0.0	0.00000	0.0	0.0	0.0	0.0
20-Apr-22	0.0	0.00000	0.00	0.0	0.0	0.0	0.00000	0.0	0.0	0.0	0.0
21-Apr-22	0.0	0.00000	0.00	0.0	0.0	0.0	0.00000	0.0	0.0	0.0	0.0
22-Apr-22	0.0	0.00000	0.00	0.0	0.0	0.0	0.00000	0.0	0.0	0.0	0.0
23-Apr-22	0.0	0.00000	0.00	0.0	0.0	0.0	0.00000	0.0	0.0	0.0	0.0
24-Apr-22	0.0	0.00000	0.00	0.0	0.0	0.0	0.00000	0.0	0.0	0.0	0.0
25-Apr-22	1.8	0.00653	12.52	18.5	79.6	0.7	0.00163	2.4	106.0	158.6	1.6
26-Apr-22	1.8	0.00669	12.66	16.6	185.8	0.9	0.00203	3.0	124.5	220.6	2.1
27-Apr-22	0.0	0.00000	0.00	0.0	0.0	0.0	0.00000	0.0	0.0	0.0	0.0
28-Apr-22	0.0	0.00000	0.00	0.0	0.0	0.0	0.00000	0.0	0.0	0.0	0.0
29-Apr-22	0.0	0.00000	0.00	0.0	0.0	0.0	0.00000	0.0	0.0	0.0	0.0
30-Apr-22	0.0	0.00000	0.00	0.0	0.0	0.0	0.00000	0.0	0.0	0.0	0.0
Mo. Total					350.8					723.7	
12-Mo. Total					4,994.3					7,594.1	

Notes

<sup>\*</sup> Less than 60 minute rolling value

<sup>\*\*</sup> Invalid 3-hr rolling value

### NRG Marsh Landing Marsh Landing Generating Station, Unit 3 NOx, CO and NH3 Emissions

April			NOx					со			NH3
2022								I		<u> </u>	
Day	Max 1-hr ppm @ 15% O2	Max 1-hr lb/mmBtu	Max 1-hr lbs/hr	Max 1-hr lb/startup	Daily Total lbs	Max 1-hr ppm @ 15% O2	Max 1-hr lb/mmBtu	Max 1-hr lbs/hr	Max 1-hr lb/startup	Daily Total lbs	Max 3-hr ppm @ 15% O2
1-Apr-22	0.0	0.00000	0.00	0.0	0.0	0.0	0.00000	0.0	0.0	0.0	0.0
2-Apr-22	0.0	0.00000	0.00	0.0	0.0	0.0	0.00000	0.0	0.0	0.0	0.0
3-Apr-22	0.0	0.00000	0.00	0.0	0.0	0.0	0.00000	0.0	0.0	0.0	0.0
4-Apr-22	0.0	0.00000	0.00	0.0	0.0	0.0	0.00000	0.0	0.0	0.0	0.0
5-Apr-22	0.0	0.00000	0.00	0.0	0.0	0.0	0.00000	0.0	0.0	0.0	0.0
6-Apr-22	0.0	0.00000	0.00	0.0	0.0	0.0	0.00000	0.0	0.0	0.0	0.0
7-Apr-22	0.0	0.00000	0.00	0.0	0.0	0.0	0.00000	0.0	0.0	0.0	0.0
8-Apr-22	0.0	0.00000	0.00	0.0	0.0	0.0	0.00000	0.0	0.0	0.0	0.0
9-Apr-22	0.0	0.00000	0.00	0.0	0.0	0.0	0.00000	0.0	0.0	0.0	0.0
10-Apr-22	0.0	0.00000	0.00	0.0	0.0	0.0	0.00000	0.0	0.0	0.0	0.0
11-Apr-22	0.0	0.00000	0.00	0.0	0.0	0.0	0.00000	0.0	0.0	0.0	0.0
12-Apr-22	0.0	0.00000	0.00	0.0	0.0	0.0	0.00000	0.0	0.0	0.0	0.0
13-Apr-22	0.0	0.00000	0.00	0.0	0.0	0.0	0.00000	0.0	0.0	0.0	0.0
14-Apr-22	0.0	0.00000	0.00	0.0	0.0	0.0	0.00000	0.0	0.0	0.0	0.0
15-Apr-22	0.0	0.00000	0.00	0.0	0.0	0.0	0.00000	0.0	0.0	0.0	0.0
16-Apr-22	0.0	0.00000	0.00	0.0	0.0	0.0	0.00000	0.0	0.0	0.0	0.0
17-Apr-22	0.0	0.00000	0.00	0.0	0.0	0.0	0.00000	0.0	0.0	0.0	0.0
18-Apr-22	0.0	0.00000	0.00	0.0	0.0	0.0	0.00000	0.0	0.0	0.0	0.0
19-Apr-22	0.0	0.00000	0.00	0.0	0.0	0.0	0.00000	0.0	0.0	0.0	0.0
20-Apr-22	0.0	0.00000	0.00	0.0	0.0	0.0	0.00000	0.0	0.0	0.0	0.0
21-Apr-22	0.0	0.00000	0.00	0.0	0.0	0.0	0.00000	0.0	0.0	0.0	0.0
22-Apr-22	0.0	0.00000	0.00	0.0	0.0	0.0	0.00000	0.0	0.0	0.0	0.0
23-Apr-22	0.0	0.00000	0.00	0.0	0.0	0.0	0.00000	0.0	0.0	0.0	0.0
24-Apr-22	0.0	0.00000	0.00	0.0	0.0	0.0	0.00000	0.0	0.0	0.0	0.0
25-Apr-22	0.0	0.00000	0.00	0.0	0.0	0.0	0.00000	0.0	0.0	0.0	0.0
26-Apr-22	0.0	0.00000	0.00	0.0	0.0	0.0	0.00000	0.0	0.0	0.0	0.0
27-Apr-22	0.0	0.00000	0.00	0.0	0.0	0.0	0.00000	0.0	0.0	0.0	0.0
28-Apr-22	0.0	0.00000	0.00	0.0	0.0	0.0	0.00000	0.0	0.0	0.0	0.0
29-Apr-22	0.0	0.00000	0.00	0.0	0.0	0.0	0.00000	0.0	0.0	0.0	0.0
30-Apr-22	0.0	0.00000	0.00	0.0	0.0	0.0	0.00000	0.0	0.0	0.0	0.0
Mo. Total					0.0					0.0	
12-Mo. Total	]				2,848.4					4,641.5	

Notes

<sup>\*</sup> Less than 60 minute rolling value

<sup>\*\*</sup> Invalid 3-hr rolling value

### NRG Marsh Landing Marsh Landing Generating Station, Unit 4 NOx, CO and NH3 Emissions

April 2022			NOx					со			NH3
Day	Max 1-hr ppm @ 15% O2	Max 1-hr lb/mmBtu	Max 1-hr lbs/hr	Max 1-hr lb/startup	Daily Total lbs	Max 1-hr ppm @ 15% O2	Max 1-hr lb/mmBtu	Max 1-hr lbs/hr	Max 1-hr lb/startup	Daily Total Ibs	Max 3-hr ppm @ 15% O2
1-Apr-21	0.0	0.00000	0.00	0.0	0.0	0.0	0.00000	0.0	0.0	0.0	0.0
2-Apr-21	0.0	0.00000	0.00	0.0	0.0	0.0	0.00000	0.0	0.0	0.0	0.0
3-Apr-21	0.0	0.00000	0.00	0.0	0.0	0.0	0.00000	0.0	0.0	0.0	0.0
4-Apr-21	0.0	0.00000	0.00	0.0	0.0	0.0	0.00000	0.0	0.0	0.0	0.0
5-Apr-21	0.0	0.00000	0.00	0.0	0.0	0.0	0.00000	0.0	0.0	0.0	0.0
6-Apr-21	0.0	0.00000	0.00	0.0	0.0	0.0	0.00000	0.0	0.0	0.0	0.0
7-Apr-21	0.0	0.00000	0.00	0.0	0.0	0.0	0.00000	0.0	0.0	0.0	0.0
8-Apr-21	0.0	0.00000	0.00	0.0	0.0	0.0	0.00000	0.0	0.0	0.0	0.0
9-Apr-21	0.0	0.00000	0.00	0.0	0.0	0.0	0.00000	0.0	0.0	0.0	0.0
10-Apr-21	0.0	0.00000	0.00	0.0	0.0	0.0	0.00000	0.0	0.0	0.0	0.0
11-Apr-21	0.0	0.00000	0.00	0.0	0.0	0.0	0.00000	0.0	0.0	0.0	0.0
12-Apr-21	0.0	0.00000	0.00	0.0	0.0	0.0	0.00000	0.0	0.0	0.0	0.0
13-Apr-21	0.0	0.00000	0.00	0.0	0.0	0.0	0.00000	0.0	0.0	0.0	0.0
14-Apr-21	0.0	0.00000	0.00	0.0	0.0	0.0	0.00000	0.0	0.0	0.0	0.0
15-Apr-21	0.0	0.00000	0.00	0.0	0.0	0.0	0.00000	0.0	0.0	0.0	0.0
16-Apr-21	0.0	0.00000	0.00	0.0	0.0	0.0	0.00000	0.0	0.0	0.0	0.0
17-Apr-21	0.0	0.00000	0.00	0.0	0.0	0.0	0.00000	0.0	0.0	0.0	0.0
18-Apr-21	0.0	0.00000	0.00	0.0	0.0	0.0	0.00000	0.0	0.0	0.0	0.0
19-Apr-21	0.0	0.00000	0.00	0.0	0.0	0.0	0.00000	0.0	0.0	0.0	0.0
20-Apr-21	0.0	0.00000	0.00	0.0	0.0	0.0	0.00000	0.0	0.0	0.0	0.0
21-Apr-21	0.0	0.00000	0.00	0.0	0.0	0.0	0.00000	0.0	0.0	0.0	0.0
22-Apr-21	0.0	0.00000	0.00	0.0	0.0	0.0	0.00000	0.0	0.0	0.0	0.0
23-Apr-21	0.0	0.00000	0.00	0.0	0.0	0.0	0.00000	0.0	0.0	0.0	0.0
24-Apr-21	0.0	0.00000	0.00	0.0	0.0	0.0	0.00000	0.0	0.0	0.0	0.0
25-Apr-21	0.0	0.00000	0.00	0.0	0.0	0.0	0.00000	0.0	0.0	0.0	0.0
26-Apr-21	0.0	0.00000	0.00	0.0	0.0	0.0	0.00000	0.0	0.0	0.0	0.0
27-Apr-21	0.0	0.00000	0.00	0.0	0.0	0.0	0.00000	0.0	0.0	0.0	0.0
28-Apr-21	0.0	0.00000	0.00	0.0	0.0	0.0	0.00000	0.0	0.0	0.0	0.0
29-Apr-21	0.0	0.00000	0.00	0.0	0.0	0.0	0.00000	0.0	0.0	0.0	0.0
30-Apr-21	0.0	0.00000	0.00	0.0	0.0	0.0	0.00000	0.0	0.0	0.0	0.0
Mo. Total					0.0					0.0	
12-Mo. Total	1				6,023.5					5,678.6	

Notes

<sup>\*</sup> Less than 60 minute rolling value

<sup>\*\*</sup> Invalid 3-hr rolling value

## NRG Marsh Landing Marsh Landing Generating Station, Unit 1 NOx, CO and NH3 Emissions

	1					T					
May 2022			NOx					со			NH3
Day	Max 1-hr ppm @ 15% O2	Max 1-hr lb/mmBtu	Max 1-hr lbs/hr	Max 1-hr lb/startup	Daily Total lbs	Max 1-hr ppm @ 15% O2	Max 1-hr lb/mmBtu	Max 1-hr lbs/hr	Max 1-hr lb/startup	Daily Total Ibs	Max 3-hr ppm @ 15% O2
1-May-22	0.0	0.00000	0.00	0.0	0.0	0.0	0.00000	0.0	0.0	0.0	0.0
2-May-22	0.0	0.00000	0.00	0.0	0.0	0.0	0.00000	0.0	0.0	0.0	0.0
3-May-22	0.0	0.00000	0.00	0.0	0.0	0.0	0.00000	0.0	0.0	0.0	0.0
4-May-22	0.0	0.00000	0.00	0.0	0.0	0.0	0.00000	0.0	0.0	0.0	0.0
5-May-22	0.0	0.00000	0.00	0.0	0.0	0.0	0.00000	0.0	0.0	0.0	0.0
6-May-22	0.0	0.00000	0.00	0.0	0.0	0.0	0.00000	0.0	0.0	0.0	0.0
7-May-22	0.0	0.00000	0.00	0.0	0.0	0.0	0.00000	0.0	0.0	0.0	0.0
8-May-22	0.0	0.00000	0.00	0.0	0.0	0.0	0.00000	0.0	0.0	0.0	0.0
9-May-22	0.0	0.00000	0.00	0.0	0.0	0.0	0.00000	0.0	0.0	0.0	0.0
10-May-22	0.0	0.00000	0.00	0.0	0.0	0.0	0.00000	0.0	0.0	0.0	0.0
11-May-22	0.0	0.00000	0.00	0.0	0.0	0.0	0.00000	0.0	0.0	0.0	0.0
12-May-22	0.0	0.00000	0.00	0.0	0.0	0.0	0.00000	0.0	0.0	0.0	0.0
13-May-22	0.0	0.00000	0.00	0.0	0.0	0.0	0.00000	0.0	0.0	0.0	0.0
14-May-22	1.7	0.00639	12.74	18.7	44.1	0.2	0.00043	0.9	109.8	187.3	2.1
15-May-22	0.0	0.00000	0.00	0.0	0.0	0.0	0.00000	0.0	0.0	0.0	0.0
16-May-22	0.0	0.00000	0.00	0.0	0.0	0.0	0.00000	0.0	0.0	0.0	0.0
17-May-22	0.0	0.00000	0.00	0.0	0.0	0.0	0.00000	0.0	0.0	0.0	0.0
18-May-22	0.0	0.00000	0.00	0.0	0.0	0.0	0.00000	0.0	0.0	0.0	0.0
19-May-22	0.0	0.00000	0.00	0.0	0.0	0.0	0.00000	0.0	0.0	0.0	0.0
20-May-22	0.0	0.00000	0.00	0.0	0.0	0.0	0.00000	0.0	0.0	0.0	0.0
21-May-22	0.0	0.00000	0.00	0.0	0.0	0.0	0.00000	0.0	0.0	0.0	0.0
22-May-22	0.0	0.00000	0.00	0.0	0.0	0.0	0.00000	0.0	0.0	0.0	0.0
23-May-22	0.0	0.00000	0.00	0.0	0.0	0.0	0.00000	0.0	0.0	0.0	0.0
24-May-22	0.0	0.00000	0.00	0.0	0.0	0.0	0.00000	0.0	0.0	0.0	0.0
25-May-22	0.0	0.00000	0.00	0.0	0.0	0.0	0.00000	0.0	0.0	0.0	0.0
26-May-22	0.0	0.00000	0.00	0.0	0.0	0.0	0.00000	0.0	0.0	0.0	0.0
27-May-22	0.0	0.00000	0.00	0.0	0.0	0.0	0.00000	0.0	0.0	0.0	0.0
28-May-22	0.0	0.00000	0.00	0.0	0.0	0.0	0.00000	0.0	0.0	0.0	0.0
29-May-22	0.0	0.00000	0.00	0.0	0.0	0.0	0.00000	0.0	0.0	0.0	0.0
30-May-22	0.0	0.00000	0.00	0.0	0.0	0.0	0.00000	0.0	0.0	0.0	0.0
31-May-22	0.0	0.00000	0.00	0.0	0.0	0.0	0.00000	0.0	0.0	0.0	0.0
Mo. Total					44.1					187.3	
12-Mo. Total	]				2,078.9					4,180.7	

Notes:

<sup>\*</sup> Less than 60 minute rolling value

<sup>\*\*</sup> Invalid 3-hr rolling value

## NRG Marsh Landing Marsh Landing Generating Station, Unit 2 NOx, CO and NH3 Emissions

May 2022			NOx					со			NH3
Day	Max 1-hr ppm @ 15% O2	Max 1-hr lb/mmBtu	Max 1-hr lbs/hr	Max 1-hr lb/startup	Daily Total lbs	Max 1-hr ppm @ 15% O2	Max 1-hr lb/mmBtu	Max 1-hr lbs/hr	Max 1-hr lb/startup	Daily Total lbs	Max 3-hr ppm @ 15% O2
1-May-22	0.0	0.00000	0.00	0.0	0.0	0.0	0.00000	0.0	0.0	0.0	0.0
2-May-22	0.0	0.00000	0.00	0.0	0.0	0.0	0.00000	0.0	0.0	0.0	0.0
3-May-22	0.0	0.00000	0.00	0.0	0.0	0.0	0.00000	0.0	0.0	0.0	0.0
4-May-22	0.0	0.00000	0.00	0.0	0.0	0.0	0.00000	0.0	0.0	0.0	0.0
5-May-22	0.0	0.00000	0.00	0.0	0.0	0.0	0.00000	0.0	0.0	0.0	0.0
6-May-22	0.0	0.00000	0.00	0.0	0.0	0.0	0.00000	0.0	0.0	0.0	0.0
7-May-22	0.0	0.00000	0.00	0.0	0.0	0.0	0.00000	0.0	0.0	0.0	0.0
8-May-22	0.0	0.00000	0.00	0.0	0.0	0.0	0.00000	0.0	0.0	0.0	0.0
9-May-22	0.0	0.00000	0.00	0.0	0.0	0.0	0.00000	0.0	0.0	0.0	0.0
10-May-22	0.0	0.00000	0.00	0.0	0.0	0.0	0.00000	0.0	0.0	0.0	0.0
11-May-22	*1.6	*0.00571	*9.14	20.8	31.0	*0.3	*0.00057	*0.8	121.1	185.8	2.2
12-May-22	0.0	0.00000	0.00	0.0	0.0	0.0	0.00000	0.0	0.0	0.0	0.0
13-May-22	0.0	0.00000	0.00	0.0	0.0	0.0	0.00000	0.0	0.0	0.0	0.0
14-May-22	1.7	0.00643	12.66	20.0	44.3	0.1	0.00026	0.5	103.6	169.0	1.5
15-May-22	0.0	0.00000	0.00	0.0	0.0	0.0	0.00000	0.0	0.0	0.0	0.0
16-May-22	0.0	0.00000	0.00	0.0	0.0	0.0	0.00000	0.0	0.0	0.0	0.0
17-May-22	0.0	0.00000	0.00	0.0	0.0	0.0	0.00000	0.0	0.0	0.0	0.0
18-May-22	0.0	0.00000	0.00	0.0	0.0	0.0	0.00000	0.0	0.0	0.0	0.0
19-May-22	0.0	0.00000	0.00	0.0	0.0	0.0	0.00000	0.0	0.0	0.0	0.0
20-May-22	0.0	0.00000	0.00	0.0	0.0	0.0	0.00000	0.0	0.0	0.0	0.0
21-May-22	0.0	0.00000	0.00	0.0	0.0	0.0	0.00000	0.0	0.0	0.0	0.0
22-May-22	0.0	0.00000	0.00	0.0	0.0	0.0	0.00000	0.0	0.0	0.0	0.0
23-May-22	0.0	0.00000	0.00	0.0	0.0	0.0	0.00000	0.0	0.0	0.0	0.0
24-May-22	0.0	0.00000	0.00	0.0	0.0	0.0	0.00000	0.0	0.0	0.0	0.0
25-May-22	0.0	0.00000	0.00	0.0	0.0	0.0	0.00000	0.0	0.0	0.0	0.0
26-May-22	0.0	0.00000	0.00	0.0	0.0	0.0	0.00000	0.0	0.0	0.0	0.0
27-May-22	0.0	0.00000	0.00	0.0	0.0	0.0	0.00000	0.0	0.0	0.0	0.0
28-May-22	0.0	0.00000	0.00	0.0	0.0	0.0	0.00000	0.0	0.0	0.0	0.0
29-May-22	0.0	0.00000	0.00	0.0	0.0	0.0	0.00000	0.0	0.0	0.0	0.0
30-May-22	0.0	0.00000	0.00	0.0	0.0	0.0	0.00000	0.0	0.0	0.0	0.0
31-May-22	0.0	0.00000	0.00	0.0	0.0	0.0	0.00000	0.0	0.0	0.0	0.0
Mo. Total					75.3			•		354.8	
12-Mo. Total	]				4,841.2	1				7,185.4	

Notes:

<sup>\*</sup> Less than 60 minute rolling value

<sup>\*\*</sup> Invalid 3-hr rolling value

#### NRG Marsh Landing Marsh Landing Generating Station, Unit 3 NOx, CO and NH3 Emissions

	1					T					
May 2022			NOx					со			NH3
Day	Max 1-hr ppm @ 15% O2	Max 1-hr lb/mmBtu	Max 1-hr lbs/hr	Max 1-hr lb/startup	Daily Total lbs	Max 1-hr ppm @ 15% O2	Max 1-hr lb/mmBtu	Max 1-hr lbs/hr	Max 1-hr lb/startup	Daily Total lbs	Max 3-hr ppm @ 15% O2
1-May-22	0.0	0.00000	0.00	0.0	0.0	0.0	0.00000	0.0	0.0	0.0	0.0
2-May-22	0.0	0.00000	0.00	0.0	0.0	0.0	0.00000	0.0	0.0	0.0	0.0
3-May-22	0.0	0.00000	0.00	0.0	0.0	0.0	0.00000	0.0	0.0	0.0	0.0
4-May-22	0.0	0.00000	0.00	0.0	0.0	0.0	0.00000	0.0	0.0	0.0	0.0
5-May-22	0.0	0.00000	0.00	0.0	0.0	0.0	0.00000	0.0	0.0	0.0	0.0
6-May-22	0.0	0.00000	0.00	0.0	0.0	0.0	0.00000	0.0	0.0	0.0	0.0
7-May-22	0.0	0.00000	0.00	0.0	0.0	0.0	0.00000	0.0	0.0	0.0	0.0
8-May-22	0.0	0.00000	0.00	0.0	0.0	0.0	0.00000	0.0	0.0	0.0	0.0
9-May-22	0.0	0.00000	0.00	0.0	0.0	0.0	0.00000	0.0	0.0	0.0	0.0
10-May-22	0.0	0.00000	0.00	0.0	0.0	0.0	0.00000	0.0	0.0	0.0	0.0
11-May-22	0.0	0.00000	0.00	0.0	0.0	0.0	0.00000	0.0	0.0	0.0	0.0
12-May-22	0.0	0.00000	0.00	0.0	0.0	0.0	0.00000	0.0	0.0	0.0	0.0
13-May-22	0.0	0.00000	0.00	0.0	0.0	0.0	0.00000	0.0	0.0	0.0	0.0
14-May-22	0.0	0.00000	0.00	0.0	0.0	0.0	0.00000	0.0	0.0	0.0	0.0
15-May-22	0.0	0.00000	0.00	0.0	0.0	0.0	0.00000	0.0	0.0	0.0	0.0
16-May-22	0.0	0.00000	0.00	0.0	0.0	0.0	0.00000	0.0	0.0	0.0	0.0
17-May-22	0.0	0.00000	0.00	0.0	0.0	0.0	0.00000	0.0	0.0	0.0	0.0
18-May-22	0.0	0.00000	0.00	0.0	0.0	0.0	0.00000	0.0	0.0	0.0	0.0
19-May-22	0.0	0.00000	0.00	0.0	0.0	0.0	0.00000	0.0	0.0	0.0	0.0
20-May-22	0.0	0.00000	0.00	0.0	0.0	0.0	0.00000	0.0	0.0	0.0	0.0
21-May-22	0.0	0.00000	0.00	0.0	0.0	0.0	0.00000	0.0	0.0	0.0	0.0
22-May-22	0.0	0.00000	0.00	0.0	0.0	0.0	0.00000	0.0	0.0	0.0	0.0
23-May-22	0.0	0.00000	0.00	0.0	0.0	0.0	0.00000	0.0	0.0	0.0	0.0
24-May-22	0.0	0.00000	0.00	0.0	0.0	0.0	0.00000	0.0	0.0	0.0	0.0
25-May-22	N/A	N/A	N/A	1.5	1.5	N/A	N/A	N/A	64.2	64.2	**
26-May-22	0.0	0.00000	0.00	0.0	0.0	0.0	0.00000	0.0	0.0	0.0	0.0
27-May-22	0.0	0.00000	0.00	0.0	0.0	0.0	0.00000	0.0	0.0	0.0	0.0
28-May-22	0.0	0.00000	0.00	0.0	0.0	0.0	0.00000	0.0	0.0	0.0	0.0
29-May-22	0.0	0.00000	0.00	0.0	0.0	0.0	0.00000	0.0	0.0	0.0	0.0
30-May-22	0.0	0.00000	0.00	0.0	0.0	0.0	0.00000	0.0	0.0	0.0	0.0
31-May-22	0.0	0.00000	0.00	0.0	0.0	0.0	0.00000	0.0	0.0	0.0	0.0
Mo. Total					1.5					64.2	
12-Mo. Total	]				2,849.9					4,705.7	

Notes:

<sup>\*</sup> Less than 60 minute rolling value

<sup>\*\*</sup> Invalid 3-hr rolling value

## NRG Marsh Landing Marsh Landing Generating Station, Unit 4 NOx, CO and NH3 Emissions

May 2022			NOx					со			NH3
Day	Max 1-hr ppm @ 15% O2	Max 1-hr lb/mmBtu	Max 1-hr lbs/hr	Max 1-hr lb/startup	Daily Total lbs	Max 1-hr ppm @ 15% O2	Max 1-hr lb/mmBtu	Max 1-hr lbs/hr	Max 1-hr lb/startup	Daily Total Ibs	Max 3-hr ppm @ 15% O2
1-May-21	0.0	0.00000	0.00	0.0	0.0	0.0	0.00000	0.0	0.0	0.0	0.0
2-May-21	0.0	0.00000	0.00	0.0	0.0	0.0	0.00000	0.0	0.0	0.0	0.0
3-May-21	0.0	0.00000	0.00	0.0	0.0	0.0	0.00000	0.0	0.0	0.0	0.0
4-May-21	0.0	0.00000	0.00	0.0	0.0	0.0	0.00000	0.0	0.0	0.0	0.0
5-May-21	0.0	0.00000	0.00	0.0	0.0	0.0	0.00000	0.0	0.0	0.0	0.0
6-May-21	0.0	0.00000	0.00	0.0	0.0	0.0	0.00000	0.0	0.0	0.0	0.0
7-May-21	0.0	0.00000	0.00	0.0	0.0	0.0	0.00000	0.0	0.0	0.0	0.0
8-May-21	0.0	0.00000	0.00	0.0	0.0	0.0	0.00000	0.0	0.0	0.0	0.0
9-May-21	0.0	0.00000	0.00	0.0	0.0	0.0	0.00000	0.0	0.0	0.0	0.0
10-May-21	0.0	0.00000	0.00	0.0	0.0	0.0	0.00000	0.0	0.0	0.0	0.0
11-May-22	1.7	0.00629	9.72	18.0	28.6	0.3	0.00067	1.0	125.6	171.7	2.0
12-May-21	0.0	0.00000	0.00	0.0	0.0	0.0	0.00000	0.0	0.0	0.0	0.0
13-May-21	0.0	0.00000	0.00	0.0	0.0	0.0	0.00000	0.0	0.0	0.0	0.0
14-May-21	0.0	0.00000	0.00	0.0	0.0	0.0	0.00000	0.0	0.0	0.0	0.0
15-May-21	0.0	0.00000	0.00	0.0	0.0	0.0	0.00000	0.0	0.0	0.0	0.0
16-May-22	1.7	0.00625	13.24	19.6	52.1	0.0	0.00005	0.1	143.6	244.6	1.1
17-May-21	0.0	0.00000	0.00	0.0	0.0	0.0	0.00000	0.0	0.0	0.0	0.0
18-May-21	0.0	0.00000	0.00	0.0	0.0	0.0	0.00000	0.0	0.0	0.0	0.0
19-May-21	0.0	0.00000	0.00	0.0	0.0	0.0	0.00000	0.0	0.0	0.0	0.0
20-May-21	0.0	0.00000	0.00	0.0	0.0	0.0	0.00000	0.0	0.0	0.0	0.0
21-May-21	0.0	0.00000	0.00	0.0	0.0	0.0	0.00000	0.0	0.0	0.0	0.0
22-May-21	0.0	0.00000	0.00	0.0	0.0	0.0	0.00000	0.0	0.0	0.0	0.0
23-May-21	0.0	0.00000	0.00	0.0	0.0	0.0	0.00000	0.0	0.0	0.0	0.0
24-May-21	0.0	0.00000	0.00	0.0	0.0	0.0	0.00000	0.0	0.0	0.0	0.0
25-May-21	0.0	0.00000	0.00	0.0	0.0	0.0	0.00000	0.0	0.0	0.0	0.0
26-May-21	0.0	0.00000	0.00	0.0	0.0	0.0	0.00000	0.0	0.0	0.0	0.0
27-May-22	N/A	N/A	N/A	1.6	2.0	N/A	N/A	N/A	101.7	101.7	**
28-May-21	0.0	0.00000	0.00	0.0	0.0	0.0	0.00000	0.0	0.0	0.0	0.0
29-May-21	0.0	0.00000	0.00	0.0	0.0	0.0	0.00000	0.0	0.0	0.0	0.0
30-May-21	0.0	0.00000	0.00	0.0	0.0	0.0	0.00000	0.0	0.0	0.0	0.0
31-May-21	0.0	0.00000	0.00	0.0	0.0	0.0	0.00000	0.0	0.0	0.0	0.0
Mo. Total					82.7					518.0	
12-Mo. Total					5,715.5					5,557.2	

Notes:

<sup>\*</sup> Less than 60 minute rolling value

<sup>\*\*</sup> Invalid 3-hr rolling value

### NRG Marsh Landing Marsh Landing Generating Station, Unit 1 NOx, CO and NH3 Emissions

June 2022			NOx					СО			NH3
Day	Max 1-hr ppm @ 15% O2	Max 1-hr lb/mmBtu	Max 1-hr lbs/hr	Max 1-hr lb/startup	Daily Total lbs	Max 1-hr ppm @ 15% O2	Max 1-hr lb/mmBtu	Max 1-hr lbs/hr	Max 1-hr lb/startup	Daily Total Ibs	Max 3-hr ppm @ 15% O2
1-Jun-22	0.0	0.00000	0.00	0.0	0.0	0.0	0.00000	0.0	0.0	0.0	0.0
2-Jun-22	0.0	0.00000	0.00	0.0	0.0	0.0	0.00000	0.0	0.0	0.0	0.0
3-Jun-22	0.0	0.00000	0.00	0.0	0.0	0.0	0.00000	0.0	0.0	0.0	0.0
4-Jun-22	0.0	0.00000	0.00	0.0	0.0	0.0	0.00000	0.0	0.0	0.0	0.0
5-Jun-22	0.0	0.00000	0.00	0.0	0.0	0.0	0.00000	0.0	0.0	0.0	0.0
6-Jun-22	0.0	0.00000	0.00	0.0	0.0	0.0	0.00000	0.0	0.0	0.0	0.0
7-Jun-22	0.0	0.00000	0.00	0.0	0.0	0.0	0.00000	0.0	0.0	0.0	0.0
8-Jun-22	0.0	0.00000	0.00	0.0	0.0	0.0	0.00000	0.0	0.0	0.0	0.0
9-Jun-22	0.0	0.00000	0.00	0.0	0.0	0.0	0.00000	0.0	0.0	0.0	0.0
10-Jun-22	0.0	0.00000	0.00	0.0	0.0	0.0	0.00000	0.0	0.0	0.0	0.0
11-Jun-22	0.0	0.00000	0.00	0.0	0.0	0.0	0.00000	0.0	0.0	0.0	0.0
12-Jun-22	0.0	0.00000	0.00	0.0	0.0	0.0	0.00000	0.0	0.0	0.0	0.0
13-Jun-22	1.9	0.00688	13.52	22.7	67.3	0.5	0.00113	1.7	128.6	187.6	4.6
14-Jun-22	0.0	0.00000	0.00	0.0	0.0	0.0	0.00000	0.0	0.0	0.0	0.0
15-Jun-22	0.0	0.00000	0.00	0.0	0.0	0.0	0.00000	0.0	0.0	0.0	0.0
16-Jun-22	0.0	0.00000	0.00	0.0	0.0	0.0	0.00000	0.0	0.0	0.0	0.0
17-Jun-22	0.0	0.00000	0.00	0.0	0.0	0.0	0.00000	0.0	0.0	0.0	0.0
18-Jun-22	0.0	0.00000	0.00	0.0	0.0	0.0	0.00000	0.0	0.0	0.0	0.0
19-Jun-22	0.0	0.00000	0.00	0.0	0.0	0.0	0.00000	0.0	0.0	0.0	0.0
20-Jun-22	0.0	0.00000	0.00	0.0	0.0	0.0	0.00000	0.0	0.0	0.0	0.0
21-Jun-22	1.7	0.00645	13.27	15.2	72.7	0.1	0.00010	0.2	99.9	107.1	2.8
22-Jun-22	1.7	0.00633	12.56	N/A	41.2	0.1	0.00033	0.5	N/A	23.3	2.1
23-Jun-22	0.0	0.00000	0.00	0.0	0.0	0.0	0.00000	0.0	0.0	0.0	0.0
24-Jun-22	0.0	0.00000	0.00	0.0	0.0	0.0	0.00000	0.0	0.0	0.0	0.0
25-Jun-22	0.0	0.00000	0.00	0.0	0.0	0.0	0.00000	0.0	0.0	0.0	0.0
26-Jun-22	0.0	0.00000	0.00	0.0	0.0	0.0	0.00000	0.0	0.0	0.0	0.0
27-Jun-22	0.0	0.00000	0.00	0.0	0.0	0.0	0.00000	0.0	0.0	0.0	0.0
28-Jun-22	0.0	0.00000	0.00	0.0	0.0	0.0	0.00000	0.0	0.0	0.0	0.0
29-Jun-22	0.0	0.00000	0.00	0.0	0.0	0.0	0.00000	0.0	0.0	0.0	0.0
30-Jun-22	0.0	0.00000	0.00	0.0	0.0	0.0	0.00000	0.0	0.0	0.0	0.0
Mo. Total					181.2					318.0	
12-Mo. Total					2,148.2					4,007.1	

Notes

<sup>\*</sup> Less than 60 minute rolling value

<sup>\*\*</sup> Invalid 3-hr rolling value

### NRG Marsh Landing Marsh Landing Generating Station, Unit 2 NOx, CO and NH3 Emissions

June 2022			NOx					СО			NH3
Day	Max 1-hr ppm @ 15% O2	Max 1-hr lb/mmBtu	Max 1-hr lbs/hr	Max 1-hr lb/startup	Daily Total lbs	Max 1-hr ppm @ 15% O2	Max 1-hr lb/mmBtu	Max 1-hr lbs/hr	Max 1-hr lb/startup	Daily Total Ibs	Max 3-hr ppm @ 15% O2
1-Jun-22	0.0	0.00000	0.00	0.0	0.0	0.0	0.00000	0.0	0.0	0.0	0.0
2-Jun-22	0.0	0.00000	0.00	0.0	0.0	0.0	0.00000	0.0	0.0	0.0	0.0
3-Jun-22	0.0	0.00000	0.00	0.0	0.0	0.0	0.00000	0.0	0.0	0.0	0.0
4-Jun-22	0.0	0.00000	0.00	0.0	0.0	0.0	0.00000	0.0	0.0	0.0	0.0
5-Jun-22	0.0	0.00000	0.00	0.0	0.0	0.0	0.00000	0.0	0.0	0.0	0.0
6-Jun-22	0.0	0.00000	0.00	0.0	0.0	0.0	0.00000	0.0	0.0	0.0	0.0
7-Jun-22	1.6	0.00585	11.35	17.8	31.3	0.1	0.00014	0.2	92.0	167.6	0.6
8-Jun-22	1.7	0.00636	13.07	19.4	68.5	0.3	0.00067	1.0	129.4	312.4	1.1
9-Jun-22	1.6	0.00573	10.72	18.7	27.0	0.0	0.00009	0.1	106.9	197.6	**
10-Jun-22	1.7	0.00634	12.94	18.6	125.4	0.1	0.00031	0.5	103.7	169.1	1.4
11-Jun-22	0.0	0.00000	0.00	0.0	0.0	0.0	0.00000	0.0	0.0	0.0	0.0
12-Jun-22	0.0	0.00000	0.00	0.0	0.0	0.0	0.00000	0.0	0.0	0.0	0.0
13-Jun-22	1.7	0.00638	13.05	21.1	126.3	0.0	0.00001	0.0	134.7	384.9	1.2
14-Jun-22	1.8	0.00664	12.83	17.3	151.2	0.8	0.00188	2.8	132.8	256.0	1.8
15-Jun-22	1.8	0.00665	10.47	N/A	147.3	0.8	0.00180	2.7	N/A	56.6	1.7
16-Jun-22	0.0	0.00000	0.00	0.0	0.0	0.0	0.00000	0.0	0.0	0.0	0.0
17-Jun-22	0.0	0.00000	0.00	0.0	0.0	0.0	0.00000	0.0	0.0	0.0	0.0
18-Jun-22	0.0	0.00000	0.00	0.0	0.0	0.0	0.00000	0.0	0.0	0.0	0.0
19-Jun-22	0.0	0.00000	0.00	0.0	0.0	0.0	0.00000	0.0	0.0	0.0	0.0
20-Jun-22	0.0	0.00000	0.00	0.0	0.0	0.0	0.00000	0.0	0.0	0.0	0.0
21-Jun-22	1.7	0.00642	12.83	19.5	147.8	0.8	0.00178	2.6	86.2	169.4	1.5
22-Jun-22	1.8	0.00662	12.84	15.5	168.9	1.0	0.00223	3.3	124.8	216.8	2.2
23-Jun-22	1.8	0.00655	12.63	15.8	114.4	0.8	0.00188	2.8	102.6	193.0	1.2
24-Jun-22	0.0	0.00000	0.00	0.0	0.0	0.0	0.00000	0.0	0.0	0.0	0.0
25-Jun-22	0.0	0.00000	0.00	0.0	0.0	0.0	0.00000	0.0	0.0	0.0	0.0
26-Jun-22	0.0	0.00000	0.00	0.0	0.0	0.0	0.00000	0.0	0.0	0.0	0.0
27-Jun-22	0.0	0.00000	0.00	0.0	0.0	0.0	0.00000	0.0	0.0	0.0	0.0
28-Jun-22	0.0	0.00000	0.00	0.0	0.0	0.0	0.00000	0.0	0.0	0.0	0.0
29-Jun-22	0.0	0.00000	0.00	0.0	0.0	0.0	0.00000	0.0	0.0	0.0	0.0
30-Jun-22	0.0	0.00000	0.00	0.0	0.0	0.0	0.00000	0.0	0.0	0.0	0.0
Mo. Total					1108.1					2,123.4	
12-Mo. Total Notes:					5,086.5					8,122.8	

Notes

<sup>\*</sup> Less than 60 minute rolling value

<sup>\*\*</sup> Invalid 3-hr rolling value

### NRG Marsh Landing Marsh Landing Generating Station, Unit 3 NOx, CO and NH3 Emissions

1											
June 2022			NOx					СО			NH3
Day	Max 1-hr ppm @ 15% O2	Max 1-hr lb/mmBtu	Max 1-hr lbs/hr	Max 1-hr lb/startup	Daily Total lbs	Max 1-hr ppm @ 15% O2	Max 1-hr lb/mmBtu	Max 1-hr lbs/hr	Max 1-hr lb/startup	Daily Total lbs	Max 3-hr ppm @ 15% O2
1-Jun-22	0.0	0.00000	0.00	0.0	0.0	0.0	0.00000	0.0	0.0	0.0	0.0
2-Jun-22	0.0	0.00000	0.00	0.0	0.0	0.0	0.00000	0.0	0.0	0.0	0.0
3-Jun-22	0.0	0.00000	0.00	0.0	0.0	0.0	0.00000	0.0	0.0	0.0	0.0
4-Jun-22	0.0	0.00000	0.00	0.0	0.0	0.0	0.00000	0.0	0.0	0.0	0.0
5-Jun-22	0.0	0.00000	0.00	0.0	0.0	0.0	0.00000	0.0	0.0	0.0	0.0
6-Jun-22	0.0	0.00000	0.00	0.0	0.0	0.0	0.00000	0.0	0.0	0.0	0.0
7-Jun-22	0.0	0.00000	0.00	0.0	0.0	0.0	0.00000	0.0	0.0	0.0	0.0
8-Jun-22	0.0	0.00000	0.00	0.0	0.0	0.0	0.00000	0.0	0.0	0.0	0.0
9-Jun-22	0.0	0.00000	0.00	0.0	0.0	0.0	0.00000	0.0	0.0	0.0	0.0
10-Jun-22	0.0	0.00000	0.00	0.0	0.0	0.0	0.00000	0.0	0.0	0.0	0.0
11-Jun-22	0.0	0.00000	0.00	0.0	0.0	0.0	0.00000	0.0	0.0	0.0	0.0
12-Jun-22	0.0	0.00000	0.00	0.0	0.0	0.0	0.00000	0.0	0.0	0.0	0.0
13-Jun-22	1.7	0.00631	13.03	23.3	66.7	0.6	0.00135	2.0	113.4	141.9	0.4
14-Jun-22	N/A	N/A	N/A	1.6	1.6	N/A	N/A	N/A	99.8	99.8	**
15-Jun-22	0.0	0.00000	0.00	0.0	0.0	0.0	0.00000	0.0	0.0	0.0	0.0
16-Jun-22	0.0	0.00000	0.00	0.0	0.0	0.0	0.00000	0.0	0.0	0.0	0.0
17-Jun-22	0.0	0.00000	0.00	0.0	0.0	0.0	0.00000	0.0	0.0	0.0	0.0
18-Jun-22	0.0	0.00000	0.00	0.0	0.0	0.0	0.00000	0.0	0.0	0.0	0.0
19-Jun-22	0.0	0.00000	0.00	0.0	0.0	0.0	0.00000	0.0	0.0	0.0	0.0
20-Jun-22	0.0	0.00000	0.00	0.0	0.0	0.0	0.00000	0.0	0.0	0.0	0.0
21-Jun-22	1.7	0.00634	13.04	19.0	75.1	0.0	0.00001	0.0	99.5	105.4	0.3
22-Jun-22	1.8	0.00665	12.58	N/A	18.2	0.1	0.00012	0.2	N/A	19.2	0.3
23-Jun-22	1.8	0.00648	12.73	22.8	89.5	0.4	0.00081	1.2	110.5	163.2	0.4
24-Jun-22	1.5	0.00570	8.79	N/A	4.7	0.0	0.00007	0.1	N/A	27.6	0.4
25-Jun-22	0.0	0.00000	0.00	0.0	0.0	0.0	0.00000	0.0	0.0	0.0	0.0
26-Jun-22	0.0	0.00000	0.00	0.0	0.0	0.0	0.00000	0.0	0.0	0.0	0.0
27-Jun-22	0.0	0.00000	0.00	0.0	0.0	0.0	0.00000	0.0	0.0	0.0	0.0
28-Jun-22	0.0	0.00000	0.00	0.0	0.0	0.0	0.00000	0.0	0.0	0.0	0.0
29-Jun-22	0.0	0.00000	0.00	0.0	0.0	0.0	0.00000	0.0	0.0	0.0	0.0
30-Jun-22	0.0	0.00000	0.00	0.0	0.0	0.0	0.00000	0.0	0.0	0.0	0.0
Mo. Total					255.8					557.1	
12-Mo. Total					2,586.0					4,173.4	

Notes

<sup>\*</sup> Less than 60 minute rolling value

<sup>\*\*</sup> Invalid 3-hr rolling value

### NRG Marsh Landing Marsh Landing Generating Station, Unit 4 NOx, CO and NH3 Emissions

1											
June 2022			NOx					СО			NH3
Day	Max 1-hr ppm @ 15% O2	Max 1-hr lb/mmBtu	Max 1-hr lbs/hr	Max 1-hr lb/startup	Daily Total lbs	Max 1-hr ppm @ 15% O2	Max 1-hr lb/mmBtu	Max 1-hr lbs/hr	Max 1-hr lb/startup	Daily Total Ibs	Max 3-hr ppm @ 15% O2
1-Jun-21	0.0	0.00000	0.00	0.0	0.0	0.0	0.00000	0.0	0.0	0.0	0.0
2-Jun-21	0.0	0.00000	0.00	0.0	0.0	0.0	0.00000	0.0	0.0	0.0	0.0
3-Jun-21	0.0	0.00000	0.00	0.0	0.0	0.0	0.00000	0.0	0.0	0.0	0.0
4-Jun-21	0.0	0.00000	0.00	0.0	0.0	0.0	0.00000	0.0	0.0	0.0	0.0
5-Jun-21	0.0	0.00000	0.00	0.0	0.0	0.0	0.00000	0.0	0.0	0.0	0.0
6-Jun-21	0.0	0.00000	0.00	0.0	0.0	0.0	0.00000	0.0	0.0	0.0	0.0
7-Jun-21	0.0	0.00000	0.00	0.0	0.0	0.0	0.00000	0.0	0.0	0.0	0.0
8-Jun-21	0.0	0.00000	0.00	0.0	0.0	0.0	0.00000	0.0	0.0	0.0	0.0
9-Jun-21	0.0	0.00000	0.00	0.0	0.0	0.0	0.00000	0.0	0.0	0.0	0.0
10-Jun-22	1.8	0.00656	13.33	18.8	124.0	0.4	0.00084	1.3	96.3	145.1	1.4
11-Jun-22	0.0	0.00000	0.00	0.0	0.0	0.0	0.00000	0.0	0.0	0.0	0.0
12-Jun-22	0.0	0.00000	0.00	0.0	0.0	0.0	0.00000	0.0	0.0	0.0	0.0
13-Jun-22	1.8	0.00673	13.12	18.9	64.4	1.0	0.00234	3.4	124.5	169.3	1.7
14-Jun-21	0.0	0.00000	0.00	0.0	0.0	0.0	0.00000	0.0	0.0	0.0	0.0
15-Jun-21	0.0	0.00000	0.00	0.0	0.0	0.0	0.00000	0.0	0.0	0.0	0.0
16-Jun-21	0.0	0.00000	0.00	0.0	0.0	0.0	0.00000	0.0	0.0	0.0	0.0
17-Jun-21	0.0	0.00000	0.00	0.0	0.0	0.0	0.00000	0.0	0.0	0.0	0.0
18-Jun-21	0.0	0.00000	0.00	0.0	0.0	0.0	0.00000	0.0	0.0	0.0	0.0
19-Jun-21	0.0	0.00000	0.00	0.0	0.0	0.0	0.00000	0.0	0.0	0.0	0.0
20-Jun-21	0.0	0.00000	0.00	0.0	0.0	0.0	0.00000	0.0	0.0	0.0	0.0
21-Jun-22	1.8	0.00653	14.00	19.5	161.3	0.1	0.00021	0.3	118.5	141.3	1.5
22-Jun-22	1.7	0.00630	12.54	N/A	12.7	0.0	0.00001	0.0	N/A	33.5	1.2
23-Jun-22	1.8	0.00647	13.17	19.4	112.7	0.0	0.00001	0.0	109.2	170.3	1.3
24-Jun-21	0.0	0.00000	0.00	0.0	0.0	0.0	0.00000	0.0	0.0	0.0	0.0
25-Jun-21	0.0	0.00000	0.00	0.0	0.0	0.0	0.00000	0.0	0.0	0.0	0.0
26-Jun-21	0.0	0.00000	0.00	0.0	0.0	0.0	0.00000	0.0	0.0	0.0	0.0
27-Jun-21	0.0	0.00000	0.00	0.0	0.0	0.0	0.00000	0.0	0.0	0.0	0.0
28-Jun-21	0.0	0.00000	0.00	0.0	0.0	0.0	0.00000	0.0	0.0	0.0	0.0
29-Jun-21	0.0	0.00000	0.00	0.0	0.0	0.0	0.00000	0.0	0.0	0.0	0.0
30-Jun-21	0.0	0.00000	0.00	0.0	0.0	0.0	0.00000	0.0	0.0	0.0	0.0
Mo. Total					475.1					659.5	
12-Mo. Total Notes:					4,658.6					4,957.4	

Notes

<sup>\*</sup> Less than 60 minute rolling value

<sup>\*\*</sup> Invalid 3-hr rolling value

Section 4.8 SU/SD Emission Limits



#### AQ-18 – Startup and Shutdown Emissions

The mass emission rates for each of the Gas Turbines did not exceed the limits established for startups and shutdowns during the report period of April 1 – June 30, 2022.

The limits contained in AQ-18 for mass emissions of NOx (as NO2), CO and POC (as CH4) for each startup, during each hour containing a startup, and for each shutdown are listed in the following table for reference. These requirements do not apply during black start readiness testing, commissioning, and/or emergency operations. Additionally, the startup of each Gas Turbine did not exceed 30 minutes in duration and the shutdown of each Gas Turbine did not exceed 15 minutes in duration during the report period of April 1 – June 30, 2022.

	Maximum Emissions Per Startup	Maximum Emissions During Hour Containing a Startup	Maximum Emissions Per Shutdown
Pollutant	(lb/startup)	(lb/hour)	(lb/shutdown)
NOx (as NO2)	36.4	45.1	15.1
СО	216.2	541.3	111.5
POC (as CH4)	11.9	28.5	5.4

The following tables provide a listing of the Startup and Shutdown mass emission rates of NOx, CO and POC for each Gas Turbine at Marsh Landing Generating Station during the report period of April 1 – June 30, 2022. Separate tables are provided for each Gas Turbine for all startups, for all hours containing a startup and for all shutdowns.

No black start commissioning, readiness testing or emergency operation activities occurred during the reporting period.

	Unit 1											
	Startup Emissions											
		4/1/2022 -	6/30/2022									
Date	Date Time Period Minutes NOx Lbs CO Lbs POC Lbs											
5/14/2022	1732-1741	10	8.4	109.0	10.6							
6/13/2022	6/13/2022 0141-0152 12 11.7 128.5 10.6											
6/21/2022	1834-1844	11	7.8	99.8	10.6							

Unit 2 Startup Emissions 4/1/2022 – 6/30/2022											
Date	Time Period	Minutes	NOx Lbs	CO Lbs	POC Lbs						
4/14/2022	0752-0801	10	11.5	121.7	8.4						
4/15/2022	1333-1343	11	10.9	106.0	8.4						
4/25/2022	1549-1558	10	8.9	106.0	8.4						
4/26/2022	0617-0626	10	7.2	124.4	8.4						
5/11/2022	0832-0841	10	13.0	120.7	8.4						
5/14/2022	1747-1756	10	9.6	103.6	8.4						
6/7/2022	1320-1329	10	8.5	91.9	8.4						
6/8/2022	0522-0531	10	9.7	129.3	8.4						
6/8/2022	1022-1031	10	3.1	75.7	8.4						
6/9/2022	1606-1615	10	9.6	106.9	8.4						
6/10/2022	1147-1156	10	8.8	103.7	8.4						
6/13/2022	0141-0151	11	11.3	134.7	8.4						
6/13/2022	1822-1831	10	8.0	124.9	8.4						
6/14/2022	1619-1629	11	7.3	132.8	8.4						
6/21/2022	1204-1213	10	10.3	86.2	8.4						
6/22/2022	0733-0743	11	5.3	124.8	8.4						
6/23/2022	1317-1326	10	5.9	102.6	8.4						

Unit 3 Startup Emissions 4/1/2022 – 6/30/2022											
Date	Time Period	Minutes	NOx Lbs	CO Lbs	POC Lbs						
5/25/2022	1455-1459	5	1.5	64.2	6.6						
6/13/2022	0151-0208	18	16.2	113.0	6.8						
6/14/2022	0146-0150	5	1.6	99.8	6.6						
6/21/2022	6/21/2022 1834-1850 17 11.5 99.5 6.7										
6/23/2022	1702-1718	17	13.7	110.5	6.8						

Unit 4 Startup Emissions 4/1/2022 – 6/30/2022							
Date	Time Period	Minutes	NOx Lbs	CO Lbs	POC Lbs		
5/11/2022	0933-0942	10	10.0	124.9	6.9		
5/16/2022	1717-1727	11	9.1	143.5	6.9		
5/27/2022	1541-1545	5	1.6	101.7	6.9		
6/10/2022	1147-1202	16	10.1	96.2	6.9		
6/13/2022	0151-0202	12	10.2	124.4	6.9		
6/21/2022 1147-1157 11 9.7 118.4 6.9							
6/23/2022	1247-1256	10	8.4	109.2	6.9		

Unit 1 Emissions During Hour Containing a Startup 4/1/2022 – 6/30/2022							
Date	Date Time Period Minutes NOx Lbs CO Lbs POC Lbs						
5/14/2022 1732-1831 60 18.7 109.8 10.9							
6/13/2022 0141-0240 60 22.7 128.6 10.9							
6/21/2022	1834-1933	60	15.2	99.9	10.8		

Unit 2 Emissions During Hour Containing a Startup  4/1/2022 – 6/30/2022								
Date	Date Time Period Minutes NOx Lbs CO Lbs POC Lb							
4/14/2022	0752-0851	60	21.6	121.8	8.7			
4/15/2022	1333-1432	60	19.9	106.0	8.6			
4/25/2022	1549-1648	60	18.5	106.0	8.7			
4/26/2022	0617-0716	60	16.6	124.5	8.6			
5/11/2022	0832-0931	60	20.8	121.1	8.6			
5/14/2022	1747-1846	60	20.0	103.6	8.7			
6/7/2022	1320-1419	60	17.8	92.0	8.7			
6/8/2022	0522-0621	60	19.4	129.4	8.7			
6/8/2022	1022-1121	60	10.6	76.4	8.6			
6/9/2022	1606-1705	60	18.7	106.9	8.6			
6/10/2022	1147-1246	60	18.6	103.7	8.7			
6/13/2022	0141-0240	60	21.1	134.7	8.7			
6/13/2022	1822-1921	60	17.8	124.9	8.7			
6/14/2022	1619-1718	60	17.3	132.8	8.7			
6/21/2022	1204-1303	60	19.5	86.2	8.6			
6/22/2022	0733-0832	60	15.5	124.8	8.7			
6/23/2022	1317-1416	60	15.8	102.6	8.7			

Unit 3 Emissions During Hour Containing a Startup 4/1/2022 – 6/30/2022							
Date	Date Time Period Minutes NOx Lbs CO Lbs POC Lbs						
5/25/2022	5/25/2022 1455-1459 5 1.5 64.2 6.6						
6/13/2022	6/13/2022 0151-0250 60 23.3 113.4 7.4						
6/14/2022	6/14/2022 0146-0150 5 1.6 99.8 6.6						
6/21/2022 1834-1933 60 19.0 99.5 7.3							
6/23/2022	1702-1801	60	22.8	110.5	7.4		

Unit 4 Emissions During Hour Containing a Startup 4/1/2022 – 6/30/2022							
Date	Time Period	Minutes	NOx Lbs	CO Lbs	POC Lbs		
5/11/2022	0933-1032	60	18.0	125.6	7.0		
5/16/2022	1717-1816	60	19.6	143.6	7.1		
5/27/2022 1541-1545 5 1.6 101.7 6.9							
6/10/2022	1147-1246	60	18.8	96.3	7.1		
6/13/2022	0151-0250	60	18.9	124.5	7.1		
6/21/2022 1147-1246 60 19.5 118.5 7.1							
6/23/2022	1247-1346	60	19.4	109.2	7.1		

Unit 1 Shutdown Emissions 4/1/2022 – 6/30/2022							
Date	Date Time Period Minutes NOx Lbs CO Lbs POC Lbs						
5/14/2022 2000-2003 4 2.2 38.5 2.8							
6/13/2022 0616-0619 4 1.7 42.1 2.8							
6/22/2022	0303-0306	4	2.4	29.2	2.8		

Unit 2 Shutdown Emissions 4/1/2022 – 6/30/2022							
Date	Time Period	Minutes	NOx Lbs	CO Lbs	POC Lbs		
4/14/2022	1019-1022	4	2.1	40.3	4.4		
4/15/2022	1601-1604	4	2.0	40.6	4.4		
4/25/2022	2216-2219	4	1.9	33.1	4.4		
4/26/2022	2157-2201	5	2.3	43.8	4.4		
5/11/2022	0958-1001	4	2.3	40.3	4.4		
5/14/2022	2014-2017	4	2.0	40.3	4.4		
6/7/2022	1501-1504	4	1.7	27.2	4.4		
6/8/2022	0846-0849	4	2.1	31.5	4.4		
6/8/2022	1131-1134	4	2.3	31.4	4.4		
6/9/2022	1714-1717	4	2.0	35.6	4.4		
6/10/2022	2133-2136	4	1.8	38.4	4.4		
6/13/2022	0403-0406	4	2.1	32.0	4.4		
6/14/2022	0601-0605	5	2.0	44.2	4.4		
6/15/2022	1523-1526	4	2.1	32.5	4.4		
6/21/2022	2318-2321	4	1.9	31.0	4.4		
6/22/2022	2303-2306	4	1.9	37.8	4.4		
6/23/2022	2202-2205	4	2.0	36.1	4.4		

Unit 3 Shutdown Emissions 4/1/2022 – 6/30/2022							
Date							
6/13/2022	6/13/2022 0631-0634 4 1.7 22.8 2.7						
6/22/2022 0201-0204 4 1.0 23.0 2.7							
6/24/2022	0015-0018	4	1.9	29.6	2.7		

Unit 4 Shutdown Emissions 4/1/2022 – 6/30/2022						
Date	Time Period	Minutes	NOx Lbs	CO Lbs	POC Lbs	
5/11/2022	1116-1119	4	2.0	41.7	4.5	
5/16/2022	2015-2018	4	2.1	36.1	4.5	
6/10/2022 2118-2121 4 1.7 29.1 4.5						
6/13/2022	0646-0649	4	1.8	35.6	4.5	
6/22/2022 0048-0051 4 1.9 34.6 4.5						
6/23/2022	2048-2051	4	1.9	33.9	4.5	

Detailed Records of all Startup and Shutdown emissions for each of the Gas Turbines are available upon request.

Section 4.9 Combustor Tuning Limits



### AQ-19 – Combustor Tuning Limits

No online combustor tuning occurred during the April 1 – June 30, 2022 reporting period.

The hourly emission limits during a tuning event, in pounds per hour for each pollutant, are provided in the table for reference.

Pollutant	Hourly Emission Limit During Combustor Tuning Event	Maximum Hourly Emission During Combustor Tuning	Date/Hour
	(Pounds/Hour)	Event (Pounds/Hour)	
NOx	80	N/A	N/A
СО	450	N/A	N/A
POC	30	N/A	N/A

Section 4.10
Daily Combined Emission Limits including SU/SD



### AQ-20 – Daily Combined Emissions Limits including SU/SD

The daily combined emissions of NOx, CO, POC's, PM-10 and SO2 from all four Gas Turbines at Marsh Landing Generating Station was less than the corresponding daily emission limit for each pollutant, in pounds per day, as recorded by the Continuous Emissions Monitoring Systems (CEMS) during the report period of April 1 – June 30, 2022. The daily combined emissions include emissions generated during gas turbine start-ups and shutdowns, <u>but exclude</u> <u>emissions generated during readiness testing for black start, commissioning and/or emergency operations</u>. The following table provides the maximum daily combined emission, in pounds per day for each pollutant during the report period, and the date that the maximum daily emission occurred. The corresponding daily combined emission limit, in pounds per day for each pollutant, is also provided in the table for reference.

Pollutant	Combined Daily Emission Limit (Pounds/Day)	Maximum Combined Daily Emission (Pounds/Day)	Date
NOx	2,468	456.98	6/21/2022
СО	4,858	883.59	6/13/2022
POC	476	11.08	6/21/2022
PM-10	864	166.48	6/21/2022
SO2	596	38.59	6/21/2022

### No black start commissioning, readiness testing, or emergency operation activities occurred during the reporting period.

Detailed records of daily combined emissions from all four gas turbines are available upon request.

Section 4.11
Daily Combined Emission Limits including SU/SD/Tuning



### AQ-21 – Daily Combined Emissions Limits including SU/SD/Tuning

No combustor tuning occurred which required operation outside of normal operating emission limits during the reporting period of April 1 – June 30, 2022.

The following table provides the daily combined emissions, in pounds per day for each pollutant, for any calendar day on which a tuning event occurred during the report period, and the date that the daily emission and tuning event occurred. These limits exclude emissions generated during black start readiness testing, commissioning, and emergency operations. The corresponding daily combined emission limit, in pounds per day for each pollutant, for any calendar day on which a tuning event occurs, is also provided in the table for reference.

Pollutant	Combined Daily Emission Limit on Days With Tuning Event (Pounds/Day)	Maximum Combined Daily Emission on Days With Tuning Event (Pounds/Day)	Date
NOx	2,941	N/A	N/A
СО	8,378	N/A	N/A
POC	693	N/A	N/A
PM-10	864	N/A	N/A
SO2	596	N/A	N/A

No black start commissioning, readiness testing, or emergency operation activities occurred during the reporting period.

Section 4.12 Yearly Combined Emission Limits including SU/SD/Tuning/Malfunctions



### AQ-22 – Yearly Cumulative Combined Emission Limits

The yearly cumulative combined emissions of NOx, CO, POC, PM-10 and SO2 from all four Gas Turbines at Marsh Landing Generating Station was less than the corresponding yearly cumulative combined emission limit for each pollutant, in tons per year, as recorded by the Continuous Emissions Monitoring Systems (CEMS) during the report period of April 1 – June 30, 2022. The following table provides the yearly combined cumulative emissions, in tons per year for each pollutant, for each month during the report period. The corresponding yearly cumulative combined emission limit, in tons per year for each pollutant, is also provided in the table for reference. These limits exclude emissions generated during black start readiness testing, commissioning, and/or black start emergency operations.

Month/Year	Cumulative Combined Emissions During Consecutive Twelve-Month Period (Tons/Year)					
	NOx	NOx CO POC PM-10 SO2				
<b>Emission Limit</b>	78.57	138.57	14.21	31.54	4.94	
April/2022	7.98	11.12	0.74	2.81	0.66	
May/2022	7.74	10.81	0.71	2.72	0.65	
June/2022	7.24	10.63	0.58	2.49	0.60	

### No black start commissioning, readiness testing, or emergency operation activities occurred during the reporting period.

Detailed records of yearly cumulative combined emissions from all four gas turbines during any consecutive twelve-month period are available upon request.

Section 4.13 Yearly Max Projected Toxic Emission Rates




### AQ-23 – Yearly Maximum Projected Toxic Emission Rates

The maximum projected annual toxic air contaminant emissions from Marsh Landing Generating Station were calculated using the emission rates determined by the most recent (November 2021) source testing and the maximum permitted combined heat input for the facility of 13,994,976 MMBtu/year. The following table provides the calculated projected values of the annual toxic air contaminant combined emissions, in pounds per year along with the corresponding limits.

Toxic Air Contaminant	Projected Annual Emissions	Limit
	(Pounds/Year)	(Pounds/Year)*
Formaldehyde	1817	<u>8,459</u>
Benzene	54	<u>205</u>
PAH's	0.30	<u>2.00</u>

Detailed records of the source test data are available upon request.

Section 4.14 Calculated Sulfuric Acid Mist Emission Rate



### AQ-31 – Calculated Sulfuric Acid Mist Emission Rate

The Sulfuric Acid Mist (SAM) emission rate was calculated using the cumulative 12-month total heat input for all four Gas Turbines and the highest emission factor determined from any Sulfuric Acid Mist source testing (0.0013 lb/MMBtu from April, 2014 source testing). The calculated cumulative 12-month SAM mass emission rate is listed in the table below for each month during the report period of April 1 – June 30, 2022.

Month/Year	Combined Cumulative 12- month Heat Input Rate (MMBtu/Year)	Combined Cumulative 12- month SAM Emission Rate (Tons/Year)
April/2022	2,218,763.7	1.4
May/2022	2,155,037.7	1.4
June/2022	2,011,940.8	1.3

The maximum calculated cumulative 12-month SAM mass emission rate during the report period of April 1 – June 30, 2022, was **1.4 tons**. Since the maximum calculated cumulative 12-month SAM mass emission rate was less than the limit of 7.0 tons in a consecutive 12-month period, the requirement to utilize air dispersion modeling to determine the impact of the sulfuric acid mist emissions was not triggered.

Detailed records of the calculated sulfuric acid mist emissions are available upon request.

Section 4.15 Yearly Combined Sulfuric Acid Mist Emissions



### AQ-33 – Yearly Combined Sulfuric Acid Mist Emissions

The calculated cumulative Sulfuric Acid Mist emissions from all four Gas Turbines at Marsh Landing Generating Station was less than 7 tons in any consecutive 12-month period during the report period of April 1 – June 30, 2022. The Sulfuric Acid Mist (SAM) emission rate was calculated using the cumulative 12-month heat input for all four Gas Turbines and the highest emission factor determined from any Sulfuric Acid Mist source testing (0.0013 lb/MMBtu, from April, 2014 source testing). The calculated cumulative 12-month SAM mass emission rate is listed in the table below for each month during the report period April 1 – June 30, 2022.

Month/Year	Combined Cumulative Yearly Heat Input Rate (MMBtu/Year)	Combined Cumulative Yearly Sulfuric Acid Mist Emissions (tons/Year)
Emission Limit	N/A	7.0
April/2022	2,218,763.7	1.4
May/2022	2,155,037.7	1.4
June/2022	2,011,940.8	1.3

Detailed records of the calculated sulfuric acid mist emissions are available upon request.

Section 4.16 Air District Reports and Notifications



### AQ-35 – Air District Reports and Notifications

All reports and notifications for Marsh Landing Generating Station that are required by District Rules or Regulations, or by Federal Regulations were submitted in accordance with all specified procedures and time limits during the report period of April 1 – June 30, 2022. The following reports and notifications were submitted for Marsh Landing Generating Station during this reporting period:

#### **Monthly CEMS Report Submittals**

- 1. Monthly CEM Report for March 2021.
- 2. Monthly CEM Report for April 2022.
- 3. Monthly CEM Report for May 2022.

#### **Monitor Breakdown Report Submittals**

No breakdown reports were submitted during Second quarter 2022.

#### **Emission Excess Report Submittals**

No excess emissions reports were submitted during Second quarter 2022.

#### **Equipment Breakdown Report Submittals**

No equipment breakdown reports were submitted during Second quarter 2022.

#### Quarterly Emissions Data Report Submittals – submitted electronically to USEPA

- 1. Unit 1 Quarterly Emissions Data Report for QTR 1-2022.
- 2. Unit 2 Quarterly Emissions Data Report for QTR 1-2022.
- 3. Unit 3 Quarterly Emissions Data Report for QTR 1-2022.
- 4. Unit 4 Quarterly Emissions Data Report for QTR 1-2022.

#### **Other Emissions Report Submittals**

None.

#### **Agency Notifications**

Marsh Landing LLC issued notification of Black Start commissioning to the BAAQMD on April 8, 2022, for testing to be performed on April 23, 2022. Final commissioning has been delayed and will resume in fourth quarter 2022.

Copies of all reports and notifications listed above, or Feedback Reports for electronic submittals are available upon request.

Section 4.17 Air Permit Violation Reports




### AQ-37 - Permit Condition Violation Notifications

During the report period of April 1 – June 30, 2022 no permit condition violations occurred or were reported for Marsh Landing Generating Station.

	Notifications of Air Permit Violations 4/1/2022 – 6/30/2022						
Date of Violation	The state of the s						
None	None						

Section 4.18 CEMS Audit Results



### AQ-40 – CEMS Audits

As required under 40 CFR Part 75, quarterly reports are prepared and submitted to the USEPA for each unit at Marsh Landing Generating Station. The quarterly reports are submitted electronically to the USEPA via the EPA's Emission Collection and Monitoring Plan System (ECMPS) Client Tool.

As part of the process to prepare the quarterly reports for submittal to the USEPA, the reports must undergo an extensive evaluation process using the ECMPS Client Tool that checks the report data for errors and conformance with the continuous emission monitoring requirements of 40 CFR Part 75. The following report files must be evaluated and found to be free of all errors prior to submittal to and acceptance by the USEPA:

- Emissions Data Files
- Monitoring Plan Files
- Quality Assurance and Certification Test Files
- QA Certification Event Files
- Test Extensions and Exemptions Files


As these report files are evaluated by the ECMPS Client Tool, the following checks are performed to determine compliance with the requirements of 40 CFR Part 75:

- Hourly Data Validity
- Proper application of Missing Data Substitution values and related calculations
- Results of all On-line Calibration Error Tests and Calibration status of parameters
- Results of all QA and Certification Tests and QA status of parameters
- Accuracy of all calculated parameters
- Proper application Of Bias Adjustment Factor

After the quarterly report is determined to be free of errors, the report can then be submitted electronically to the USEPA. After successful submittal of the quarterly reports, a Feedback Report is returned by the EPA indicating that the report was accepted with no errors and was therefore in compliance with the requirements of 40 CFR Part 75.

Copies of the EPA Quarterly Emissions Reports for each unit at Marsh Landing Generating Station covering the reporting period April 1 – June 33, 2022 are available upon request.

Section 4.19
Daily Combined Emission Limits For Black Start
Readiness Testing And Emergency Operations




### <u>AQ-44</u> – Daily Combined Emissions Limits for Black Start Readiness Testing and Emergency Operations

No black start readiness testing or emergency operations occurred during the reporting period of April 1 – June 30, 2022.

The following table provides the maximum daily combined emissions for Units 3 and 4, in pounds per day for each pollutant, for days in which black start readiness testing or emergency operations occurred during the report period, and the date that the daily emission and black start operations event occurred. These emissions exclude normal operating emissions on Units 1 through 4. The corresponding daily combined emission limits, in pounds per day for each pollutant, for any calendar day on which a black start operations event occurs, are also provided in the table for reference.

Pollutant	Combined Daily Emissions Limit on Days With Black Start readiness Testing and Emergency Operation (Pounds/Day)	Maximum Combined Daily Emission on Days With Readiness Testing and Emergency Operation (Pounds/Day)	Date
NOx	8,048	N/A	N/A
СО	100,673	N/A	N/A
POC	7,422	N/A	N/A
PM-10	255	N/A	N/A
SO2	174	N/A	N/A

Section 4.20 Annual Combined Emission Limits For Black Start Readiness Testing Operations




## <u>AQ-45</u> – Annual Combined Emissions Limits for Black Start Readiness Testing Operations

No black start readiness testing operations occurred during the reporting period of April 1 – June 30, 2022.

The following table provides the combined emissions from Units 3 and 4, in pounds per year for each pollutant associated with black start readiness testing operations occurring during the report period. These emissions exclude normal operating emissions. The corresponding annual combined emission limits, in pounds per year for each pollutant, are also provided in the table for reference.

Ann	Annual Emissions From Black Start Readiness Testing Operations 4/1/2022 – 6/30/2022					
Month/Year	Month/Year NOx Limit CO Limit POC Limit PM-10 Limit SO2 Limit 414 lb/yr 12,936 lb/yr 1,011 lb/yr 15 lb/yr 10 lb/yr					
April/2022	N/A	N/A	N/A	N/A	N/A	
May/2022	N/A	N/A	N/A	N/A	N/A	
June/2022	N/A	N/A	N/A	N/A	N/A	

Section 4.21 Annual Combined Emission Limits For Black Start Emergency Operations



### <u>AQ-46</u> – Annual Combined Emissions Limits for Black Start Readiness Testing and Emergency Operations

No black start emergency operations occurred during the reporting period of April 1 – June 30, 2022.

The following table provides the monthly combined emissions from Units 3 and 4, in pounds per year for each pollutant associated with black start readiness testing and emergency operations occurring during the report period. These emissions exclude normal operating emissions. The corresponding annual combined emission limits, in pounds per year for each pollutant, are also provided in the table for reference.

Annual Emi	Annual Emissions From Black Start Readiness Testing and Emergency Operations 4/1/2021 – 6/30/2021					
Month/Year	Month/Year NOx Limit CO Limit POC Limit PM-10 Limit SO2 Limit 16,283 lb/yr 212,725 lb/yr 15,750 lb/yr 518 lb/yr 354 lb/yr					
April/2022	N/A	N/A	N/A	N/A	N/A	
May/2022	N/A	N/A	N/A	N/A	N/A	
June/2022	N/A	N/A	N/A	N/A	N/A	

Section 4.22 Black Start Emissions And Offsets Accounting



### **AQ-47** – Black Start Emissions and Offsets Accounting


In the event that total emissions from commissioning activities, readiness testing for black start capability, and black start emergency operations exceed (a)· 16,283 pounds of NOx and/or (b) 15,750 pounds of POC during any 12-month period that includes commissioning activities, the owner/operator shall submit additional offset credits for the excess emissions according to the procedures set forth in District Regulation 2-2-302.1 through 302.4.

The following table provides the combined emissions from Units 3 and 4, in pounds per year for each pollutant associated with black start emergency operations occurring during the report period. These emissions exclude normal operating emissions. The corresponding annual combined emission limit, in pounds per year for each pollutant, is also provided in the table for reference.

Annual Emissions From All Black Start Emergency Operations 4/1/2022 - 6/30/2022				
Month/Year NOx Limit POC Limit 16,283 lb/yr 15,750 lb/yr				
April/2022	N/A	N/A		
May/2022 N/A N/A				
June/2022	N/A	N/A		

No black start emergency operations occurred during the reporting period of April 1 – June 30, 2022, and no offset credits have been surrendered.

Section 4.23
Diesel Engine Hours for Reliability-Related Testing




### AQ-48 – Diesel Engine Hours for Reliability-Related Testing

The Emergency Standby Diesel Generator (S-7) operated for a total of 13.1 hours and the Emergency Standby Diesel Fire Pump (S-8) operated for 13.01 hours during calendar year 2022 for the purpose of reliability-related testing at Marsh Landing Generating Station and are therefore in compliance with the limit of 50 hours per year for each engine.

The hours that the Emergency Standby Diesel Generator (S-7) and the Emergency Standby Diesel Fire Pump Engine (S-8) were operated for reliability-related testing are provided in the following table for both the current report period of April 1 - June 30, and for the 2022 calendar year.

Diesel Engine Source	Hours Operated for Reliability-Related Testing 4/1/2022 - 6/30/2022	Hours Operated for Reliability-Related Testing Calendar Year 2022
Emergency Standby Diesel Generator (S-7)	5.8	13.1
Emergency Standby Diesel Fire Pump Engine (S-8)	6.52	13.01

Section 4.24 Limitations for Operation of Diesel Engine



### AQ-49 – Limitations for Operation of Diesel Engine

During the current report period of April 1 - June 30, 2022, the Emergency Standby Diesel Generator (S-7) at Marsh Landing Generating Station operated for a total of 5.8 hours solely for the purpose of reliability-related testing, and the Emergency Standby Diesel Fire Pump Engine (S-8) operated for a total of 6.52 hours for reliability-related testing. Neither the Emergency Standby Diesel Generator, nor the Emergency Standby Diesel Fire Pump Engine operated during the report period for the purpose of mitigating an emergency condition or to demonstrate compliance with a District, State or Federal emission limit. Therefore, the Emergency Standby Diesel Generator (S-7) and the Emergency Standby Diesel Fire Pump Engine (S-8) at Marsh Landing Generating Station operated in compliance with the requirements of Condition of Certification AQ-49 during the current report period of April 1 - June 30, 2022.

Section 5.0 Compliance Matrix



#### Mirant Marsh Landing CEC Compliance Matrix Based on CEC Final Decision 08 - AFC -03

To CEC or Agency Approved by CEC

Sort Code	Cond. #	Description of Project Owner's Responsibilities	Verification/Action/Submittel Required by Project Owner	Timeframe	Date Due to CEC CPM	Lead Party	Date sent to CEC, CBO or agency	CEC Log # and Status	Comments	Date Submitted to GenOn	Date sent to CEC, CBO or agency2	Approved	СРМ	СВО	Other	Responsible Party
	<u>AQ-SC1</u>	Designate and retain an on-site AQCMM who shall be responsible for directing and documenting compliance with conditions AQ-SC3, AQ-SQC and AQ-SC5 for the entire project site and linear facility construction. The on-site AQCMM may delegate responsibilities to one or more AQCMM delegates.	Submit to the CPM for approval the name, resume, qualifications, and contact information for the on-site AQCMM and all AQCMM delegates. The AQCMM and all delegates must be approved by the CPM before the start of ground disturbance.	60 days prior to the start of ground disturbance	1/24/11	GenOn	9/13/2010 Submittal 001	2010-1172	Approved 9/23/2010 Resume for Stephen Erickson submitted 8/15/2012 Submittal 116		Resume for Stephen Erickson submitted 8/15/2012	Approved 9/23/2010 by email (On File) from CEC: J. Caswell				Stephen L. Erickson
PC-1	AQ-SC2	Provide, for approval, an AQCMP that details the steps to be taken and the reporting requirements necessary to ensure compliance with conditions of certification AQ-SC3, AQ-SC4 and AQ-SC5.	Submit the AQCMP to the CPM for approval. The CPM will notify the project owner of any necessary modifications to the plan within 30 days from the date of receipt. The AQCMP must be approved by the CPM before the start of ground disturbance.	60 days prior to the start of any ground disturbance	1/24/11	GenOn	9/21/2010 Submittal 002	2010-1220	Approved 10/06/10		9/21/10	Approved 06/10/2010 by email (On File) from CEC: J. Caswell				Stephen L. Erickson
	AQ-SC3	The AQCMM shall submit documentation to the CPM in each monthly compliance report (MCR) that demonstrates compliance with mitigation measures a through m. for purposes of preventing all fugitive dust plumes from leaving the project site and linear facility routes. Any deviation from the following mitigation measures shall require prior CPM.	The project owner shall include in the MCR (1) a summary of all actions taken to maintain compliance with this condition; (2) copies of any compliants filled with the air district nelation to project construction; and (3) any other documentation deemed necessary by the CPM and ACCMM to verify compliance with this condition. Such information may be provided via electronic format, or disk at the project owner's discretion.	Monthly	Include in MCR	GenOn					Monthly 10th Busness day of each month	Currently No noted issues with any Monthly report			AQEMM	Stephen L. Erickson
CONS	AQ-SC4	The ACCMM or an ACCMM delegate shall monitor all construction activities for visible dust plumes. Observations of visible dust plumes with potential to be transported of the project site. 200 feet beyond the centerline of the construction of linear facilities, or within 100 feet upwind of any regularly occupied structures not owned by the project owner inclines that esisting miligation measures not providing effective miligation. The ACCMM or delegate shall then implement the following procedures for additional miligation measures in the event that such visible dust plumes are observed.	The ACCMP shall include a section detailing how additional mitigation measures will be accomplished within the specified time limits.	Monthly	Include in MCR	GenOn					Monthly 10th Busness day of each month	Currently No noted issues with any Monthly report				Stephen L. Erickson
CONS	AQ-SCS	The AQCMM shall submit to the CPM, in the MCR, a construction mitigation report that demonstrates compliance with mitigation measures a, through I. for purposes of controlling diesel construction related emissions. Any deviation from the following mitigation measures shall require prior CPM notification and approval.	The project owner shall include in the MCR:(1) a summary of all actions taken to maintain compliance with this condition; (2) a list of all heavy equipment used on site during that month, including the owner of that equipment and a letter from each owner indicating that the equipment has been properly maintained; and (3) any other documentation deemed necessary by the CPM and ACCDM to verify compliance with this condition. Such information may be provided via electronic format or disk at the project owner's discretion.	Monthly	Include in MCR	GenOn	Jan 19, 2012 Submittal 086				Monthly 10th Busness day of each month	Currently No noted issues with any Monthly report				Stephen L. Erickson
CONS	AQ-SC6	The project owner shall submit to the CPM for review and approval any modification proposed by the project owner to any project air permit. The project owner shall submit to the CPM any modification to any permit proposed by the District or U.S. EPA, and any revised permit issued by the District or U.S. EPA, for the project.	submit any proposed air permit modification to the CPM within five working days of either: 1) submittal by the project owner to an agency, or 2) receipt of proposed modifications from an agency. The project ornar shall submit all modified air permits to the CPM within 15 days of receipt.	Within 5 working days of its submittal	Include in MCR	GenOn					Monthly 10th Busness day of each month	Currently No noted issues with any Monthly report				Tom Bertolini
PC-2	AQ-SC7	Provide emission reductions in the form of offsets or emission reduction crudits (ERCs) in the quantities of all least 78.83 tons per year (tpy) NOx, 14.23 tpy VOC, 37.57 tpy PM10, and 4.86 tpy SOx emissions. The project owner shall demostrate that the reductions are provided in the form required by the Body Area of the PM o	Submit to the CPM records showing that the project's affect requirements have been med prior to initiating construction. If the CPM approves a advantage of the constitution of the construction of the constr	Prior to Initiating Construction	4/1/13	GenOn	10/13/2010 Submittal 006	2010-1361	Approved 10/29/2010	10/13/2010	10/13/2010	CEC Acceptance 11/01/2010 per email from J Caswell (On File) and Additional verifications per acceptance of section 4.0 of MCR No. 14				Peter Landreth
COMM &OPS	AQ-SC8	Submit to the CPM quarterly operation reports that include operational and emissions information as necessary to demonstrate compliance with the conditions of certification. The quarterly operation report shall specifically note or highlight incidences of noncompliance.	Submit quarterly operation reports to the CPM and APCO no later than 30 days following the end of each calendar quarter. This information shall be maintained on site for a minimum of five years and shall be provided to the CPM and District personnel upon request.	Quarterly	30 days after end of quarter	NRG										Scott Seipel
СОММ	AQ-SC9	The facility shall be operated such that simultaneous commissioning of no more than two combustion turbines will occur without abatement of introgen oxide and CO emissions by its SCR system and oxidation catalyst system. Operation of a combustion turbine during commissioning without abatement shall be limited to discrete commissioning activities that can only be properly executed without the SCR or Oxidation Catalyst Systems fully operational.	submit a monthly compliance report to the CPM during the commissioning period demonstrating compliance with this condition.	Monthly	Include in MCR	KIEWIT					Monthly 10th Busness day of each month	Currently No noted issues with any Monthly report				Doug King
СОММ	AQ-1	Minimize emissions of carbon monoxide and nitrogen oxides from Gas Turbines to the maximum extent possible during the commissioning period.	A summary of significant operation and maintenance events and monitoring records required shall be included in the quarterly operation report (AOSC8).	Quarterly	30 days after end of quarter	GenOn										Tom Bertolini
COMM	AQ-2	At the earliest feasible opportunity in accordance with the recommendations of the equipment manufacturers and the construction contractor, shall tune the S-1, S-2, S-3 and S-4 Gas Turbines combustors to minimize the emissions of carbon monocide and introgen codes.	report (AUSCs).  A summary of significant operation and maintenance events and monitoring records required shall be included in the quarterly operation report (AQSCs).	Quarterly	30 days after end of quarter	K&N							СРМ		AQMD	Tom Bertolini
СОММ	AQ-3	At the earliest fessible opportunity in accordance with the recommendations of the equipment manufacturers and the construction contractor, install, adjust, and operate the A.1. A3, A5 and A7. Opdiation Catalysts and A2, A4, A6 and A-8 SCR Systems to minimize the emissions of carbon monoide and nitrogen oxides from S-1, S-2, S-3, and S-4 Gas Turbines. (Basis: BACT, Regulation 2, Rule 2, Section 409)	A summary of significant operation and maintenance events and monitoring records required shall be included in the quarterly operation report (AQSC8).	Quarterly	30 days after end of quarter	K&G									AQMD	Doug King Randy Dixon

7/21/2022 1 of 20

#### Mirant Marsh Landing CEC Compliance Matrix Based on CEC Final Decision 08 - AFC -03

Color Code Key: To CEC or Agency Pre-Const Approved by CEC

		T									,		,			
Sort Code	Cond. #	Description of Project Owner's Responsibilities	Verification/Action/Submittal Required by Project Owner	Timeframe	Date Due to CEC CPM	Lead Party	Date sent to CEC, CBO or agency	CEC Log # and Status	Comments	Date Submitted to GenOn	Date sent to CEC, CBO or agency2	Approved	СРМ	СВО	Other	Responsible Party
СОММ	AQ-4	Submit a plan to the District Engineering Division and the CEC CPM, describing the procedures to be followed during the commissioning of the gas turbines. The plan shall include a description of each commissioning activity, the articipated duration of each activity in hours, and the purpose of the activity. The activities described shall include, but not be limited to, the turbing of the Dy-Lov-NbX combustors, the installation and operation of the required emission control systems, the installation and operation of the required emission control systems, the installation and operation of the required emission control systems, the installation and operation of the required demission controls and statement of their respective oxidation craditysts and/or SK Systems. Do not the any of the Gas Turbines sooner than 26 days after the District receives the commissioning plan.	Submit a commissioning plan to the CPM and APCO for approval at least four weeks prior to first filing of the gas turbine describing the procedures to be followed during the commissioning period and the anticipated duration of each commissioning activity.	Four weeks prior to first firing of GT during Commissioning	10/14/12	KIEWIT	10/17/12 Submittal 135								AQMD	Doug King
COMM	AQ-5	During the commissioning period, shall demonstrate compliance with AG-7, AG-8, AG-9, and AG-10 through the use of properly operated and maintained control of the AG-9, and AG-10 through the use of properly operated and maintained expension of the AG-9, and AG-10 through the use of properly operated and the AG-9, and AG-9, an	Submit to the CPM and APCO for approval the commissioning plan as required in AQ-4.	Four weeks prior to first firing of GT during Commissioning	10/14/12	KIEWIT	10/17/12 Submittal 135								AQMD	Doug King
CONS	AQ-6	Install, calibrate, and operate the District-approved continuous monitors specified in AO-5 prior to first firing of the Cas Turbines (S-1, S-2, S-3 and S-4). After first firing of the turbines, the owner/operator shall adjust the detection range of these continuous emission monitors as necessary to accurately measure the resulting range of CO and NOV emission concentrations. The type, specifications, and location of these monitors shall be subject to District review and approval. (Basis: Regulation 2, Rule 2, Section 44).	make the site available for inspection by representatives of the District, ARB, and the Commission upon request. A summary of significant operation and maintenance events and monitoring records required shall be included in the quarterly operation report.	As Required	As required	KIEWIT			Reports submitted quarterly.							Doug King
COMM	<u>AQ-7</u>	Do not fire Gas Turbine without abatement of nitrogen coide emissions by the corresponding SCR System and/or abatement of carbon monoide emissions by the corresponding SCR System and/or abatement of carbon monoide emissions by the corresponding Oxidation Cashyst for more than 222 hours each during the commissioning period. The owner/operator shall operate the facility such that simultaneous commissioning of no more than thou gas turbines will occur without abatement of introgen coides and carbon monoide by its SCR system and shall be limited to discrete commissioning activities that can only be properly executed without the SCR system and/or oxidation catalyst in place. Upon completion of these activities, provide written notice to the District Engineering and Enforcement Divisions and the urused balance of the 232 firing hours without abatement shall expire.	Submit to the CPM and APCO for approval the commissioning plan as insquired in AQ-4. A summary of significant operation and maintenance events and monitoring records equally all allow included in the quarterly operation report (AQ-SCB).	Four weeks prior to first firing of GT during Commissioning	10/14/12	KIEWIT	10/17/12 Submittal 135		Awaiting Approval Per BAAQMD						AQMD	Doug King
OPS	AQ-8	Total mass emissions of nitrogen oxides, carbon monoxide, precursor organic compounds, PMIO, and sulfur dioxide that are emitted by the Gas Turbines (S-1, S-2, S-3, and 5) during the commissioning period shall accure towards the consecutive twelve-month emission limitations specified in AQ-22.	A summary of significant operation and maintenance events and monitoring records required shall be included in the quarterly operation report (AQSC8).	Quarterly	30 days after end of quarter	NRG			Reports submitted quarterly.						AQMD	Scott Seipel
OPS	AQ-9	Shall not operate the Gas Turbines (S-1, S-2, S-3, and S-4) in a manner such that the pollutant emissions from each gas turbine will exceed the following limits during the commissioning period. These emission limits shall include emissions resulting from the start-up and shardown of the Gas Turbines (S-1, S-2, S-3, S-4). NOs (as No2) 3,085 punds per calendar (yel 188 pounds per incur. CO 33,922 pounds per calendar day 2,405 pounds per hour. POC (ac Hrid) 2,008 pounds per calendar day. PM10 235 pounds per calendar day. SO2 149 pounds per calendar day.	A summary of significant operation and maintenance events and monitoring records required shall be included in the quarterly operation report (AQSC8).	Quarterly	30 days after end of quarter	NRG			Reports submitted quarterly.						AQMD	Scott Seipel
COMM	AQ-10	Within 90 days after startup of each turbine, the Owner/Operator shall conduct District and CEC approved source tests for that turbine to determine compliance with the emission limitations specified in 40-17. The source tests shall determine NDx. Op. and POC emissions during start-up and shutdown of the gas turbines. The POC emissions shall be analyzed for methane and ethane to account for the presence of unbrund relatural gas. The source test shall include a minimum of three start-up and trees chatdown periods. Their was a start of the source test shall include a minimum of three start-up and trees chatdown periods. Their was a start of the source test shall include a minimum of three start-up and trees the shall produce of the source test shall not shall be accounted to the start of the shall be a detailed source test plan dissigned to satisfy the requirements of the PAPI.  The District and the CEC CPM will notify the Owner/Operator of any necessary modifications to the plan within 20 working days of receipt of the plan; otherwise, the plan shall be deemed approved. The Owner/Operator shall incorporate the District and the CEC CPM within 60 working days port to the planned source testing date. The owner/operator shall submit the source test results to the District and the CEC CPM within 60 working days port to the planned source testing date. CEC PM within 60 days of the source testing date. (Basis: Regulation 2, Rule 2, Section 419).	Submit to the CPM and APCO for approval the commissioning plan as required in AQ-4.	Thirty working days before the execution of the source tests	10/14/12	KIEWIT	1017/12 CEC Submittal 135 Planned Source Testing dates. 225/13 CEC Submittal 151 Update of planned Source Testing dates. 6/25/13 CEC Submittal 161 Source Test Report Submitted								АДМО	Doug King
OPS	AQ-11	Fire the Gas Turbines (S-1, S-2, S-3, and S-4) exclusively on PUC-regulated natural gas with a maximum suffur content of 1 grain per 100 standard cubic fleet. To demonstrate compliance with this limit, the operator of 5-1, S-2, S-3 and S-4 and S-	The result of the rotural gas fuel sulfur monitoring data and other fuel sulfur content source data shall be submitted to the District and CPM in the quarterly operation report (AQ-SCB).	Quarterly	30 days after end of quarter	NRG			Reports submitted quarterly.							Scott Seipel

7/21/2022 2 of 20

#### Mirant Marsh Landing CEC Compliance Matrix Based on CEC Final Decision 08 - AFC -03

To CEC or Agency Approved by CEC

Sort Code	Cond. #	Description of Project Owner's Responsibilities	Verification/Action/Submittal Required by Project Owner	Timeframe	Date Due to CEC CPM	Lead Party	Date sent to CEC, CBO or agency	CEC Log # and Status	Comments	Date Submitted to GenOn	Date sent to CEC, CBO or agency2	Approved	СРМ	СВО	Other	Responsible Party
OPS	AQ-12	Do not operate the units such that the heat input rate to each Gas Turbine (S-1, S-2, S-3, and S-4) exceeds 2,202 MMBtu (HHV) per hour.	A summary of significant operation and maintenance events and monitoring records required shall be included in the quarterly operation report.	Quarterly	30 days after end of quarter	NRG			Reports submitted quarterly.							Scott Seipel
OPS	AQ-13	Do not operate the units such that the heat input rate to each Gas Turbine (S-1, S-2, S-3, and S-4) exceeds 52,848 MMBtu (HHV) per day.	A summary of significant operation and maintenance events and monitoring records required shall be included in the quarterly operation report.	Quarterly	30 days after end of quarter	NRG			Reports submitted quarterly.							Scott Seipel
OPS	AQ-14	The owner/operator shall not operate the units such that the combined cumulative heat input rate for the Gas Turbines (S-1, S-2, S-3, ap. S-4) exceeds 13,994,976 MMStu (H+V) or year <u>but excluding heat input rate during readiness testing</u> for black start capability, commissioning activities for black start capability, and black start emergency operations.	A summary of significant operation and maintenance events and monitoring records required shall be included in the quarterly operation report.	Quarterly	30 days after end of quarter	NRG			Reports submitted quarterly.						Amended February 2019	Scott Seipel
OPS	AQ-15	The owner operator shall not operate S-1, S-2, S-3, and S-4 such that the combined hours for all four units exceeds 7,008 hours per year (excluding operations necessary for maintenance, tuning, testing, <u>neediness testing for black start capability</u> , commissioning activities for black start capability, and black start mergency operations).	A summary of significant operation and maintenance events and monitoring records required shall be included in the quarterly operation report (AQSC8).	Quarterly	30 days after end of quarter	NRG			Reports submitted quarterly.						Amended February 2019	Scott Seipel
OPS	AQ-16	Ensure that the each Gas Tuthine (S-1, S-2, S-3,S-4) is absted by the property operated and properly maintained Selective Catalytic Reduction (SCR) System A-2, A-4, A-6 or A-8 and Oddistion Catalyst System A-1, A-3, A-5, or A-7 whenever fuel is combusted at those sources and the corresponding SCR catalyst bed (A-2, A-4, A-6 or A-8) has reached minimum operating temperature).	Make the site available for inspection by representatives of the District, ARB, and the Commission upon request. A summary of significant operation and maintenance events and monitoring records required shall be included in the quarterly operation report (AQ-SCB).	As Required	As required	NRG			Reports submitted quarterly.							Scott Selpel
OPS	AQ-17	Normal Operations Emissions Limits The owner/operator shall ensure that the Gas Turbines (6.1, 5.2, 5.3, 5.4) comply with requirements (a) through (i). Requirements (a) through (i) do not apply during gas turbine start-ups, combusion turning operations, shuddowns, readiness testing for plack start capability, commissioning activities for black start capability, or black start capability.	A summary of significant operation and maintenance events and monitoring records required shall be included in the quarterly operation report.	Quarterly	30 days after end of quarter	NRG			Reports submitted quarterly.						Amended February 2019	Scott Seipel
OPS	AQ-18	Summary. Startup/Shutdown Limits: "The owner/operator shall ensure that the regulated air pollutant mass emission rates from each of the Gas Turbines (S-1, S-2, S-3, and 5-d) during a start-up or shutdown does not exceed the limits established below. Startups shall not exceed 30 minutes. These requirements do not apply during readiness testing for black start capability, commissioning activities for black start, apability, or black start mere green, operations.	A summary of significant operation and maintenance events and monitoring records required shall be included in the quarterly operation report (AOSCS).	Quarterly	30 days after end of quarter	NRG			Reports submitted quarterly.						Amended May 21, 2021	Scott Seipel
OPS	AQ-19	Do not perform combustor tuning on each Gas Turbine (S-1, S-2, S-3, or S-4) more than twice every consecutive 12 month period. Each tuning owner shall research given by the consecutive 12 month period. Each tuning owner shall research given from do nor gas turbine per day. The owner/operator shall notly the District no later than seven days prior to combustor tuning activity. The emissions during combustor tuning from each gas turbine shall not exceed the limits distributed below NOX (as NOZ):80, CO.450, PC (as CH4;30).	notify both the District and CPM at least 7 days prior to the combustor tuning. A summary of significant operation and maintenance events and monitoring records required shall be included in the quarterly operation report (AQ-SC8) This does not include Initial Construction Tunings	7 days prior to combustor tuning	11/1/12	NRG			Reporting on as needed basis.						АДМД	Scott Seipel
OPS	AQ-20	Do not allow total combined emissions from the Gas Turtines (S+1, S-2, S-3, and S-4), including remissions generated during gas turbine start-ups, and shutdowns, but excluding emissions generated during readiness testing for black start capability, commissioning activities for black start capability, and black, start emergency operations, to exceed the following limits during any calendar (ay (except for days during which combustor turning events occur. (a) 2,468 pounds of NOx (as NOZ) per day (Basse: Cumulative Increase) (c) 478 pounds of PPOL (so CH4) per day (Basse: Cumulative Increase) (c) 478 pounds of PPOL (so CH4) per day (Basse: Cumulative Increase) (c) 478 pounds of PPOL (so CH4) per day (Basse: Cumulative Increase) (c) 478 pounds of PPOL (so CH4) per day (Basse: Cumulative Increase) (c) 478 pounds of PPOL (so CH4) per day (Basse: Cumulative Increase) (c) 478 pounds of PPOL (so CH4) per day (Basse: Cumulative Increase) (c) 478 pounds of PPOL (so CH4) per day (Basse: Cumulative Increase) (c) 478 pounds of PPOL (so CH4) per day (Basse: Cumulative Increase) (c) 478 pounds of PPOL (so CH4) per day (Basse: Cumulative Increase) (c) 478 pounds of PPOL (so CH4) per day (Basse: Cumulative Increase) (c) 478 pounds of PPOL (so CH4) per day (Basse: Cumulative Increase) (c) 478 pounds of PPOL (so CH4) per day (Basse: Cumulative Increase) (c) 478 pounds of PPOL (so CH4) per day (Basse: Cumulative Increase) (c) 478 pounds of PPOL (so CH4) per day (Basse: Cumulative Increase) (c) 478 pounds of PPOL (so CH4) per day (Basse: Cumulative Increase) (c) 478 pounds of PPOL (so CH4) per day (Basse: Cumulative Increase) (c) 478 pounds of PPOL (so CH4) per day (Basse: Cumulative Increase) (c) 478 pounds of PPOL (so CH4) per day (Basse: Cumulative Increase) (c) 478 pounds of PPOL (so CH4) per day (Basse: Cumulative Increase) (c) 478 pounds of PPOL (so CH4) per day (Basse: Cumulative Increase) (c) 478 pounds of PPOL (so CH4) per day (Basse: Cumulative Increase) (c) 478 pounds of PPOL (so CH4) per day (Basse: Cumulative Increase)	A summary of significant operation and maintenance events and monitoring records required shall be included in the quarterly operation report (AGSCS).	Quarterly	30 days after end of quarter	NRG			Reports submitted quarterly.						Ameneded February 2019	Scott Selpel
OPS	AQ-21	Do not allow cumulative combined emissions from the Gas Turbines (S-1, S-2, S-3, and S-4), including emissions generated during gas turbine start-ups, combustor turing, shutdowns, and mafunctions, but excluding emissions, generated during readiness testing for black start capability, commissioning activities for black start capability, and black start emergency operations, to exceed the following limits during any consecutive twelve-month priorict (a) 2-9H punds of NOX per day (Basis: Cumulative Increase) (b) 63.73 Pounds of CO per day (Basis: Cumulative Increase) (d) 584 pounds of PMI 0 per day (Basis: Cumulative Increase) (d) 584 pounds of FMI 0 per day (Basis: Cumulative Increase) (d) 584 pounds of SO2 per day (Basis: Cumulative Increase) (d) 585 pounds of SO2 per day (Basis: Cumulative Increase) (d) 585 pounds of SO2 per day (Basis: Cumulative Increase) (d) 585 pounds of SO2 per day (Basis: Cumulative Increase) (d) 585 pounds of SO2 per day (Basis: Cumulative Increase) (d) 585 pounds of SO2 per day (Basis: Cumulative Increase) (d) 585 pounds of SO2 per day (Basis: Cumulative Increase) (d) 585 pounds of SO2 per day (Basis: Cumulative Increase) (d) 585 pounds of SO2 per day (Basis: Cumulative Increase) (d) 585 pounds of SO2 per day (Basis: Cumulative Increase) (d) 585 pounds of SO2 per day (Basis: Cumulative Increase) (d) 585 pounds of SO2 per day (Basis: Cumulative Increase) (d) 585 pounds of SO2 per day (Basis: Cumulative Increase) (d) 585 pounds of SO2 per day (Basis: Cumulative Increase) (d) 585 pounds of SO2 per day (Basis: Cumulative Increase) (d) 585 pounds of SO2 per day (Basis: Cumulative Increase) (d) 585 pounds of SO2 per day (Basis: Cumulative Increase) (d) 585 pounds of SO2 per day (Basis: Cumulative Increase) (d) 585 pounds of SO2 per day (Basis: Cumulative Increase) (d) 585 pounds of SO2 per day (Basis: Cumulative Increase) (d) 585 pounds of SO2 per day (Basis: Cumulative Increase) (d) 585 pounds of SO2 per day (Basis: Cumulative Increase) (d) 585 pounds of SO2 per day (Basis: Cumulative Increa	A summary of significant operation and maintenance events and monitoring records required shall be included in the quarterly operation report (AQSC8).	Quarterly	30 days after end of quarter	NRG			Reports submitted quarterly.						Ameneded February 2019	Scott Seipel
OPS	AQ-22	not allow cumulative combined emissions from the Gas Turbines (S-1, S-2, S-3, and S-4), including emissions generated during gas turbine start-ups, combustor turing, shutdowns, and malfunctions, but excluding emissions generated during readiness testing for black start capability, and beach start emergency operations, to exclude the following limits during any consecutive twelve-month period; (a) 78.57 fines of NOx (as NO2) per year (Basis: Clinetally) 18.57 fines of CO per year (Basis: Cumulative Increase)(c) 14.21 tons of POC (as CH4) per year (Basis: Cumulative Increase)(e) 4.34 tons of SO2 per year (Basis: Cumulative Increase)(e) 4.34 tons of SO2 per year (Basis: Cumulative Increase)(e) 4.34 tons of SO2 per year (Basis: Cumulative Increase)(e) 4.34 tons of SO2 per year (Basis: Cumulative Increase)(e) 4.34 tons of SO2 per year (Basis: Cumulative Increase)(e) 4.34 tons of SO2 per year (Basis: Cumulative Increase)(e) 4.34 tons of SO2 per year (Basis: Cumulative Increase)(e) 4.34 tons of SO2 per year (Basis: Cumulative Increase)(e) 4.34 tons of SO2 per year (Basis: Cumulative Increase)(e) 4.34 tons of SO2 per year (Basis: Cumulative Increase)(e) 4.34 tons of SO2 per year (Basis: Cumulative Increase)(e) 4.34 tons of SO2 per year (Basis: Cumulative Increase)(e) 4.34 tons of SO2 per year (Basis: Cumulative Increase)(e) 4.34 tons of SO2 per year (Basis: Cumulative Increase)(e) 4.34 tons of SO2 per year (Basis: Cumulative Increase)(e) 4.34 tons of SO2 per year (Basis: Cumulative Increase)(e) 4.34 tons of SO2 per year (Basis: Cumulative Increase)(e) 4.34 tons of SO2 per year (Basis: Cumulative Increase)(e) 4.34 tons of SO2 per year (Basis: Cumulative Increase)(e) 4.34 tons of SO2 per year (Basis: Cumulative Increase)(e) 4.34 tons of SO2 per year (Basis: Cumulative Increase)(e) 4.34 tons of SO2 per year (Basis: Cumulative Increase)(e) 4.34 tons of SO2 per year (Basis: Cumulative Increase)(e) 4.34 tons of SO2 per year (Basis: Cumulative Increase)(e) 4.34 tons of SO2 per year (Basis: Cumulative Increase)(e) 4.34 tons of	A summary of significant operation and maintenance events and monitoring records required shall be included in the quarterly operation report (AQSC8).	Quarterly	30 days after end of quarter	NRG			Reports submitted quarterly.						Ameneded February 2019	Scott Seipel
OPS	AQ-23a	Do not allow the maximum projected annual toxic air contaminant emissions (per AC-26) from the Gas Turbines combined to exceed the following limits: formal/delryde 8,459 7;786 pounds per year, herezine <u>205</u> 249 counds per year, Specified polyycic aromatic hydrocanons (RPAHs) 260-486 pounds per year unless the following requirement is satisfied: (1) Perform a health risk assessment of externive the total facility risk suing the emission rates determined by source testing and the most current Eay Arra Art Quality Management District approved risk analysis to the District and the CEC CPM. May request that the District and the six analysis to the Satisfied Company of the CPM and the Satisfied Company of the Satisfied Company of the APCO that there ervised emission limits will not result in a significant cancer risk, the District and the CEC CPM may, at their discretion, adjust the carcinogenic compound emission limits listed above.	Source test results obtained through compliance with AQ-26 and AQ-30 shall confirm the toxic air contaminant emission rates or submit an updated health risk assessment.	With/in 60 days of initial source testing. (See condition AQ-30b)	4/1/11	NRG			Initial Source Test submitted 6/18/13. Annual testing required.						Amended February 2019	Scott Selpel

To CEC or Agency Approved by CEC

Sort Code	Cond. #	Description of Project Owner's Responsibilities	Verification/Action/Submittal Required by Project Owner	Timeframe	Date Due to CEC CPM	Lead Party	Date sent to CEC, CBO or agency	CEC Log # and Status	Comments	Date Submitted to GenOn	Date sent to CEC, CBO or agency2	Approved	СРМ	СВО	Other	Responsible Party
OPS	AQ-23b	Perform a health risk assessment to determine the total facility risk using the emission rates determined by source testing and the most current Bay Area Air Quality Management District approved procedures and unit risk factors in effect at the time of the analysis.	Submit the risk analysis to the District and the CEC CPM. May request that the District and the CEC CPM revise the carcinogenic compound emission limits specified above. Demonstrates to the satisfaction of the APCO that these revised emission limits will not result in a significant cancer risk, the District and the CEC CPM may, at their discretion, adjust the carcinogenic compound emission limits listed above.	Every 24 months submit with/in 60days of test	As required	NRG										Scott Seipel
OPS	<u>AQ-24</u>	Demonstrate compliance with AQ-12 through AQ-15, AQ-17(a) through AQ-17(a), AQ-18 (NDx, and CO limits), AQ-19(a), AQ-20(b), AQ	Make the site available for inspection by representatives of the District, ARB and the Commission to verify the continuous monitoring and recordkeeping system is properly installed and operational.	As Required	As required	NRG										Scott Seipel
OPS	AQ-25	Demonstrate compliance with AQ-17(f), AQ-17(g), AQ-17(h), AQ-20(c), AQ-20(d), AQ-20(d), AQ-21(d), AQ-21(d), AQ-21(d), AQ-22(d), AQ-22(d)	Make the site available for inspection by representatives of the District, ARB and the Commission to verify the calculation and record keeping system is properly installed and operational.	As Required	As required	NRG									Amended February 2019	Scott Seipel
OPS .	AQ-26	Demonstrate compliance with AQ-23, the owner/operator shall calculate and record on an annual basis the maximum projected annual emissions of: Formadelynde, Beruzene, and Specified PAHs. The owner/operator shall calculate the maximum projected annual emissions of: Formadelynde, Beruzene, and Specified PAHs. The owner/operator shall calculate the maximum projected annual emission Sec. 23, and annual project and project of the sec. 23, and annual projected in the sec. 24, and annual projected annual projected annual emission sec of the S-1, S-2, S-3, G-3-4 Gas. Tubines. If the highest emission factor for a given pollutant occurs during minimum-load them of the sec. 24, and s	system is properly installed and operational.	As Required	As required	NRG										Scott Seipel
СОММ	AQ-27a	Conduct a District-approved source test on each corresponding exhaust points to determine the corrected ammonia (NH3) emission concentration to determine compliance with AO-17(e). The source test shall be conducted over the expected operating range of the turbine (including, but not limited to, minimum and full load modes) to establish the range of ammonia injection rates necessary to achieve NOx emission reductions while maintaining ammonia sip levels.	Submit the results and field data collected during source tests to the	Within 60 days of intial source testing	4/1/11	NRG	6/25/13 CEC Submittal 164 Source Test Report								Amended May 21, 2021	Doug King
OPS	AQ-27b	Repeat-the-source-tesingf-AQ-27a)-on-on-oneual-basis-thereafter-A_source test shall be conducted at least once every 1.752 hours of turbine operation or once every 35 consecutive months, whichever conness first, Additional source testion may be required at the discretion of the District to address or ascertain compliance with the resurrements of this permit. Oranjon compliance with AD-17(e) shall be demonstrated through calculations of corrected ammonia concentrations based upon the source test correlation and continuous records of ammonia injection rate.	Testing for steady-state emissions shall be conducted upon initial operation and at least once every 12 months:	within 60 days of test every 12 months	As required	NRG									Amended May 21, 2021	Scott Seipel

7/21/2022 4 of 20

To CEC or Agency Approved by CEC

Sort Code	Cond. #	Description of Project Owner's Responsibilities	Verification/Action/Submittal Required by Project Owner	Timeframe	Date Due to CEC CPM	Lead Party	Date sent to CEC, CBO or agency	CEC Log # and Status	Comments	Date Submitted to GenOn	Date sent to CEC, CBO or agency2	Approved	СРМ	СВО	Other	Responsible Party
ops	AQ-28a	Tossing for steady-state emissions shall be conducted upon initial operation and as the conducted upon initial operation and as the conducted upon initial operation and as the CEMS, on at least an annual basis or as allowed by the regulations and approved by the District, in accordance with the applicable requirements of 40 Part 75 Appendix A and 40 CFR Part 50 Appendix B Performance.  Specifications.	Submit the results and field data collected during source tests to the District and CPM within 60 days of testing	Annually	Include in ACR	NRG									Updated February, 2019	Scott Selpel
COMM &OPS	AQ-28b	A referenced method source test shall be conducted at least once every, 1,752 hours of turbine operation or once every 36 consecutive months, whichever comes first. Additional source testing may be required the discretion of the District to address or ascertain compliance with the requirements of this permit. For over shall compliance with the requirement of this permit. For over shall compliance with a 194 hours of the stem of the compliance with a 194 hours of the stem of the compliance with AQ-17(a), AQ-17(b), AQ-17(b	The owner/operator shall submit the source test results to the District and the CEC CPM within 60 days of conducting the tests.	At least once every 1,752 hour of turbine operation or once operation or once every 36 consecutive months, whichever come first.	ee 4/1/11	NRG									Updated February, 2019	. Scott Seipel
COMM &OPS	AQ-29	Obtain approval for all source test procedures from the District's Source Test Section and the CEC CPM prior to conducting any tests. Comply with all applicable testing requirements for continuous emission monitors as specified in Volume V of the District's Manual of Procedures. Notify the District's Source Test Section and the ECC CPM in writing of the source test protocols and projected test dates at least 7 days prior to the testing date(s).	Submit the proposed source test plan or protocol for the source tests seven days prior to the proposed source test date to both the District and CPM for approval. The project owner shall notify the District and CPM no later than seven days prior to the proposed source test date and time.	No later than seve days prior to the proposed source test date and tim	1/24/11	NRG	2/25/13 CEC Submittal 151 Update of planned Source Testing dates.								AQMD	Scott Seipel
COMM	AQ-30a	conduct a District-approved source test on one of the following exhaust points P-1, P-2, P-3 or P-4 while the Gas Turbine is operating at maximum allowable operating rates to demonstrate compliance with AQ-23. The owner/operator shall able test the gas turbine while it is operating at minimum load. If three consecutive biennial source lests demonstrate that the annual emission rates calculated between the control of the properties of the properties of the properties between the properties of the properties between the properties of the properties	The results and field data collected during source tests shall be submitted to the District and CPM within 60 days of testing and according to a preepproved protocol (AO-29).	Within 60 days of initial source testing	d 4/1/11	KIEWIT	6/25/13 Submittal 164 Source Test Report Submitted								Ameneded February 2019	Doug King
OPS	AQ-30b	Testing for toxic air contaminant emissions shall be conducted upon initial operation and at least once every 24 months.	The results and field data collected during source tests shall be submitted to the District and CPM within 60 days of testing	within 60 days o test every 24 months thereafte	f As required	NRG	6/25/13 Submittal 164 Source Test Report Submitted									Scott Seipel
OPS	AQ-31	Calculate the sulfuric acid mist (SAM) emission rate using the total heat input for the sources and the highest results of any source testing conducted pursuant to AO-32. If this SAM mass emission limit of AO-33 is exceeded, the owner/operation ratural tullize air dispersion modeling to determine the impact (in µg/m3) of the sulfuric acid mist emissions pursuant to Regulation 2, Rule 2, Section-366227).	Make the site available for inspection by representatives of the District, ARB and the Commission to verify the calculation and recordiscepting system is properly installed and operational. The quarterly operation report (AG-SC8) shall include a determination of the impact if triggered by this condition.	As Required & Quarterly	30 days after end of quarter	NRG			Reports submitted quarterly						Amended May 21, 2021	Scott Seipel
СОММ	AQ-32a	Conduct a District-approved source test on two of the four enhants points while each gas turbine is operating at maximum heal input rates to demonstrate compliance with the SAM emission rates specified in AO-33. Test for (as a minimum) SO2, SO3, and H2SO4. Submit the source test results to the District and the CEC OPM within 60 days of conducting the tests. (Basis: Regulation 2, Rule 2, Section 4949499).	Submit the results and field data collected during source tests to the Detrict and CPM within 60 days of testing and according to a preapproved protocol (AQ-29).	Within 60 days of initial source testing and	f 4/1/11	KIEWIT	6/25/13 Submittal 164 Source Test Report Submitted								АФМР	Doug King
OPS	AQ-32b	Testing for steady-state emissions shall be conducted upon-initial operation and at least-one overy-12 months with the SAM emission-rates specified in AC 93.2. A source test shall be conducted at least once every 1.752 hours of turbine operation or once every 35 consecutive months, whichever comes first. Additional source testing may be required at the discretion of the District address or ascertain compliance with the requirements of this permit.	Submit the results and field data collected during source tests to the Desirict and CPM within 60 days of testing and according to a presupproved protocol (AG-29).	within 60 days o test	f As required	NRG	6/25/13 Submittal 164 Source Test Report Submitted								Amended May 21, 2021	Scott Seipel

To CEC or Agency Approved by CEC

					•			•								
Sort Code	Cond. #	Description of Project Owner's Responsibilities	Verification/Action/Submittal Required by Project Owner	Timeframe	Date Due to CEC CPM	Lead Party	Date sent to CEC, CBO or agency	CEC Log # and Status	Comments	Date Submitted to GenOn	Date sent to CEC, CBO or agency2	Approved	СРМ	СВО	Other	Responsible Party
OPS	AQ-33	Do not allow sulfuric acid emissions (SAM) from stacks combined to exceed seven tons in any consecutive 12 month period. (Basis: Regulation 2, Rule 2, Section 349627, and Regulation 2, Rule 2, Section 449409)	A summary of significant operation and maintenance events and monitoring records required shall be included in the quarterly operation report (AQSCS).	Quarterly	30 days after end of quarter	NRG			Reports submitted quarterly.							Scott Seipel
CONS	AQ-34	Ensure that the stack height of emission points are each at least 165 feet above grade level at the stack base	Make the site available for inspection by representatives of the District, ARB and the Commission	As Required	As required	GenOn			Kiewit to provide per email from jason Lockwood 10.19.12							Randy Dixon
OPS	AQ-35	Submit all reports (including, but not limited to monthly CEM reports, monitor breakdown reports, emission excess reports, equipment breakdown reports, etc.) as required by District Rules or Regulations and na accordance with all procedures and time limits specified in the Rule, Regulation, Manual of Procedures, or Enforcement Division Policies & Procedures Manual	Ensure that notifications and reports, including the quarterly operation report (AQ-SC8), are prepared and submitted in compliance with this condition	As Required	As required	NRG										Scott Seipel
OPS	AQ-36	Maintain all records and reports on site for a minimum of five years. These records shall include but are not limited to: continuous monitoring records (firing hours, luel flows, emission rates, monitor excesses, breakdowns, etc.), source test and analytical records, nature glas sulfur content analysis results, emission calculation records, records of plant upsets and related incidents. The owner/operaior shall make all records and reports available to District and the CEC CPM staff upon request.	Make the site available for inspection by representatives of the District, ARB and the Commission.	As Required	As required	NRG										Joe Moura
OPS	AQ-37	notify the District and the CEC CPM of any violations of these permit conditions. Notification shall be submitted in a timely manner, in accordance with all applicable District Rules, Regulations, and the Manual of Procedurace. Notwithstanding the notification and reporting requirements given in any District Rule. Regulation, or the Manual of Procedures, the owner/operator shall submit written notification (location is acceptable) to the Enforcement Division within 36 hours of the violation of any permit condition.	A summary of significant operation and maintenance events and monitoring records required shall be included in the quarterly operation report.	Quarterly	30 days after end of quarter	NRG			Reports submitted quarterly.							Scott Selpel
CONS	AQ-38	Provide adequate stack sampling ports and platforms to enable the performance of source testing. The location and configuration of the stack sampling ports shall comply with the District Menual of Procedures, Volume 18 rely (Source 18 rely and Procedures, and shall be subject to BAAOMD review and approval, except that the California of the California of the California of the California of the California of diameter in the same plane of each gas turbine stack.	The project owner shall make the site available for inspection by representatives of the District, ARB and the Commission.	As Required	As required	GenOn			Kiewit to provide per email from jason Lockwood 10.19.12							Randy Dixon
CONS	AQ-39	Contact the BAAGMD Technical Services Division regarding requirements for the continuous emission monitors, sampling ports, platforms, and source tests required by AC-10, AC-27, AC-28, AC-30 and AC-32. Conduct all source testing and monitoring in accordance with the District approved procedures.	Contact the District for specifications on monitors, ports, platforms and source tests and shall submit verification of this contact to the District and CPM with the initial source test protocol	With in 180 days of Issuance of the Authority to Construct	9/25/11	KIEWIT	9/13/2011 Submittal 061 Approved by CEC 10/7/2011 Additional submittal 10/11/2011 Submittal 068		Approval received from BAAQMD bt letter from Ken Kunaniec Air Quaklity Engineering Manager Dated 4/21/2011			10/11/2012 Submittal of BAAMD Letter only . No CEC Approval required.		N/A	AQMD	Tori Logan
OPS	AQ-40	Ensure that the MLGS complies with the continuous emission monitoring requirements of 40 CFR Part 75	Submit to the CPM and District the results of audits of the monitoring system demonstrating compliance with this condition as part of the quarterly operation report.	Quarterly	30 days after end of quarter	NRG			Kiewit to provide per email from jason Lockwood 10.19.12							Scott Seipel
СОММ	AQ-41	Commissioning Activities for Black Start Capability: The owner/operator shall perform commissioning activities for black start capability at \$-3 and \$-4 for no more than 64 hours combined. Upon completion of these activities, the owner/operator shall provide written notice to the District. Engineering and Enforcement Divisions.	The proiect owner shall submit to the CPM the commissioning report to demonstrate the compliance of this condition within 30 days from the completion of black start capability commissioning.	Black Start Commissioning	30 days after end of commissioning	NRG			Add with Black Start Amendment February 2019						Ameneded February 2019	
COMM	AQ-42	Emission Limits for Commissioning Activities for Black Start Capability. The women operator shall not operate Gas Turbines 5-3 and 5-4 in a manner such that the combined pollutant emissions from these sources exceeds the following limits when performing commissioning activities for black start capability. Nov. (as NO2)	The project owner shall submit to the CPM the commissioning report to demonstrate the compliance of this condition within 30 days from the completion of black start capability commissioning.	Black Start Commissioning	30 days after end of commissioning				Add with Black Start. Amendment February 2019						Ameneded February 2019	
COMM	AQ-43	AQ-43 When performing any commissioning activities for black start capability at 5-3 and 5-4, the ourer/operator of the MLGs shall demonstrate compliance with conditions AQ-41 and AQ-42 through the use of properly operated and maintained continuous emission monitors, anddata recorders for the following parameters:  -fuel flow rates -stack gas aritrogen oxide emission concentrations -stack gas as tritogen oxide emission concentrations -stack gas as tritogen concentrationsstack gas carpen concentrationstack gas carpen concentrationstack gas oxygen concentrationstack gas oxygen concentrations, -tack gas carbon monoxide emission concentrations, -tack gas carbon monoxide emission concentrations -tack gas carbon monoxide emission conce	The project owner shall submit to the CPM a commissioning apport to demonstrate compliance with this condition within 30 days after the completion of black start capability commissioning.	Black Start Commissioning	30 days after end of commissioning				Add with Black Start Amendment February 2019						Ameneded February. 2019	
ops -	<u>AQ-44</u>	Daily Emission Limits for Black Start Operations: The owner/operator shall not allow total combined missions from readiness setting for black start capability and black start emergency operations at Gas Turbines S-3 and S-4 to exceed the following limits during any consecutive 24-clock hour period:  (a) NDX (as NOZ)	For days when Black Start Operations or readiness testing occurs, a summary of operation events, operating data and associated monitoring records shall be included in the subsequent quarterly, operation report (AQ-SCS).	Quarterly	30 days after end of quarter				Add with Black Start. Amendment February 2019						Ameneded February 2019	

7/21/2022 6 of 20

To CEC or Agency Approved by CEC

				-						-						
Sort Code	Cond. #	Description of Project Owner's Responsibilities	Verification/Action/Submittel Required by Project Owner	Timeframe	Date Due to CEC CPM	Lead Party	Date sent to CEC, CBO or agency	CEC Log # and Status	Comments	Date Submitted to GenOn	Date sent to CEC, CBO or agency2	Approved	СРМ	СВО	Other	Responsible Party
OPS	AQ-45	Annual Emission Limits for Readiness Testing for Black Start Capability. The owner/operator shall not allow emissions from readiness testing for Dakes data readability at Gas Turbines S-3 and S-1 to exceed the following limited.  Interest.  I	For days when readiness testing occurs, a summary of operation svents, operating data and associated monitoring records shall be included in the subsequent quarterly operation report (AQ-SCB).	Black Start Operation	30 days after end of quarter				Add with Black Start Amendment February 2019						Ameneded February 2019	
OPS		AQ-46 Annual Emission Limits for Black Start Operations: The owner/operate shall not allow stoll combined emissions from readiness, testing for black start capability and black start emergency operations at, Gas Turbines. 5-and S-4 to exceed the following limits during any. consecutive twelve-month period:  (a) NOx (sn NOx) — 10,283 nounds per year;  (b) CO — 211,2725 pounds per year;  (c) PMI (pPMZ, 5 — 5,18 pound per year;  (d) PMI (pPMZ, 5 — 5,18 pound per year;  (d) PMI (pPMZ, 5 — 5,18 pound per year;	For days when readiness testing occurs, a summary of operation, svents, operating data and associated monitoring records shall be included in the subsequent quarterly operation report (AQ-SCB).	Black Start Operation	As required	NRG			Add with Black Start, Amendment February 2019						Ameneded February 2019	Scott Seipel
COMM / OPS	AQ-47	In the event that total emissions from commissioning activities, readiness, testing for block start capability, and black start emergency operations, exceed (a)-16,283 pounds of NOx and/or (b) 15,759 pounds of POC during, any 12-month period that includes commissioning activities, the owner/operator shall submit additional offset credits for the excess emissions according to the procedures set forth in District Regulation 2-2-302.11 brough 302.4.	If facility operations require additional offset credits to be_ surrendered to the District, an identification of the specific offset credits surrendered, a summary of operation events, operating data and associated monitoring records shall be included in the subsequent quarterly operation report (AQ-SCS).	Black Start Commissioning	As Required	NRG			Add with Black Start Amendment February 2019						Ameneded February 2019	Scott Selpel
OPS	AQ-48	The project owner shall not exceed 50 hours per year per engine for reliability related testing on the diseal emergency generator and diseal fire pump engines.  (Basis: Title 17, California Code of Regulations, Section 93115, ATCM for Stationary CI Engines)	The project owner shall verify compliance with this Condition of Certification in each quarterly report required by COC AQ-SC8.	Quarterly	30 days after end of quarter	NRG			AQ-41 added with petition to amend approved 11/17/2014. Revised to AQ-48 with February 2019 Black Start Amendment						Ameneded February 2019	Scott Seipel
OPS	AQ-49	The project owner shall operate each emergency standby engine only for the following purposes: to mitigate emergency conditions, for emission testing, or for reliability related testing on the dissel emergency generator and design fire pump engines. (Basis: Title 17, California Code of Regulations, Section 93115, ATCM for Stationary CI Engine).	The project owner shall verify compliance with this Condition of Certification in each quarterly report required by COC AQ-SC8.	Quarterly	30 days after end of quarter	NRG			AQ-42 added with petition to amend approved 11/17/2014. Revised to AQ-49 with February 2019 Black Start Amendment						Ameneded February 2019	Scott Seipel
OPS	AQ-50	The project owner shall operate each emergency standby engine only when a non- resettable totalizing meter (with a minimum display capability of 9.999 houst) measures the hours of operation for the engine is installed, operated and properly maintained. (Basis: Title 17, California Code of Regulations, Section 93115, ATCM for Stationary CI Engines)	The project owner shall make the site available for inspection by representatives of the District, ARB and the Commission.	As Required	As Required	NRG			AQ-43 added with petition to amend approved 11/17/2014. Revised to AQ-50 with February 2019 Black Start Amendment						Ameneded February 2019	Scott Seipel
OPS	AQ-51	Records: The project owner shall maintain the following monthly record in a District-approved log for at least 36 morths from the date of entry (60 months in the facility has been issued at Tails Waipr Facility Review Pemil or a Synthesia Minor Operating Permis). Log entries shall be retained on-site, either at a central location or at the engine's bocation, and made immediately available to the District saff and CPM upon request.  a) Hours of operation for reliability testing, b) Hours of operation for reliability testing, c) Hours of operation for emission testing, d) For each emergency, the nature of the emergency condition. e) Full usage for each enginetic). (Basis: Title 17, California Code of Regulations, Section 93115, ATCM for Stationary C Engines).	The project owner shall make the site and records available for inspection by representatives of the District, ARB and the Commission.	As Required	As Required	NRG			AQ-44 added with petition to amend approved 11/17/2014. Revised to AQ-51 with February 2019 Black Start Amendment						Ameneded February 2019	Scott Seipel
OPS	AQ-52	If the emergency standby engine is located on school grounds or within 500 feet of any school ground, the following requirements shall apply. MLGS is NOT within 500 feet of any school grounds.	The project owner shall make the site and records available for inspection by representatives of the District, ARB and the Commission.	As Required	As Required	NRG			AQ-45 added with petition to amend approved 11/17/2014. Revised to AQ-52 with February 2019 Black Start Amendment						Ameneded February 2019	Scott Seipel
PC-1	<u>BIO-1</u>	Assign a Designated Biologist to the project. The DB must meet the specified qualifications. No site or related facility activities shall commence until an approved Designated Biologist is available to be on site. Aprier to condition specification if the DB needs to be replaced	Submit the resume of the proposed DB, with at least 3 references and contact information, to the (CPM) for approval.	At least 90 days prior to the start of any site (or related facilities) mobilization	11/17/10	GenOn	9/21/2010 Submission 002 Submission 006 &012&020 2/2/2012 Submittal 088	2010-1221 Returned 10/6/2010	Approved 10/20/2010 Addnti resumes submitted 2/2/2012 Approved addnti monitors 2/24/12		9/21/2010	CEC approval per CEC Blue sheet report dated 10-06-10 (on file) Additional Verifications per implied acceptance of MCR No.2 & MCR No. 14 & MCR No.18				Stephen L. Erickson
CONS	BIO-2	Ensure that the DB performs the specified 1, through 9, of the condition during any site (or related facilities) mobilization, ground disturbance, grading, construction, operation, and obsure exhibites. The DB may be assisted by the approved gradient of the relation of the remains the contact for the project owner and CPM.	Designated Biologist must maintain written records of the tasks described in condition and provide summaries for inclusion in the MCR.	Monthly	Include in MCR	BIOLOGIST					Monthly 10th Busness day of each month	Currently No noted issues with any Monthly report				Stephen L. Erickson
CONS	BIO-3	Construction/Operation Manager shall act on the advice of the Bit o resure conformance with the biological resources Conditions of Certification. If required by the DB, Construction/Operation Manager shall hait all activities in areas sections of the condition of the Designated Biologist shall follow the process 1, through 3 in the condition if construction is halted	Designated Biologist must notify the CPM immediately of any non- compliance activity or halt of any site mobilization, ground disturbance, grading, construction, and ops activities.	As Required	As required	BIOLOGIST										Stephen L. Erickson

7/21/2022 7 of 20

To CEC or Agency Approved by CEC

Sort Code	Cond. #	Description of Project Owner's Responsibilities	Verification/Action/Submittal Required by Project Owner	Timeframe	Date Due to CEC CPM	Lead Party	Date sent to CEC, CBO or agency	CEC Log # and Status	Comments	Date Submitted to GenOn	Date sent to CEC, CBO or agency2	Approved	СРМ	СВО	Other	Responsible Party
PC-1	<u>BIO-4a</u>	Develop and implement a CPM-approved Worker Environmental Awareness Program (WEAP) in which each of its employees, as well as employees of contractors and subcontractors who work on the project site or any related facilities during site mobilization, ground disturbance, grading, construction, operation, and closure are inhormed about sensitive biological resources associated with the project. The WEAP must have the specified 1: through 6: of the condition.	Provide to the CPM the proposed WEAP and all supporting written materials and electronic media prepared or reviewed by the DB and a resume of the person(s) administering the program.	60 days prior to the start of any site (or related facilities) mobilization	12/17/10	BIOLOGIST	10/26/2010 Submittal 009 Resubmit WEAP Handout 12/21/2010 Submittal 023 Submittal 029 Submittal 030 1/26/2011	2010-1490 2010 1790 12/3/2010	Additional Information Submitted 12/3/2010 WEAP handbook revised 1/24/2011 Submitted WEAP training video 1/26/2011 Approved (No Date Given)		10/26/10	2/4/2011 Verified MCR No.5 2/11/2011				Stephen L. Erickson
CONS	<u>BIO-4b</u>	Report the number of persons who have completed the training in the prior month and a running total of all persons who have completed the training to date.	Include a running total in MCR.	Monthly	Include in MCR	KIEWIT			Current as of MCR 24		Monthly 10th Busness day of each month	Currently No noted issues with any Monthly report				Raja Ponniah
PC-1	BIO-4c	Deliver copies of final CPM approved WEAP materials to site.	Submit two copies of the CPM approved materials.	At least 10 days prior to site or related facilities mobilization	2/5/11	BIOLOGIST	1-28-11 Submittal 030 Submittal 032	2010-1490	Additional Information Submitted 12/3/2010 Approved 1/11/2011 Additional copies sent per request of Ann Crisp 1/28/2011		10/26/2010	1/11/2011 Delivery to site Verified by Project delivery records submittal to CEC no approval required				Stephen L. Erickson
OPS	BIO-4d	Keep signed WEAP statements in project files.	During project operation, signed statements for active project operational personnel shall be kept on file for six months following the termination of an individual's employment.	As required	As required	NRG						Verified Monthly in MCR's in sections 2.05				Dan Leach
PC-1	BIO-5	Prepare the proposed BRMIMP (see BIO-6 for detailed requirements of the BRMIMP).	Submit two copies of the BRMIMP to the CEC CPM for review and approval and to USFWS/CDFG for review and comment	At least 60 days prior to site or related facilities mobilization	12/17/10	BIOLOGIST	10/13/2010 Submittal 006 Resub 11/18/2010 Submittal 014 & Submittal 020 Submittal 030	21010-1362 11/3/10 2010- 1679 11/18/2010	Additional Information Submitted 12/3/2010 Additional copy sent per request of Ann Crisp 1/28/2011 Approved (No Date Given)		10/13/10	2/4/2011 Verified MCR No.5 2/11/2011				Stephen L. Erickson
CONS	BIO-5b	Revise or supplement the BRMMP to reflect any BIO permit conditions received after the original BRMIMP is accepted.	Submit any bio permits not yet received when the BRMIMP is first submitted to the CPM and HTAC	Within 5 days of receipt	As required	BIOLOGIST	Submittal 020 Submittal 030					Verified Monthly in MCR's in sections 2.04 and 2.06				Stephen L. Erickson
CONS	<u>810-5c</u>	Any changes to the approved BRMIMP must also be approved by the CPM and submitted to the HTAC to ensure no conflicts exist.	Notify the CPM before implementing any modifications to the approved BRMMP	Within 5 days	As required	BIOLOGIST						Verified Monthly in MCR's in sections 2.04 and 2.06				Stephen L. Erickson
CONS	BIO-5d	Implementation of BRMIMP measures will be reported in the MCR by the DB.	Provide report for inclusion in MCR.	Monthly	Include in MCR	BIOLOGIST					Monthly 10th Busness day of each month	Currently No noted issues with any Monthly report				Dawn Owens
CONS	BIO-5e	Prepare a written construction closure report identifying which items of the BRMIMP have been completed, a summary of all modificactions to mitigation measures made during the project's site mobilization, ground disturbance, grading, and construction phases, and which mitigation and monitoring items are still outstanding.	Provide construction closure report to the CPM for review and approval.	Within 30 days after completion of construction	1/28/12	BIOLOGIST			Submittal #172		8/14/2013					Stephen L. Erickson
CONS	BIO-6a	Implement measures set forth in condition in a manner to avoid or minimize impacts to the local biological resources.	Provide report for inclusion in MCR.	Monthly	Include in MCR	BIOLOGIST					Monthly 10th Busness day of each month	Currently No noted issues with any Monthly report				Stephen L. Erickson
CONS	BIO-6b	Submit a written construction termination report identifying how bio mitigation measures have been completed.	Provide construction termination report to the CPM for review and approval. Provide additional copies to the CDFG and USFWS.	Within 30 days after completion of construction	1/28/12	BIOLOGIST			Submittal #172		8/14/2013					Stephen L. Erickson
PC-2	BIO-7	Conduct migratory bird pre-construction nest surveys as required by condition. If active nests are detected during the survey, the report shall include a mag or aerial photo identifying the location of the nest and shall depict the boundaries of the no-disturbance buffer zone around the nest.	Provide the CPM a letter-report describing the findings of the pre- construction nest surveys, including the time, date, and duration of the survey; identity and qualifications of the surveyor(s) and a list of species observed. Additional copies shall be provided to CDFG.	At least 10 days prior to site or related facilities mobilization	2/5/11	BIOLOGIST	3/8/2011 Submission 038 3/13/2012 Submission 041 5/21/2013 Submittal 105 7/13/12 Submittal 112		Approved, but ongoing review required. Request to remove hawk nest submitted 3/13/2012	3/8/2011	3/8/2011	3/28/2011				Stephen L. Erickson
OPS	<u>BIO-8</u>	Provide an annual Payment to Friends of San Pablo Bay. The First Annual Payment shall be at least equal to \$2,693.00 + \$20,000 payment of good faith	Provide written verification to the CPM, USFVS, and CDFG that first annual payment was made. Thereafter within 30 days of the each commencement anniversary date provide written verification of payment to parties above	30 days after the start of project operation	1/22/12	NRG	9/10/12 Submittal 124 Submittal 138			9/10/2012		Proof of payment submitted 9/10/2012 - No acceptance is required Email verification to C stora on 9/18/12				Dan Leach

7/21/2022 8 of 20

To CEC or Agency Approved by CEC

Sort Code	Cond. #	Description of Project Owner's Responsibilities	Verification/Action/Submittal Required by Project Owner	Timeframe	Date Due to CEC CPM	Lead Party	Date sent to CEC, CBO or agency	CEC Log # and Status	Comments	Date Submitted to GenOn	Date sent to CEC, CBO or agency2	Approved	СРМ	СВО	Other	Responsible Party
OPS	BIO-8 2013	Provide an annual Payment to Friends of San Pibblo Bay. The First Annual Payment shall be at least equal to \$2,693.00 + \$20,000 payment of good faith	Provide written verification to the CPM, USPWS, and CDFG that first annual payment was made. Thereafter within 30 days of the each commencement anniversary date provide written verification of payment to parties above	30 days after the COD anniversary	1/22/12	NRG						Proof of payment submitted 5/29/2014 - via Email to C stora on 7/15/13.				Dan Leach
OPS	BIO-8 2014	Provide an annual Payment to Friends of San Pibblo Bay. The First Annual Payment shall be at least equal to \$2,693.00 + \$20,000 payment of good faith	Provide written verification to the CPM, USFWS, and CDFG that first annual payment was made. Thereafter within 30 days of the each commencement anniversary date provide written verification of payment to parties above	30 days after the COD anniversary	5/31/14	NRG						Proof of payment submitted 5/30/2014 - via Email to C Remy- Obad on 9/16/16.				Dan Leach
OPS	<u>BIO-8 2015</u>	Provide an annual Payment to Friends of San Pablo Bay. The First Annual Payment shall be at least equal to \$2,693.00 + \$20,000 payment of good faith	Provide written verification to the CPM, USFWS, and CDFG that first annual payment was made. Thereafter within 30 days of the each commencement anniversary date provide written verification of payment to parties above	30 days after the COD anniversary	5/31/15	NRG						Proof of payment submitted 5/29/2015 - via Email to C Remy- Obad on 9/16/16.				Dan Leach
OPS	<u>BIO-8 2016</u>	Provide an annual Payment to Friends of San Pablo Bay. The First Annual Payment shall be at least equal to \$3,036 + \$20,000 payment of good faith	Provide written verification to the CPM, USFWS, and CDFG that first annual payment was made. Thereafter within 30 days of the each commencement anniversary date provide written verification of payment to parties above	30 days after the COD anniversary	5/31/16	NRG						Proof of payment submitted 5/31/2016 - via Email to C Remy- Obad on 8/11/16.				Dan Leach
OPS	BIO-8 2017	Provide an annual Payment to Friends of San Pablo Bay. The First Annual Payment shall be at least equal to \$3115 + \$20,000 payment of good faith	Provide written verification to the CPM, USFWS, and CDFG that first annual payment was made. Thereafter within 30 days of the each commencement anniversary date provide written verification of payment to parties above	30 days after the COD anniversary	5/31/17	NRG										Dan Leach
OPS	BIO-8 2018	Provide an annual Payment to Friends of San Pablo Bay. The First Annual Payment shall be at least equal to \$3.218 + \$20,000 payment of good faith	Provide written verification to the CPM, USFWS, and CDFG that first annual payment was made. Thereafter within 30 days of the each commencement anniversary date provide written verification of payment to parties above	30 days after the COD anniversary	5/31/18	NRG										Dan Leach
OPS	BIO-8 2019	Provide an annual Payment to Friends of San Pablo Bay. The Annual Payment shall be at least equal to \$3,311.00 (inflation adjusted)+\$20,000 payment of good faith.	Provide written verification to the CPM, USFWS, and CDFG that first annual payment was made. Thereafter within 30 days of the each commencement anniversary date provide written verification of payment to parties above	30 days after the COD anniversary	5/31/19	NRG										Dan Leach
OPS	<u>BIO-8 2020</u>	Provide an annual Payment to Friends of San Pablo Bay. The Annual Payment shall be at least equal to \$3,311.00 (inflation adjusted)+\$20,000 payment of good faith.	Provide written verification to the CPM, USFWS, and CDFG that first annual payment was made. Thereafter within 30 days of the each commencement anniversary date provide written verification of payment to parties above	30 days after the COD anniversary	5/31/20	NRG										Dan Leach
OPS	BIO-8 2021	Provide an annual Payment to Friends of San Pablo Bay. The Annual Payment shall be at least equal to \$3,311.00? (inflation adjusted)+ \$20,000 payment of good faith.	Provide written verification to the CPM, USFWS, and CDFG that first annual payment was made. Thereafter within 30 days of the each commencement arrivestary date provide written verification of payment to particle above.	30 days after the COD anniversary	5/31/21	NRG										Dan Leach
PC-2	CIV-1a	Submit design of the proposed drainage structures and the grading plan.	Submit documents to the CBO for review and approval.	At least 30 days prior to the start of site grading	2/23/11	KIEWIT	2/19/2011 to CEC and CBO Submittal 37		CBO comments 3/10/11 Approved 3/29/2011	2/19/2011	To the CBO 2/18/11	3/29/2011 Verified MCR No.7 4/16/2011				Kyle Stuckenholtz
PC-2	CIV-1b	Submit the erosion and sedimentation control plan.	Submit documents to the CBO for review and approval.	At least 30 days prior to the start of site grading	2/23/11	KIEWIT	2/19/2011 to CEC and CBO Submittal 37		Approved 3/28/2011	2/19/2011	To the CBO 2/18/11	3/28/2011 Verified MCR No.7 4/16/2011				Kyle Stuckenholtz
PC-2	CIV-1c	Submit the storm water pollution prevention plan (SWPPP).	Submit documents to the CBO for review and approval.	At least 30 days prior to the start of site grading	3/20/11	KIEWIT	2/19/2011 to CEC and CBO Submittal 37		CBO comments 3/10/11 Approved 3/28/2011	2/19/2011	To the CBO 3/2/11	3/28/2011 Verified MCR No.7 4/16/2011				Kyle Stuckenholtz
PC-2	CIV-1d	Submit related calculations and specifications, signed and stamped by the responsible civil engineer.	Submit documents to the CBO for review and approval.	At least 30 days prior to the start of site grading	2/23/11	KIEWIT	2/19/2011 to CEC and CBO Submittal 37		CBO comments 3/10/11 Approved 3/28/2011	2/19/2011	To the CBO 2/21/11	3/28/2011 Verified MCR No.7 4/16/2011				Kyle Stuckenholtz
PC-2	CIV-1e	Submit the soils, geotechnical, or foundation investigations reports required by the 2007 CBC.	Submit documents to the CBO for review and approval.	At least 30 days prior to the start of site grading	2/23/11	KIEWIT	2/19/2011 to CEC and CBO Submittal 037 Submittal 039		CBO comments 3/10/11 Approved 3/28/2011	2/19/2011	To the CBO 2/18/11	3/28/2011 Verified MCR No.7 4/16/2011				Reid Strain

7/21/2022 9 of 20

To CEC or Agency Approved by CEC

Sort Code	Cond. #	Description of Project Owner's Responsibilities	Verification/Action/Submitted Required by Project Owner	Timeframe	Date Due to CEC CPM	Lead Party	Date sent to CEC, CBO or agency	CEC Log # and Status	Comments	Date Submitted to GenOn	Date sent to CEC, CBO or agency2	Approved	СРМ	СВО	Other	Responsible Party
CONS	CIV-2	RE shall stop all earthwork and construction in the affected areas when the responsible soils, gester-hised, or chill engineer experienced and knowledgeable in the practice of soils engineering identifies unforeseen adverse ool or good; conditions. Submit modified plans, specifications and calculations to the CBO based on these new conditions. Obtain approval from the CBO before resurring earthwork and construction in affected area.	Notify the CPM within 24 hours when earthwork and construction are stopped as a result of unforeseen adverse geological conditions. Within 24 hours of the CBO's approval to resume earthwork and construction in the affected areas, provide to the CPM a copy of the CBO's approval.	Within 24 hours of construction halt due to geologic conditions	As required	KIEWIT										Gene Amrhein
CONS	CIV-3	Perform inspections in accordance with this condition (see codes referenced). If work is not being performed in accordance with approved plans, the discrepancies shall be reported immediately to the RC, GBO and CPM. EPC must prepare a written report detailing all discrepancies, non-compliance items, and proposed corrective action to the CBO/CPM.	RE shall transport to the CBO and CPM a NCR and the proposed corrective action for review and approval. Within 5 days of resolution, EPC must submit details of correction action to the CBO and CPM.	Within 5 days of discovery of any discrepancies	As required	KIEWIT	9/2/2011 Submittal 059 Submittal 059 Submittal 059 Submittal 069 (9/12/2011 Submittal 061 9/2/2011 Submittal 063 10/14/2011 Submittal 070 10/17/2011 Submittal 071 10/24/2011 Submittal 073 2/10/2012 Submittal 089a 2/17/1/2 Submittal 092		9/2/2011 Submitted NCT- 001, 9/13/2011 Submitted NCR-2,3,4 9/23/2011 Submitted VCR Submitted additional information to NCR 384 10/14/2011 Submitted additional information for NCR 2 10/17/2011 Addition information for NCR 5			All relavent NCR's are closed(Verified on NCR log) and submitted. No approvals are required from CEC				Gene Amrhein
CONS	CIV-4	After completion of finished grading and erosion and sedimentation control and drainage facilities, the Project Owner shall obtain the CBO's approval of the final "as-graded" grading plans and final "as-built" plans for the erosion and sedimentation control facilities.	Submit to the CBO for review and approval the final grading plans (including final changes) and the responsible civil engineer's signed statement that the installation of the facilities and all erosin control measures were completed in accordance with final approved plans.	Within 30 days of completion of work	1/28/12	KIEWIT			Submittal # 175		10/23/013					Kyle Stuckenholtz
PC-1	CUL-1a	Obtain the services of a Cultural Resources Specialist (CRS), and one or more atternate CRSs, if atternates are needed	Submit resumes to the CEC CPM for review and approval.	At least 30 days prior to start of ground disturbance	2/23/11	GenOn	9/29/2010 Submittal 003	2010-1261 returned 10/4/10	Approved 10/4/2010 Approved Karin Beck as ACRS 2/24/12		9/29/2010	CEC Acceptance resumes on10/5/2010 werfifed by email from J Caswell (On File) Additionally verified by implied acceptance of section 4.0 of MCR's No.2 No. 14 &MCR No.18				Stephen L. Erickson
CONS	CUL-1b	Submit the resume of the proposed new CRS to the CPM for review and approval. Also provide the new CRS with copies of the AFC, data responses, confidential reports, and maps and drawings showing the footprint of the power plant and all linear facilities.	Provide the required written documentation to the CPM.	At least 10 days prior to a termination or release of the CRS or within 10 days after the resignation of a CRS	As required	GenOn	9/20/12 Submittal 129		10/4/2010 Approval 10/12/2011 Approval of Ms. Karin Beck as an Alternate 2/14/2012		Revision submitted 9/20/2012	CEC Acceptance resumes on10/5/2010 verified by email from J Caswell (On File) Additionally verified by implied acceptance of section 4.0 of MCR's No.2 No. 14 &MCR No.19				Stephen L. Erickson
PC-1	CUL-1c	Provide a letter naming articipated CRMs for the project and stating that the identified CRMs meet the minimum qualifications for cultural resources monitoring required by this Condition.	Provide the required written documentation to the CPM.	At least 20 days prior to ground disturbance	3/5/11	GenOn	1077/2010 Submittal 004 3/30/2012 Submittal 042 8/31/11 9/1/32/01 11/14/2100 Submittal 075 11/30/2011 Submittal 079 2/8/12 Submittal 089 2/10/12 Submittal 090	10/12/2010	Approved 10/12/2010 Submitted Ms. Kathleen Kubal 8/31/2011 Submitted Mr. Jay Baker 9/13/2011Submitted Alexandra Greenwald 11/14/2011,Submitted Joseph Belk 11/30/2011 Approval 10/12/2011		10/7/2010	CEC Acceptance resumes on 10/5/2010 verified by email from J Caswell (On File) Additionally verified by implied acceptance of section 4.0 of MCR's No.2 No.14 &MCR No.20				Stephen L. Erickson
CONS	<u>CUL-1d</u>	Submit the resumes of the technical specialists to the CPM for review and approval.	Provide the required written documentation to the CPM.	At least 10 days prior to technical specialists beginning new tasks	As required	CULTURAL SPECIALIST	9/13/2011 Submittal 061 Approved by CEC 10/7/2011 Additional submittal 10/11/2011					CEC Acceptance resumes on 10/5/2010 verified by email from J Caswell (On File) Additionally verified by implied acceptance of section 4.0Verified MCR No.5 2/11/2011				Stephen L. Erickson
PC-1	CUL-1e	Confirm in writing to the CPM that the approved CRS will be available for onsite work and is prepared to implement cultural resources conditions.	Provide the required written documentation to the CPM.	At least 10 days prior to the start of ground disturbance	3/15/11	GenOn	10/7/2010 Submittal 004	2010-1261	Approved (No Date Given)		10/7/10	CEC Acceptance resumes on 10/5/2010 verified by email from J Caswell (On File) Additionally verified by implied acceptance of section 4.0/verified MCR No.5 2/11/2011				Stephen L. Erickson
PC-1	CUL-2a	Provide to the CRS, if the CRS has not previously worked on the project, copies of the AFC, data responses, confidential cultural resources reports, all supplements and the SA for the project. Also provide site maps and drawings for cultural resource planning activities.	Provide requested into to the CRS.	At least 30 days prior to the start of ground disturbance	2/23/11	GenOn	12/10/2010 Submittal 21	2010-1831	Approved (No Date Given)		12/10/10	2/4/2011 Verified MCR No.4				Stephen L. Erickson

7/21/2022 10 of 20

To CEC or Agency Approved by CEC

Sort Code	Cond.#	Description of Project Owner's Responsibilities	Verification/Action/Submittal Required by Project Owner	Timeframe	Date Due to CEC CPM	Lead Party	Date sent to CEC, CBO or agency	CEC Log # and Status	Comments	Date Submitted to GenOn	Date sent to CEC, CBO or agency2	Approved	СРМ	СВО	Other	Responsible Party
CONS	CUL-2b	Provide to the CRS and CPM a schedule of project activities for the following week, including the identification of area(s) where ground disturbance will occur during that week.	On a weekly basis during ground disturbance, a current schedule of anticipated project activity shall be provided to the CRS and CPM by letter, e-mail, or fax.	Weekly during construction	Weekly	KIEWIT			Current as of MCR 25			Verified by weekly Email notices				Raja Ponniah
PC-1	CUL-3a	Submit the Cultural Resources Monitoring and Mitigation Plan (CRMMP), as prepared by the CRS. (See condition for specific requirements.)	Submit the entire CRMMP to the CEC CPM for review and approval.	At least 30 days prior to ground disturbance	2/23/11	CULTURAL SPECIALIST	10/26/2010 Submittal 010 Revised 11/2/2010 Submittal 030	2010-1485 2010- 1566	Approved 1/11/2011		10/26/10	1/11/2011 Verified MCR No.5 2/11/2011				Stephen L. Erickson
PC-1	CUL-3b	Agree to pay curation fees for any materials collected as a result of the archaeological investigations (survey, testing, data recovery)	Provide the required written documentation to the CPM.	At least 30 days prior to ground disturbance	2/23/11	GenOn	10/26/2010 Submittal 007	2010-1485	Approved 1/11/2011		10/26/10	1/11/2011 Verified MCR No.5 2/11/2011				Stephen L. Erickson
CONS	CUL-4a	If any archaeological monitoring or data recovery activities are conducted during project construction, submit a final Cultural Resources Report (CRR).	Provide the required written documentation to the CPM for review and approval.	Within 90 days after completion of landscaping	3/28/12	CULTURAL SPECIALIST			Submittal # 173		9/4/2013					Stephen L. Erickson
CONS	CUL-4b	If cultural materials requiring curation were collected, provide to the CPM a copy of an agreementor other written commitment form.	Provide the required written documentation to the CPM.	Within 90 days after completion of	3/28/12	CULTURAL SPECIALIST			Confirmation email		9/4/2013					Stephen L. Erickson
CONS	CUL-4c	Provide documentation to the CPM confirming that copies of the final CRR have been provided to the SHPO, the CHRIS, the curating institution, if archaeological materials were collected, and to the Trible Chairpersons of any Native American groups requesting copies of project-related reports.	Provide the required written documentation to the CPM.	landscaping  Within 10 days after CPM approva of CRR	I CEC Dependant	CULTURAL SPECIALIST										Stephen L. Erickson
CONS	CUL-4d	If the project is suspended, submit a draft CRR to the CPM for review and approval.	Provide the required written documentation to the CPM for review and approval.	Within 30 days after requesting a suspension	As required	CULTURAL SPECIALIST			Project is not suspended			Nothing required at this time				Stephen L. Erickson
PC-1	CUL-Sa	The CRS shall prepare a WEAP that addresses all issues specified in Condition and provided training to all new workers within their first week of employment at the project site, laydown areas, and along the linear facilities routes.	Provide the draft text and graphics for the training program to the CPM for review and approval.	At least 20 days	2/23/11	CULTURAL SPECIALIST	10/26/2010 Submittal 007 Submittal 023 Submittal 029 Submittal 032 1/26/2011	2010-1362	Approved 12/10/2010 Submitted WEAP training Video 1/26/2010 Final version sent with the word DRAFT removed 1/28/2011		10/26/2010	12/10/2010 Approved by Email (on file) from J Caswell CEC				Stephen L. Erickson
CONS	CUL-5b	Provde the WEAP Training Acknowledgement forms of workers who have completed the training in the prior month and a running total of all persons who have completed training to date.	Include a running total in MCR.	Monthly	Include in MCR	KIEWIT					Monthly 10th Busness day of each month	Currently No noted issues with any Monthly report				Raja Ponniah
CONS	<u>CUL-6a</u>	Ensure that CRS, alternate CRS or CRMs monitor full time all ground disturbances at project site along the linear facilities routes, and laydown areas, roads, and other ancillary areas. And Ensure that the CRMs kee a daily log of any monitoring	As long as no cultural resources are found, Provide daily a statement that "no cultural resources over 50 years of age were discovered" to the CPM as an e-mail	Daily	Daily	CULTURAL SPECIALIST						Verified in Monthly reports in section 2.12. Requirement complete with suspension Approval received per teleconferance and verified by email 9.14.12				Stephen L. Erickson
CONS	CUL-6b	Submit monthly monitoring summary reports of cultural resources related monitoring, created by the CRS as required by the condition.	Include in each MCR a copy of the monthly summary report of cultural resources-related monitoring prepared by the CRS and attach any new DPR 523 A forms completed	Monthly	Include in MCR	CULTURAL SPECIALIST					Monthly 10th Busness day of each month	Currently No noted issues with any Monthly report				Dawn Owens
CONS	CUL-6c	Notify CEC prior to changing or eliminatinating monitoring.	Provide letter or email to CPM for review and approval detailing justification for changing or eliminating monitoring.	At least 24 hours prior to changing level	As required	CULTURAL SPECIALIST	9/10/12 Submittal 123		Notice given Submittal 123			Requirement complete with suspension Approval received per teleconferance and verified by email 9.14.12				Stephen L. Erickson
CONS	CUL-6d	A Native American monitor shall be obtained to monitor ground disturbance in areas and at depths, if any, where the CUL-1 generchaeological study identified the potential for buried prehistoric archaeological deposits and anywhere else that if Native American artifacts are encountered during ground disturbance.	Provide the required written documentation to the CPM.	No later than 30 days after discovery	As required	CULTURAL SPECIALIST			As Required in Monthly Reports included in section 2.12		As Required in Monthly Reports included in section 2.12	Requirement complete with suspension Approval received per teleconferance and verified by email 9.14.12				Stephen L. Erickson
CONS	CUL-6e	Submit any comments or information provided by Native Americans in response to the project owner's transmittals of information.	Provide the required written documentation to the CPM.	Within 15 days of receipt	As required	GenOn			As Required in Monthly Reports included in section 2.12		As Required in Monthly Reports included in section 2.12	Requirement complete with suspension Approval received per teleconferance and verified by email 9.14.12				Stephen L. Erickson
PC-1	<u>CUL-7a</u>	Grant authority to halt construction to the CRS, alternate CRS and the CRMs in the event previously unknown cultural resource sites or materials are encountered, or if known resources may be impacted in a previously unanticipated manner (discovery).	Provide the CPM and CRS with a letter confirming that the CRS, attemate CRS and CRMs have the authority to halt construction activities in the vicinity of a cultural resource discovery, and that the project owner shall ensure that the CRS notifies the CPM within 24 hours of a discovery, or by Monday morning if the cultural resources discovery occurs between 6:00 AM on Friday and 8:00 AM on Sunday morning.	At least 30 days prior to ground disturbance	2/23/11	GenOn	10/26/2010 Submittal 007	2010-1487	Approved 1/11/2011		10/26/10	1/11/11				Stephen L. Erickson
CONS	<u>CUL-7b</u>	Ensure the CRS notifies all Native American groups that expressed a desire to be notified in the event of a discovery and complete a DPR 523 forms as specified in the condition	Unless discovery is treated presciptibley, Submitt completed DPR 523 forms to CPM for review and approval	Within 24 hours of discovery (48 to notify Native American groups)	f As required	CULTURAL SPECIALIST			Nothing required at this time			Verified in Monthly reports in section 2.12. Requirement complete with suspension Approval received per teleconferance and verified by email 9.14.12				Stephen L. Erickson

7/21/2022 11 of 20

To CEC or Agency Approved by CEC

Sort Code	Cond. #	Description of Project Owner's Responsibilities	Verification/Action/Submittel Required by Project Owner	Timeframe	Date Due to CEC CPM	Lead Party	Date sent to CEC, CBO or agency	CEC Log # and Status	Comments	Date Submitted to GenOn	Date sent to CEC, CBO or agency2	Approved	СРМ	СВО	Other	Responsible Party
CONS	CUL-8	If soils must be acquired from a non commercial borrow site, the CRS shall survey the borrow site for cultural resources and record on DPR 523 forms and that are identified and convey the results and recommendation for further action to the CPM.	Notify the CRS and CPM as soon as it is known that non-commercial borrow stell will be used and provide documentation of previous archaeological surveys. If none available site must be surveyed 30 days before any soil borrow activates and submit the survey and recommendation to the CPM.	At least 30 days prior to and non commercial site borrow activities	As required	CULTURAL SPECIALIST			Nothing required at this time			Verified in Monthly reports in section 2.12. Requirement complete with suspension Approval received per teleconferance and verified by email 9.14.12				Stephen L. Erickson
CONS	ELEC-1	Prior to the start of any increment of electrical construction for electrical equipment and systems 480 vots and higher, with the exception of underground duct work and any physical layout drawings and related to code compliance and life safety, submit for CBO design review and approved the proposed final design, specifications and calculations.	Submit to the CBO for design review and approval the items listed in this condition	At least 30 days prior to start of construction of each increment of electrical construction	As required	KIEWIT			Nothing required at this time			Verified in Monthly reports in section 2.13.				Tharu Nadarajah
CONS	GEN-1	Design, construct, and inspect the project in accordance with the codes listed in the condition.	The project owner shall submit to the CPM and the CBO a statement of verification, signed by the responsible design engineer, attesting that all designs, construction, installation, and inspection requirements of the applicable LORS and the Energy Commission's decision have been met in the area of Lacility design. The project covers shall provide the CPM a copy of the certificate of occupancy within 30 days of receipt from the CBO.	Five (5) days prior to requesting the issuance of the certificate of occupancy	2/24/13	KIEWIT										Mike Rinehart
PC-2	GEN-2a	Furnish the CPM and the CBO with a schedule of facility design submittals, and master drawings and master specifications list. The master drawings and master specifications list shall contain a list of proposed submittal packages of designs, calculations, and specifications for under structures, systems, and equipment. The schedule shall contain the plasmed date of each submittal to the CBO Provide specific packages to the CPM upon request. Also piece and calculations for all construction work shall be submitted to the CBO for approval.	Submit to the CBO and to the CPM the schedule, and the master drawings and master specifications list of documents to be submitted to the CBO for review and approval.	At least 60 days prior to the start of rough grading	1/24/11	KIEWIT	11/19/2010 Submittal 016 1/4/11 to the CBO	2010-1726	Approved 12/15/2010	11/18/2010	11/19/2010	CEC Acceptance Per email from J Caswell on 12/15/10 (TN2010- 1726) Additionally Verified on MCR No. 4	Approved			Sarah Copeland
CONS	GEN-2b	Furnish the CPM and the CBO with an updated schedule of facility design submittals	Provide schedule updates in the monthly compliance report	Monthly	Include in MCR	KIEWIT					Monthly 10th Busness day of each month	Currently No noted issues with any Monthly report				Sarah Copeland
CONS	GEN-3	Make payments to the CBO for design review, plan check and construction inspections based upon a reasonable fee schedule to be negotiated between NCPA and the CBO.	Send copy of CBO's receipt of payment to CPM in next MCR indicating applicable fees have been paid.	Monthly	Include in MCR	GenOn					Monthly 10th Busness day of each month	Currently No noted issues with any Monthly report				Chuck Hicklin
PC-2	GEN-4	Assign a California registered architect, or a structural or civil engineer as the resident engineer (RE) in charge of the project.	Submit to the CBO for review and approval, the resume and registration number of the RE and any other delegated engineers assigned to the project. Notify the CPM of the CBO's approvals of the RE and other delegated engineer(s) within five days of the approval.	At least 30 days prior to start of rough grading	2/23/11	KIEWIT	12/3/2010; To CBO 1- 26-11 Submittal 019 Submittal 036	2010-1785	Approved (No Date Given)	11/19/10	12/3/10	2/4/2011 Verified on MCR No. 5 2/11/2011		2/4/2011		Gene Amrhein
PC-2	GEN-5	Assign at least one of each of the following California registered engineers to the project: a civil engineer; a solis, gootechnical, or civil engineer experienced and knowledgeable in the practice of sale engineering and an engineering pade and design engineer who is either a structural engineer or a civil engineer than the engineer trail completer and profession that design engineer with orienter and engineer trail completer and profession in the design of power plant structures and equipment supports; a mechanical engineer; and an electrical engineer.	Submit to the CBO for review and approval, resumes and registration numbers of the responsible engineers. Notify the CPM of the CBO's approvals of the responsible engineers within five days of the approval.	At least 30 days prior to start of rough grading	2/23/11	KIEWIT	To CBO 1/17/11 To CEC 2/16/2011 Submittal 036 6/28/2011 addral Submittal 052 Submittal 057		CBO Approved 2-16-11 CEC Approved 3/16/201 Submitted Tharu Nadaraj (Electrical) and Chad Enders (Civil) for approval 6/28/2011 Mr. Nadaraj and Mr. Enders resumes approved 8/12/11 Submitted Gen Amhein, Chad Enders and Shong Liu for Design Engineer 8/15/2011	11/30/10	1/17/11	2/16/2011 Verified through CBO Returns and MCR No.7 4/16/2011		2/16/2011		Jake Albers
CONS	<u>GEN-6</u>	Assign to the project, qualified and certified special inspector(s) who shall be responsible for the special inspections required by the 2007 CBC.	Submit to the CBO for review and approval, with a copy to the CPM, the name(e) and qualifications of the certified weld inspector(s), or other certified special inspector(s) assigned to the project	At least 15 days prior to start of an activity requiring special inspection	As required	KIEWIT	To CBO 2/2/11 Sent to CE 9/23/2011 Submittal 064 Submittal 065		CBO Approved 2-24-11 9/23/2011 Sent Quals to CEC for Jay Locatelli, Micah Ek, Jeffrey Brooks, Jason Burris, Ryan Doyel, and Laura Johnson. Also sent CBO approvals for Jahn Sasser, Stanley Silva, and Anselmo De Haro. CEC approval 10/5/11.		2/2/11	2/24/2011 Verified MCR No.7 4/16/2011		2/24/2011		Dennis Chambers
CONS	GEN-7	If any discrepancy in design and/or construction is discovered in any engineering work that has undergone CBO design review and approval; the project owner shall document the discrepancy and recommend required corrective actions.	Transmit a copy of the CBO's approval of any corrective action taken to resolve a discrepancy to the CPM in the next monthly compliance report. If any corrective action is disapproved, the project owner shall advise the CPM, within five days, of the reason for disapproval and the revised corrective action to obtain CBO's approval.	Monthly	Include in MCR	KIEWIT					Monthly 10th Busness day of each month	Currently No noted issues with any Monthly report				Gene Amrhein to communicate any CBO issues back to KC.
CONS	GEN-8	Obtain the CBO's final approval of all completed work that has undergone CBO design review and approval. Request the CBO to inspect the completed structure and review the submitted documents. Notify the CPM after obtaining the CBO's final approval. Retain one set of approved engineering plans, specifications, adcaudations (including all approved change) at the project site or at each accustation of the control of the project. Electronic copies of the approved plans, specifications, calculations, and marked-up as-builts shall be provided to the CBO for retention by the CPM.	Submit to the CBO, with a copy to the CPM, in the next monthly compliance report, (a) a written netice that the completed work is ready for final inspection, and (b) a signed statement that the work conforms to the final approved plans.	Within 15 days of completion of any work	As required Include in MCR	KIEWIT			Submittal as available in Monthly reports in Section 2.20			Currently No noted issues with any Monthly report				Raja Ponniah
PC-2	GEO-1	Specifically include in the Solis and Engineery Report, laboratory test data, associated geotechnical engineering analyses, and a thorough discussion of the potential for liquidaction and associated lateral spread, and dynamic composition. The report should also include recommendations for ground improvement and or foundation systems necessary to mitigate these potential geologic hazards, if present.	Include in the application for a grading permit a copy of the Soils Engineering Report which address the potential for liquefaction and associated latest pered; settlement due to compressible soils, dynamic compaction, and the possible presence of expansive clay soils, and a summary of how the results of the analysis were incorporated into the project foundation and grading plan design of review and comment by the Chief Building Official ( CBO)	At least 30 days prior to the start of grading	2/23/11	KIEWIT	2/19/2011 to CEC and CBO Submittal 037		Approved 3/28/2011	2/18/11	2/19/11	3/28/2011 CEC agrees that all HAZ submittals made to date have been approved excepting HAZ-8 per email verification 8/24/12				Raja Ponniah Randy Dixon

7/21/2022 12 of 20

Color Code Key: To CEC or Agency Pre-Const Approved by CEC

			1			ı	1	ı	1			,				
Sort Code	Cond. #	Description of Project Owner's Responsibilities	Verification/Action/Submittal Required by Project Owner	Timeframe	Date Due to CEC CPM	Lead Party	Date sent to CEC, CBO or agency	CEC Log # and Status	Comments	Date Submitted to GenOn	Date sent to CEC, CBO or agency2	Approved	СРМ	СВО	Other	Responsible Party
OPS	HAZ-1	Do not use any hazardous material in any quantity or strength not listed in Appendix B unless approved in advance by the CEC CPM.	Provide to the CPM, in the Annual Compliance Report, a list of hazardous materials contained at the facility.	Annually	Include in the ACR	NRG	6/25/13 Submittal 165 O&M HMBP to the CEC									David Frandsen
CONS	<u>HAZ-2</u>	Concurrently provide and updated Business Plan, and updated Spill Prevention Control, and Countermeasure Plan, and an updated Risk Management Plan to CCCHSD-HMP) and the CPM for review. Reflect all changes in doc and provide copies to CCCHSD-HMP, CCCFPD and the CPM	Provide a copy of the final updated Business Plan and Updated SPCC plan to CPM for approval. Provide the final RNP to CCHSD-HMP and the CCFPD for information and to the CPM for approval	At least 30 days prior to receiving any hazardous material on site	10/14/12	GenOn	7/11/12 Submittal 111 8/17/12 Submittal 118 9/17/12 Submittal 126		Draft RMP sent to the CEC on 7/11/2012 Updated construction SPCC and HMBP plans submitted to the CEC. 8/17/2012	9/17/12		Per teleconferance on 8/23/12 Kiewit plan is acceptable through construction CEC agrees that all HAZ submittals made to date have been approved excepting HAZ-8 per email verification 8/24/12			CCCHSD-HMP and CCCFPD	Diane Griffin
CONS	HAZ-3	Develop and implement a Salety Management Plan (SMP) for the delivery of aqueous ammonia and other liquid hazmat by tanker truck.	Submit the plan to the CPM for review and approval.	At least 30 days prior to delivery of any hazardous material to the facility	9/30/12	GenOn	10/9/2012 Submittal 131					CEC agrees that all HAZ submittals made to date have been approved excepting HAZ-8 per email verification 8/24/12				Tom Bertolini
CONS	<u>HAZ-4</u>	Design ammonia storage facility to either ASME Pressure Vessel Code and ANSI K61.6 or to API 620. Tanks shall be protected by a secondary containment basin capable of holding 125% of the storage volume	Submit final design drawings and specifications for the ammonia storage tank and secondary containment basin to the CPM for review and approval	At least 60 days prior to delivery of aqueous ammonia	8/31/11	GenOn - Tank Kiewit- Secondary containment	6/19/2012 Submittal 108 110					Verified as accepted per Email notice from CEC MS. C Stora on 9/4/2012				Jake Albers Dave Hammond
CONS	HAZ-5	Direct all vendors delivering aqueous ammonia to the site to use only tanker truck transport vehicles that meet or exceed the specifications of DOT Code MC-307.	Submit copies of notification letter to supply vendors indicating the transport vehicle specs to the CPM for review and approval.	At least 30 days prior to reciept of aqueous ammonia on site	10/1/12	GenOn	8/3/2012 Submittal 113					Verified as accepted per Email notice from CEC MS. C Stora on 9/4/2012				Tom Bertolini
CONS	<u>HAZ-6</u>	Direct all vendors delivering any hazardous material to the site to use only the route approved by the CPM. Obtain approval of the CPM if an alternate route is desired.	Submit copies of the required transportation route limitation direction to the CPM for review and approval.	At least 60 days prior to reciept of any hazardous material on site	9/1/13	GenOn	8/3/2012 Submittal 113					Verified as accepted per Email notice from CEC MS. C Stora on 9/4/2012				Tom Bertolini
PC-2	HAZ-7	Prepare a site-specific construction security plan for the construction phase which addresses the items in the Condition.	Notify the CPM that a site-specific construction security plan is available for review and approval.	At least 30 days prior to start of construction	4/1/13	KIEWIT	11/24/2010 Submittal 017	2010-1731	Approved (No Date Given)	11/30/10	11/24/10	2/4/2011 CEC agrees that all HAZ submittals made to date have been approved excepting HAZ-8 per email verification 8/24/12				Raja Ponniah
CONS	HAZ-8a	Prepare a site-specific security plan for the commissioning and operational phases which addresses all the items in the Condition.	Notify the CPM that a site-specific operations site security plan is available for review and approval.	At least 30 days prior to reciept of hazardous materials on site	10/1/12	GenOn	8/23/2012 Submittal 121 9/17/12 Submittal 126		Letter only due to security needs and FOI requests.		8/22/12	August 22 2012 letter submitted and plan is on file				Kirk Emmons
OPS	HAZ-8b	Include a statement that all current project employee and appropriate contractor background investigations have been performed, and that updated certification statements have been appended to the operations security plan. Also includes a statement that the operations security plan includes all current hazardous materials transport vendor certifications for security plans and employee background investigations.	Provide information for inclusion in annual compliance report.	Annually	Include in the ACR	NRG			Reports submitted annually.							Dan Leach
CONS	MECH-1a	MAJOR PIPING & PLUMBING SYSTEMS: Submit for CBO design review and approval the proposed final design, specifications and calculations for each plant major piping and plumbing system islend in the CBO approved master drawing and master specification list.	Submit to the CBO for design review and approval the final plans, specs, and calcs for each major plant piping and plumbing system listed in Facility Design Table 2: including a copy of the signed and stamped statement from the responsible mechanical engineer certifying compliance with LORS	At least 30 days prior to the start of any piping or plumbing construction	As required	KIEWIT					MCR	Approved in monthly installments included in Monthly reports under section 2.21				Jake Albers
CONS	MECH-1b	Upon completion of construction of any such major piping or plumbing system, the project owner shall request the CBO's inspection approval of that construction.	Provide the required written documentation to the CPM.	Monthly	Include in MCR	KIEWIT					Monthly 10th Busness day of each month	Currently No noted issues with any Monthly report				Raja Ponniah
CONS	MECH-2a	PRESSURE VESSELS: Submit for CBO design review and approval the proposed final design, specifications and calculations for each plant pressure vessel listed in the CBO approved master drawing and master specification list.	Submit to the CBO for design review and approval the final plans, specs, and cakes, including a copy of the signed and stamped statement from the responsible mechanical engineer certifying compliance with LORS	At least 30 days prior to start of onsite fabrication or installation of any pressure vessel	As required	KIEWIT					MCR	Approved in monthly installments included in Monthly reports under section 2.22			Cal-OSHA	Jake Albers
CONS	MECH-2b	Upon completion of construction of pressure vessels, the project owner shall request the CBO's inspection approval of that construction.	Provide the required written documentation to the CPM.	Monthly	Include in MCR	KIEWIT					Monthly 10th Busness day of each month	Currently No noted issues with any Monthly report				Raja Ponniah
CONS	MECH-3	HVAC SYSTEMS: Submit for CBO design review and approval the proposed final design, specifications and calculations for each HVAC system listed in the CBO approved master drawing and master specification list.	Submit the calcs, plans, and specs to the CBO, including a copy of the signed and stamped statement from the responsible mech engr certifying compliance with CBC and other applicable codes, with a copy of transmittal to CPM.	At least 30 days prior to start of construction of any HVAC or refrig system	As required	KIEWIT					MCR	Approved in monthly installments included in Monthly reports under section 2.22				Jake Albers

7/21/2022 13 of 20

To CEC or Agency Approved by CEC

Sort Code	Cond. #	Description of Project Owner's Responsibilities	Verification/Action/Submittel Required by Project Owner	Timeframe	Date Due to CEC CPM	Lead Party	Date sent to CEC, CBO or agency	CEC Log # and Status	Comments	Date Submitted to GenOn	Date sent to CEC, CBO or agency2	Approved	СРМ	СВО	Other	Responsible Party
PC-1	NOISE-1	Notify all residents within one mile of the site and one-half mile of the linear facilities, by mail or other effective means, of the commencement of project construction. Establish a telephone number for use by the public to report any undesirable notes conditions associated with the construction and operation of the project and include that telephone number in the above notice. The telephone number shall be peaded the project after undip construction in a manner visible to passessibly and maintained until project has been operational for one year.	Transmit to the CPM a statement, signed by the project owner's project manager, stating that the above notification has been performed and describing the method of that notification, verifying that the telephone number has been established and possed at the site, and giving that telephone number.	At least 15 days prior to the start of ground disturbance	3/10/11 3	GenOn	12/14/2010 Submittal 22	2010-1903	Approved (No Date Given)		12/14/10	2/4/2011 Verified as accepted in MCR MCR No.4 MCR 17 MCR No. 21				Stephen L. Erickson
CONS	NOISE-2	Throughout the construction and operation of the project, document, investigate, evaluate, and attempt to resolve all project-related noise complaints. Noise Complaint Resolution process will be used.	File a Noise Complaint Resolution Form with the City and the CPM documenting resolution of the compliant.	Within 5 days of receiving a noise compliant	As required	K&G	2/4/2011 Submittal 034		Received noise complaint 1/31/2011. Submited form to the CEC 2/4/2011							Raja Ponniah
PC-1	NOISE-3	Submit a noise control program and statement signed by project manager weifying that noise control program will be implemented throughout construction of the project. The noise control program must comply with applicable OSHA and Cal-OSHA standards.	Submit a noise control program and project manager's verification letter to the CEC CPM for review and approval.	At least 30 days prior to ground disturbance	2/23/11	KIEWIT	11/19/2010 Submittal 016 1/4/11 to the CBO	2010-1727	Approved 12/15/2010		11/19/2010	CEC acceptance per email (TN2010-1727) 12/15/2010 Also Verified as accepted MCR No.4				Raja Ponniah
СОММ	NOISE-4a	Project design will include noise mitigation measures to ensure that noise levels due to operation of the project alone will not exceed an hourly average of 54 dBA at or near LT-1 and 45 dBA at or near LT-2; No single piece of equipment shall be allowed to stand out as a source of noise that draws legitimate complaints.	Conduct a community noise survey at monitoring location LT-1, LT-2, or at a closer location acceptable to the CPM. This survey during the power plant's full-load operation shall also include measurement of one-third octave band sound pressure levels Conduct a survey of noise at monitoring locations.	Within 30 days of project's first achieving a sustained output of 85% or greater of rated capacity	1/22/12	KIEWIT	7/8/13 CEC Submittal 167									Jake Albers Jason Lockwood
СОММ	NOISE-4b	Submit a summary report of the survey to the CPM. Included in the survey report shall be a description of any additional mitigation measures necessary to achieve compliance with the above listed noise limit, and a schedule, subject to CPM approval, for implementing these measures. When these measures are in place, the project owner shall repeat the noise survey.	Submit required info to the CPM.	Within 15 days after completing noise survey	2/6/12	KIEWIT	7/8/13 CEC Submittal 167									Jake Albers Jason Lockwood
COMM	NOISE-5	Conduct an occupational noise survey to identify the noise hazardous areas in the facility when plant reaches 85% of rated capacity or greater	Prepare a report of the survey results and, if necessary, identify proposed mitigation measures that will be employed to comply with the applicable California and federal regulations.	Within 30 days after completing survey	2/21/12	KIEWIT	7/8/13 CEC Submittal 168									Doug King
PC-1	NOISE-6	Heavy equipment operation and noisy construction work relating to any project features, including pile driving, shall be restricted to the times defineated behavior, and unless a waiver has been issued by the City of Anticol for Telemative construction hour limitations (specified to be Monday through Saturday 6:00 a.m. to 7:00 p.m., and Sundays and holidays 9:00 a.m. to 5:00 p.m. Morgay through Fridgey 7:00 a.m. to 8:00 p.m. Westends and holidays: 9:00 a.m. to 5:00 p.m. Hall trucks and other engine-powered equipment shall be equipped with adequate multilars. Hall trucks shall be operated in accordance with posted speed limits. Truck engine exhaust brake use shall be limited to emergencies.	Transmit to the CPM a statement, signed by the project owner's project manager, acknowledging that the above restriction will be observed throughout the the constunct of the project. If waiver is issued by the ctyl it should be provided to the CPM for review and approval. also verified MCR No.4 MCR 17 MCR No. 21	Prior to Ground Distrubance	2/23/11	KIEWIT	11/19/2010 Submittal 016 5/5/2011 Submittal 047 5/19/2011 Submittal 049 12/29/2011 Submittal 083 April 27, 2012 Submittal 099	2010-1728	Approved 12/15/2010 4/22/2011 Submitted request for Walver for well drilling and foundation powrs. 5/13/2011 Submitted request for walver for well drilling in July and Aug. Submitted hours for 0700-2400 12/23/2011 Approved July 12/23/2011 Approved for request 4/27/2011. Approved 5/4/2012.		11/19/2010	Approved by CEC 12/15/10 by email from J Caswell (TN2010-1728) also 5/4/2012. with suspension Approval received per teleconferance and verified by email 9.14.12 Also verified MOR No.4 MCR 17 MCR No. 21				Raja Ponniah
PC-1	PAL-1a	Provide the CPM with the resume and qualifications of the Paleontological Resource Specialist (PRS) for review and approval.	Submit the resume, references, and statement of availability to the CPM for review and approval.	At least 60 days prior to ground disturbance	1/24/11	GenOn	9/29/2010 Submittal 003 4/22/2011	2010-1260 10/5/2010	Approved 9/30/2010 New Monitor Annette Correlius 8/12/2011 submitted resume for Teresa Butter.		9/29/2010	11/29/2010 Email acceptance from CEC (On File) Also Verified as accepted per Section 4.0 in MCR No.2 with suspension Approval received per teleconferance and verified by email 9.14.12				Stephen L. Erickson
PC-1	PAL-1b	Provide a letter with resumes naming anticipated monitors stating they meet mirnimum quals for monitoring.	Submit the requested info to the CPM .	At least 20 days prior to ground disturbance	3/5/11	GenOn	11/2/2010 Submittal 003 Submittal 010 Submittal 045 Submittal 056	2010-1565	Approved (No Date Given)		11/2/2010	acceptance from CEC (On File) also per section 4.0 MCR No.5 on 2/4/2011 & 2/11/2011 with suspension Approval received per				Stephen L. Erickson
PC-1	PAL-2	Provide to the PRS and the CPM, for approval, maps and drawings showing the footprint of the power plant, construction laydown areas and all related facilities.	Provide maps and drawings to the PRS and CEC CPM	At least 30 days prior to ground disturbance	2/23/11	GenOn	12/2/2010 Sumbittal 21		Approved (No Date Given)		12/2/2010	2/4/2011 Verified as accepted MCR No.5 2/11/2011 with suspension Approval received per teleconferance and verified by email 9.14.12				Stephen L. Erickson
PC-1	PAL-3	The PRS shall prepare and submit a Peleontdopical Resources Monitoring and Meligation Plan (PRMMP) to identify general and specific measures to minimize potential impacts to significant paleontological resources.	Provide the PRMMP to the CEC CPM, including an affidient of authorship by the PRS and acceptance of the PRMMP by the project owner evidenced by a signature.	At least 30 days prior to ground disturbance	2/23/11	PRS	11/4/2010 Submittal 011 Final 12/14/2010 Submittal 022	2010-1577	Ammended 7/26/10 Affidavl not required. Approved 12/21/2010		11/4/2010	CEC Acceptance by Email from J Caswell 11/29/2010 (On File) Additional Verification per acceptances of section 4.0 of MCR No. 3 with suspension Approval received per teleconferance and verified by email 9.14.12				Stephen L. Erickson

7/21/2022 14 of 20

To CEC or Agency Approved by CEC

Sort Code	Cond. #	Description of Project Owner's Responsibilities	Verification/Action/Submittel Required by Project Owner	Timeframe	Date Due to CEC CPM	Lead Party	Date sent to CEC, CBO or agency	CEC Log # and Status	Comments	Date Submitted to GenOn	Date sent to CEC, CBO or agency2	Approved	СРМ	СВО	Other	Responsible Party
PC-1	PAL-4	If deemed needed, the PRS shall prepare and conduct weekly CPM-approved training for all project managers, construction supervisors and workers who are involved with or operate ground disturbing equipment or tods.	Provide the WEAP materials to the CPM including: brochure, reporting procedures, script, and final video.	At least 30 days prior to ground disturbance	2/23/11	PRS	10/26/2010 Submittal 008 Submittal 023 Submittal 029 Submittal 032 1/26/2011	2010-1489	APPROVED ON GOING 11/29/2010 Submitted WEAP training video 11/26/2011 Unapproved with combination of all 3 ology sections into one booklet. 2/1/2011 Returned for uniformity reasons and a request to include section on local laws and ordinances. Approved 2/8/2011		10/26/2010	CEC Acceptance by Email from J Caswell 11/29/2010 (On File) Additionper acceptances of saction 4.0 of MCR No. 3 with suspension Approval received per teleconferance and verified by email 9.14.12				Stephen L. Erickson
CONS	PAL-5	Ensure that the PRS and PRM(s) monitor consistently with the PRMMP, all construction-related grading, excavation, trenching, and auguring in areas where potentially lossit-bearing materials have been identified.	Paleo monitors shall provide monthly summaries for inclusion in MCR.	Monthly	Include in MCR	PRS	8/9/12 Submittal 117		Letter Submitted 8/15/2012 requesting closure to monitoring due to age of fossils already recovered.		Monthly 10th Busness day of each month	Currently No noted issues with any Monthly report				Dawn Owens
CONS	PAL-6	Through the designated PRS, ensure that all components of the PRMMP are adequately performed (see list of activities included in Condition).	Maintain in compliance file copies of signed contracts or agreements with the designated PRS and other qualified research specialists. Maintain these files for a prictio of three years after compliction and approval of the CPM-approved PRR required bu PAL-07.	As required	As required	PRS						Verified as accepted per Email notice from CEC MS. C Stora on 9/4/2012				Stephen L. Erickson
CONS	PAL-7	Ensure preparation of a Paleontological Resources Report (PRR) by the designated PRS to be completed following completion of ground disturbing activities.	Submit the PRR under confidential cover to the CPM.	Within 90 days after completion of ground disturbing activities	3/28/12	PRS			Submittal # 174		9/4/2013					Stephen L. Erickson
PC-2	SOCIO-1	Pay the one-time statutory school development fee to the Antioch Unified School District as required by Education Code Section 17620	Provide the CPM proof of payment of the fee	At least 30 days prior to start of project construction	4/1/13	GenOn	2/4/2011 Submittal 034 2/2/2012 Submittal 087		Approved (No Paperwork Given) Submited additional payment 2/2/2012	2/4/2011	2/4/2011	2/9/2011 Verified MCR No.6 3/14/2011				Dawn Owens
PC-1	Soil & Water- 1a	Coordinate with the Water Board as necessary develop and implement a construction SWPPP	Submit to the CPM copies of all correspondence with the Water Control Board regarding the SWPPP within 10 days of receipt.	No later than 30 days prior to start of site mobilization	1/16/11	KIEWIT	1/5/2011 Submittal 025		Approved (No Date Given)		1/5/2011	2/4/2011 Verified MCR No.6 3/14/2011			RWQCB	Raja Ponniah
PC-1	Soil & Water- 1b	Develop and implement a Storm Water Pollution Prevention Plan (construction SWPPP) for the LEC site, laydown areas, and on-site linear facilities. Submit to the CPM a copy of the construction SWPPP. Info should include a copy of the Notice of Intent for Compliance with the General NPDES permit	Submit to the CPM a copy of the NOTICE OF INTENT FOR COMPLIANCE with the General NPDES permit.	No later than 60 days prior to site mobilization	12/17/10	KIEWIT	1/5/11		Approved (No Date Given)	12/1/2010	1/5/2011	2/4/2011 Verified MCR No.6 3/14/2011				Raja Ponniah
PC-1	Soil & Water- 2a	Obtain CPM approval for a site-specific Drainage, Erosion, and Sedimentation Control Plan (DESCP)	Submit a copy of the DESCP to the CPM along with evidence from Contra Costa County that the DESCP meets the requirements of Contra Costa Clean Water Program.	No later than 30 days prior to the start of site mobilization	1/16/11	KIEWIT	1/24/2011 Submittal 028	2011-0158	Approved (No Paperwork Given)	12/1/2010	1/24/2011	2/4/2011 Verified MCR No.6 3/14/2011			Contra Costa County	Raja Ponniah
PC-2	Soil & Water- 2b	Coordinate with Contra Costa County to ensure that the DESCP meets local requirements for a post-construction Storm Water Control Plan.	The DESCP shall meet local requirements for a post-construction Storm Water Control Plan.	No later than 30 days prior to the start of construction.	3/20/11	KIEWIT	2/19/2011 Submittal 37		Approved 3/28/2011	11/29/2010	2/19/2011	3/28/2011 Verified MCR No.7 4/16/2011			Contra Costa County	Raja Ponniah
CONS	Soil & Water- 2c	Monitor and Maintain effective drainage, erosion and sediment control measures during construction	Provide Analysis of effectiveness of drainage, erosion and sediment control measures and the results of monitoring and maintain activities in MCR	Monthly	Include in MCR	KIEWIT					Monthly 10th Busness day of each month	Currently No noted issues with any Monthly report				Raja Ponniah
CONS	Soil & Water- 3	If groundwater is encountered during construction or operation: comply with the requirements of the CVRWOCB Order NO. R5-2008-061 for Waste Discharge Requirements for Dewatering and Other Low threat Discharges to Surface Waters.	Submit a complete Notice of Intent (NOI) to obtain coverage under CYRWOCB Clater No. RS-2008-0051. Submit copies to the CPM of all correspondence between the project owner and the CYRWCCB regarding Order No. RS-2008-0081 within 10 days of its receipt or submittal.	Prior to any groundwater discharge or dewatering activities	As required	KIEWIT	11/9/2011 Submittal 074 11/23/2011 Submittal 077 1/5/2012 Submittal 084 5/10/12 Submittal 101		Provided NOI from RWB 11/9/2011. Addnl 11/23/2011		11/9/11, 11/23/11, 5/10/12	Verified as accepted per Email notice from CEC MS. C Stora on 9/4/2012			RWQCB	Raja Ponniah
CONS	Soil & Water- 4	Comply with the requirements of the General National Pollutant Discharge Elimination System (NPDES) Permit for Discharges of Storm Water Associated with Industrial Activity (WOO 97-03-DWO).	Develop andsubmit an Industrial SWPPP for the operation of the MLGS. Submit copies to the CPM of all correspondence between the project owner and the Central Valley Regional Water Quality Control Board regarding the industrial SWPPP within 10 days of its receipt or submittal.	Prior to commercial ops	12/23/11	GenOn	4/25/2013 Submittal 161								RWQCB	Diane Griffin Raja Ponniah
CONS	Soil & Water-5a	Provide 2 copies of the executed Waste Water Discharge Agreement with DDSD for the long term discharge of all watewater streams for the MLGS to DDSD wastewater treatment facilities. Shall specify Peek discharge rate of 118 gpm. Do not connect to City of Antioch's wastewater piptine along Wilbur Ave who the final agreement in place and submitted to CPM	Submit 2 copies of the of the executed agreement for the discharge of wastewater form the MLGS	No later than 60 days prior to connection the DDSD wastewater pipline	9/1/11	GenOn	3/12/2012 Submittal 094 3/20/2013 Submittal 154		Approved by CEC per email response	3/12/2012	3/12/2012 Submitted 2 copies of signed Permit on 3/20/2013	Verified as accepted per Email notice from CEC MS. C Stora on 9/4/2012				Dawn Owens

To CEC or Agency Approved by CEC

Sort Code	Cond. #	Description of Project Owner's Responsibilities	Verification/Action/Submittal Required by Project Owner	Timeframe	Date Due to CEC CPM	Lead Party	Date sent to CEC, CBO or agency	CEC Log # and Status	Comments	Date Submitted to GenOn	Date sent to CEC, CBO or agency2	Approved	СРМ	СВО	Other	Responsible Party
OPS	Soil & Water- 5b	During operation an monitoring reports provided to DDSD shall also be provided to the CPM.	Submit any wasterwater quality monitoring reports required by DDSD, and a full explanation of corrective actions taken if a violation occurs to the CPM in the annual compliance report	Annually	Include in the ACR	NRG			Reports submitted annually.							David Frandsen
OPS	Soil & Water 5c	Notify the CPM of any violations of discharge limits	Submit any notice of violations from DDSD to the CPM and fully explain the corrective actions taken in the annual compliance report	Within 10 days of receipt of violation	As required	NRG										David Frandsen
CONS	Soil & Water	Install and Maintain metering devices as part of the water supply and distribution system to monitor and record in gallons per the volume of ground water and potable water supplied to the MLGS.	Submit Evidence to the CPM that metering devices have been installed and are operational on groundwater wells, potable eater and recycled water (if applicable) pipelines serving the project.	At least 60 days prior to use of any water source for operation	9/30/11	KIEWIT	9/21/12 Submittal 130					Submittal evidentury only no approval required				Raja Ponniah
OPS	Soil & Water 6b	Monitor and track the water use by operating the water metering devices for the life of the project. Differentiate between groundwater, potable water, and recycled water. Water use should not exceed 50 AFY from any source	Provide (1)a report on the service testing and calibration of the metering devices, (2)a water use summary report which is based on and distinguished between groundwater, postable water and recycled water, (3) Copies of meter seconds for the City of Antioch documented the volume of potable water supplied over the provious year as specified (4) Encision groundwater sample laboratory test results (1 n years where ground water is used) (5) data or info describing the water conservation program w/ estimates of the annual water saved in the ACR	·	Include in the ACR	NRG			Reports submitted annually.							Dan Leach
CONS	Soil & Water 6c	Provide evidence to the CPM that the City has agreed to supply emergency backup water to the project in sufficient quantities to meet the projects needs at a flow rate comparable with the flow rate provide by one on site well	Submit to the CPM evidence that city water meters are installed and are operational. And proof that the City can deliver alternative water the site in the event of an emergency interruption at a flow rate of 420gpm	No later than 30 days prior to installing a connection to the City of Antioch potable water main	9/1/11	GenOn	9/29/2011 Submittal 067 Additional submittal 10/11/2011 Submittal 069		Provided copies of correspondence regarding supply of city water.			Verified as accepted per Email notice from CEC MS. C Stora on 9/4/2012				Dawn Owens
CONS	Soil & Water 6d	If Primary Alternative water source is approved by CPM to be City of Antioch Fresh Water Supply, (1)Pay fee equal to no more than \$1,000' AF of City of Antioch Water consumed annually, (2) A payment of \$15,000 shall be made to the city to offset water used during construction.	Provide evidence that brackish groundwater is environmentally undesirable or economical unsound. Provide proof that the initial water conservation fee of \$15,000 was paid to the city of Antioch.	Prior to site operations	4/1/13	GenOn	9/29/2011 Submittal 067		Provided evidence of \$15,000 payement to the city.	9/18/2012	Sent by Email to CEC PM C Strora 9/18	9/1912 Email confirmation to Dawn confirmation				Dawn Owens
OPS	Soil & Water 6e	If Primary Alternative water source ( City of Antioch Water) is being used in operation, Pay an annual fee of \$1,000' AF of City of Antioch Water consumed annually	Calculate the annual use payment at the rate of \$1,000/ AF of fresh water reported annual in in the ACR. Pay the amount confirmed by the CPM	No later than 60 days following the approval of the ACR	As required	NRG			Paid annually in May.							Dan Leach
CONS	STRUC-1a	Prior to the start of any increment of construction, submit to the CBO for design review and approval the proposed lateral force procedures for project structures and equipment identified in the CBO-approved master drawing and master specification list. Must include items within this condition	Construction of any structure or component shall not begin until the CBO has approved the lateral force procedures to be employed in designing that structure or component. Submit to the CBO the final design plans, specs and calcs with a copy of the transmittal letter to the CPM.	At least 60 days prior to start of any structure or	As required	KIEWIT						Verified as accepted per Email notice from CEC MS. C Stora on 9/4/2012				Reid Strain
CONS	STRUC-1b	Submit to the CPM a copy of a statement from the CBO that the proposed structural plans, specifications, and calculations have been approved and comply with the requirements set forth in applicable engineering LORS.	Submit required info to the CPM.	Monthly	Include in MCR	KIEWIT					Monthly 10th Busness day of each month	issues with any Monthly				Reid Strain
CONS	STRUC-2	Submit to the CBO the required number of sets of the documents related to work that has undergone CBO design review and approval related to concrete cylinder strength test reports and pour sign-off sheets, but torque and field weld inspection reports, and other reports covering structural activities requiring special inspections in accordance with CBC.	If discrepancies are found, within 5 days the Project Owner shall prepare and submit an NCR to the CBO with a copy of the transmittal letter to the CPM. Within 5 days of resolution, the Project Owner shall submit a copy of the correction action to the CBO and CPM. The CBO's approval of disapproval shall be submitted to the CPM within 15 delays.	As required	As required	KIEWIT						Verified by CBO approvals and documented in Monthly reports section 2.26				Dennis Chambers
CONS	STRUC-3	Submit to the CBO design changes to the final plans required by the CBC, including the revised drawings, specifications, calculations, and a complete description of, and supporting rationale for, the proposed changes, and shall give to the CBO prior notice of the intended filing.	Notify the CBO of the intended filing of design changes, and notify the CPM in the MCR of the CBO's approval of the revised plans.	Monthly	Include in MCR	KIEWIT			No inpending changes		Monthly 10th Busness day of each month	Currently No noted issues with any Monthly report				Sarah Copeland
CONS	STRUC-4	Tanks and vessels containing quantities of toxic or abardous major amounts specified in the 2007 CBC shall, at a minimum, be designed to comply with the requirements of that chapter.		At least 30 days prior to the start of installation of the tanks or vessels	As required	GenOn - Ammonia Tank KIEWIT - All Other						Verified by CBO approvals and documented in Monthly reports section 2.28				Jake Albers Dave Hammond
CONS	TLSN-1	Construct the proposed transmission line according to the requirements of California Public Utility Commission's GO-95, GO-52, GO-131-D. Title 8, and Group 2, High Voltage Electrical Salety Orders, Sections 2700 through 2974 of the California Code of Regulations, and Pacific Gas and Electric's EMF-reduction guidelines.	Submit to the CPM a letter signed by a CA registered EE affirming that the line will be constructed according to the requirements set forth in the Condition.	At least 30 days prior to starting construction of proposed new lines	4/1/12	KIEWIT	4/13/12 Submittal 097				4/13/2012	Verified as accepted per Email notice from CEC MS. C Stora on 9/4/2012				Luke Goss
CONS	TLSN-2	Every reasonable effort will be made to identify and correct, on a case-specific basis, any complaints of interference with radio or TV signals from operation of the proposed line and associated switchyard.	Submit to the CPM a letter signed by a CA registered EE affirming the project owners intention to comply with this requirment.	At least 30 days before starting operation of either line option	8/22/12	KIEWIT	8/21/2012 Submittal 120				8/21/2012	Verified as accepted per Email notice from CEC MS. C Stora on 9/4/2012				Luke Goss
CONS	TLSN-3	Use a qualified individual to measure the strengths of the electric and magnetic fields from the line at the points of maximum intensity along the proposed route. The measurements shall be made before and after energization according to ANSUIEEE standard procedures. These measurements shall be completed not later than six months after the start of operations.	File copies of the pre-and post-energization measurements with the CPM.	Within 60 days after completion of measurements	11/12/12	KIEWIT	7/12/13 CEC Submittal 169									Doug King
CONS	TLSN-4	Ensure that the rights-of-way of the proposed transmission line are kept free of combustible material, as required under the provisions of Section 422C of the Public Resources Code and Section 1250 of Title 14 of the California Code of Regulations.	Transmit to the CPM a letter affirming the intention to comply with this condition.	At least 30 days before the start of operations	8/24/2012 Submittal	GenOn	8/22/2012 Submittal 122				8/22/2012	Verified as accepted per Email notice from CEC MS. C Stora on 9/4/2012				Randy Dixon

7/21/2022 16 of 20

To CEC or Agency Approved by CEC

Sort Code	Cond. #	Description of Project Owner's Responsibilities	Verification/Action/Submittal Required by Project Owner	Timeframe	Date Due to CEC CPM	Lead Party	Date sent to CEC, CBO or agency	CEC Log # and Status	Comments	Date Submitted to GenOn	Date sent to CEC, CBO or agency2	Approved	СРМ	СВО	Other	Responsible Party
CONS	TLSN-5	Ensure that all permanent metallic objects within the right-of-way of the project- related lines are grounded according to industry standards regardless of ownership.	Transmit to the CPM a letter confirming compliance with this condition.	At least 30 days before lines are energized	8/22/12	KIEWIT	8/20/2012 Submittal 119				8/21/2012	Verified as accepted per Email notice from CEC MS. C Stora on 9/4/2012				Luke Goss
PC-1	TRANS-1	In coordination with Contra Costa County Public Works Department, develop and implement a construction traffic control plan to include the items specified within the condition	Provide CCCPW and the city of Artisch Engineering Department for review and comment the construction traffic control plan. Provide to the CPM the construction control plan and the CCPW and the Cxy of Antisch Engineering Departments comments for review and approval.	At least 60 days prior to the start of site mobilization	12/17/10	KIEWIT	11/18/2010 Submittal 015 1/5/2011 Submittal 024 Submittal 031 Submittal 033 1/31/2011	2010-1685 2011- 0219	Returned for addional Informatio 12/13/2010. Resubmitted 1/5/2011 Resubmitted additional information 1/31/2011 Resubmitted the plan in the CEC suggested format 2/1/2011	11/18/2010	11/18/2010	2/8/2011 Verified by Email from C Stora on 9/18/2012			Contra Costa County Public Works Department and City of Antioch Engineering Department	Raja Ponniah
PC-1	TRANS-2a	Prepare a mitigation plan for Wilbur Ave should it be damaged by project construction. Should ensure that if damage occurs it will be repaired to original condition. The plan include the condition specified items (Photographic/videotape evidence of pre construction condition is req)	Submit a mitigation plan focused on restoring the local identified roads to is pre-project condition to the City of Antioch for review and comment and to the CPM for Review and approval.	At least 90 days prior to the start of any site (or related facilities) mobilization	11/17/10	KIEWIT	11/18/2010 Submittal 015	2010-1686	Approved 2/4/2011 No Paperwork Given		11/18/2010	2/4/2011 Verified MCR No.6 3/14/2011			City of Antioch Engineering Department	Raja Ponniah
CONS	TRANS-2b	Restore any area of Wilbur Ave that were damaged during construction to their original condition.	Provide photo/ videotape documentation to the CCCPW and the City of Antioch Engineering Department and the CPM that any damaged areas have been restored.	Within 90 days following the completion of construction	3/28/12	KIEWIT	3/15/2013 Submittal 176								Contra Costa County Public Works Department and City of Antioch Engineering Department	Raja Ponniah
CONS	TSE-1	Provide the CPM and CBO with a schedule of transmission facility design submittals, a master drawing list, a master specifications list, and a major equipment and structure list as indicated in the condition.	Provide into to CBO and CPM.	At least 60 days prior to start of transmission line construction.	3/2/12	KIEWIT	10/21/2011 Submittal 082					Submittal requirement only no approvals requested, updates for schedule are provided in Monthly reports				Luke Goss
PC-2	<u>TSE-2</u>	Assign an electrical engineer and at least one of each of the following: a civil engineer, gottechnical engineer or a civil engineer experienced and knowledgeable in the practice of solid engineering; a design engineer who is either a structural engineer or a civil engineer and fully competent and proficient in the design of power plant structures and equipment supports, or a mechanical engineer.	Prior to the start of rough grading, the project owner shall submit to the CBO for review and approval, the names, qualifications, and registration numbers of all the responsible engineers assigned to the project. The project owner shall notify the CPM of the CBO's approvable of the engineers within five days of the approval. If the designated responsible engineer is subsequently reassigned or replaced, the project owner has five days in which to submit the name, qualifications, and registration number of the newly assigned engineer to the CBO for review and approval. The project PM of the CBO's approval of the new engineer within five days of the approval.	Prior to start of rough grading	2/23/11	KIEWIT	To CBO 1-27-11 To CEC 2/16/2011 Submittal 036 8/15/2011 Submittal 057 9/29/2011 Submittal 066	Verbality approved (C.H.)	CBO Approved 2-16-11 CEC Approved 3/16/2011 Submitted Reid Strain for Design Engineer and Richard Jacober for Electrical Engineer 8/16/2011 9/29/2011 submitted Daren Phelps as EE. CEC Approved 10/5/11.	11/30/10	1/27/2011	3/16/11		2/16/2011		Jake Albers
CONS	TSE-3	It any discrepancy in design and/or construction is discovered in any engineering work that has undergone CBO design review and approval, the project owner shall document the discrepancy and recommend corrective action. The discrepancy documentation shall become a controlled document and shall be submitted to the CBO for review and approval and refer to this condition of certification.	Submit a copy of the CBO's approval or disapproval of any corrective action taken to resolve a discrepancy to the CPM.	Within 15 days of receipt	As required	KIEWIT	3/2/12 Submittal 093				3/2/2012	Verified as accepted per Email notice from CEC MS. C Stora on 9/4/2012				Luke Goss
CONS	TSE-4	For the power plant switchyard, outlet line and termination, construction shall not begin until plans for that increment of construction have been approved by the CBO. These plans, together with design changes and design change notices, shall remain on the site for one year after completion of construction.	Submit to the CBO for review and approval the final design plans, specifications and calculations	Before the start of each increment of construction	As required	K&G	9/20/12 Submittal 127			9/20/2012	9/20/2002	Verified as accepted per Email notice from CEC MS. C Stora on 9/4/2012				Luke Goss
CONS	TSE-5a	Design, construct, and operate the proposed transmission facilities in conformance with all applicable LORS, and the requirements listed in the condition.	Submit to the CBO: a) Design drawings, specifications, and calculations conforming with CPUC General Order 95 or National Electric Safely Code (NESC); Title 6 three California Code and Regulations (Title 6); Articles 35, 36 and 37 of the High Voltage Electric Safely Orders, CA ISO standards, National Electric Code (NEC) and related industry standards, for the polestowers, foundations, anchor botts, conductors, grounding systems, and major switchyard equipment.	Prior to start to start of construction of the transmission facilities	5/1/12	KIEWIT	3/12/12				3/12/2012	Verified as accepted per Email notice from CEC MS. C Stora on 9/4/2012				Luke Goss
CONS	TSE-Sb	Provide electrical one-line diagrams signed and sealed by the registered professional electrical engineer in charge, a route map, and an engineering description of the equipment and configurations covered by requirements TSE-5 a) through (),	b) For each element of the transmission facilities identified above, the submittal package to the CBO shall contain the design criteria, a socusion of the calculation method(s), a sample calculation based on the calculation and calculation based on the calculation shall be calculated by the calculation of the calculation shall be calculated by the calculation of the calculation calculation of the calculation calculation of the calculation calculation to the transmission element(s) will conform with CPUC. General Order 65 or National Electric Safety Code (NESC): Tile 8 of the California Code and Regulations (Tile 8) articles 3,5 and 37 of the High Voltage Electric Safety Orders, California ISO standards, National Electric Code (NEC), and related industry standards;	Prior to start to start of construction of the transmission facilities	5/1/12	KIEWIT	9/20/12 Submittal 128			3/12/2012 9/20/2012	3/12/2012 9/20/2012	Verified as accepted per Email notice from CEC MS. C Stora on 9/4/2012				Luke Goss
CONS	TSE-5c	Provide the final Detailed Facility Study (DFS) including a description of facility upgrades, operational mitigation measures, and/or special protection system sequencing and timing if applicable.	c) Electrical one-line diagrams signed and sealed by the registered professional electrical engineer in charge, a route map, and an engineering description of the equipment and configurations covered by requirements ISE-5 a) through f);	Prior to start to start of construction of the transmission facilities	5/1/12	KIEWIT	3/12/12				3/12/2012	Verified By email from(CEC) C Stora on 9/4/12				Luke Goss
cons	TSE-5d	Provide the executed project owner and California ISO facility interconnection agreement.	d) The Special Protection System (SPS) sequencing and timing if applicable shall be provided concurrently to the CPM.	Prior to start to start of construction of the transmission facilities	5/1/12	GenOn	10/1/13		See email from CEC C Stora							Ashis Sengupta
CONS	<u>TSE-5e</u>	Provide evidence showing coordination with the affected agencies and utilities including but not limited to Western Area Power Administration and Lod Electric Utility.	A letter stating that the mitigation measures or projects selected by the transmission owners for each reliability criteria violation, for which the project is responsible, are acceptable.	Prior to start to start of construction of the transmission facilities	5/1/12	GenOn	10/1/13		See email from CEC C Stora							Ashis Sengupta

7/21/2022 17 of 20

To CEC or Agency Approved by CEC

Sort Code	Cond.#	Description of Project Owner's Responsibilities	Verification/Action/Submittal Required by Project Owner	Timeframe	Date Due to CEC CPM	Lead Party	Date sent to CEC, CBO or agency	CEC Log # and Status	Comments	Date Submitted to GenOn	Date sent to CEC, CBO or agency2	Approved	СРМ	СВО	Other	Responsible Party
CONS	TSE-5f	Inform the CPM and CBO of any impending changes which may not conform to the requirements of TSE-05 and request approval to implement such changes.	f) The final Phase II Interconnection Study, including a description of facility upgrades, operational mitigation measures, and/or special protection system sequencing and timing if applicable, and.	Prior to start to start of construction of the transmission facilities	5/1/12	GenOn	3/2/12			3/2/2012	3/2/2012	Verified as accepted per Email notice from CEC MS. C Stora on 9/4/2012				Chuck Hicklin
CONS	TSE-5g	Provide a copy of the executed LGIA signed by the California ISO and the Project Owner.	a) A copy of the executed LGIA signed by the California ISO and the project owner. Prior to this start or construction of ormodification of transmission facilities, the project owner shall inform the CBO and the CPM dary an included changes to the design that are different from the design previously submitted and approved and shall submit a detailed description of the proposed change and complete engineering, environmental, and economic rationals for the change to the CPM and CBO for review and approval.	Prior to start to start of construction of the transmission facilities	5/1/12	GenOn	3/2/12			3/2/2012	3/2/2012	Verified as accepted per Email notice from CEC MS. C Stora on 9/4/2012				Chuck Hicklin
CONS	TSE-5h	Inform the CPM and CBO of any impending changes which may not conform to the requirements of TSE-05 and request approval to implement such changes.	Inform the CBO and CPM of any impending changes.	Prior to start to start of construction of the transmission facilities	As required	KIEWIT			No inpending changes							Sarah Copeland
CONS	TSE-6	Provide notice to the Cal-ISO prior to synchronizing the facility with the California transmission system:	Provide notice to the Cal-ISO prior to synchronizing the facility with the California transmission system:	One week prior to initial synchronization w/ the grid	11/1/12	GenOn									Cal-ISO	Randy Willard
CONS	<u>TSE-7</u>	Inspect the transmission facilities during and after project construction, and for any subsequent CPM- and CBO-approved changes, to ensure conformance with CPUC General Order 95 or National Electric Safety Code (NESC): Tile 8 of the California Code and Regulations (Tile 8); Articles 35, 36 and 37 of the High Voltage Electric Safety Orders, California ISO standards, National Electric Code (NEC) and related industry standards.	Transmit to the CPM and CRD. "As built" regineering descriptor(s) and one-line drawings of the electrical portion of the liabilities signed and seale by the registered electrical engineer in charge; a statement verifying conformity with the standards set forth in Condition, "as built" engineering description of the mechanical, structural, and ovil portion of the transmission facilities signed and sealed by the registered engineer in charge or an acceptable elternative verification; and a summary of inspections of the completed transmission facilities, and destinctation of any nonconforming work and corrective actions taken, signed and sealed by the registered engineer in charge.	Within 60 days after first synchronization to the grid	1/20/13	KIEWIT			Submitted to Steve Erickson January 2013							Luke Goss / Raja Ponniah (inspection summary only)
CONS	VIS-1a	Develop a treatment plan for the surfaces of all project structures and buildings visible to the public as specified in the condition.	Submit the proposed treatment plan to the CPM for review and approval and simultaneously to the CCC or responsible jurisdiction for review and comment. Any modifications must be sent to the CPM for approval	At least 90 days prior to specifying the vendor the colors and finishes of the first structures or building that are surface treated during manufacturing	12/1/10	K&M	5/19/2011 Submittal 049 6/6/2011 Submittal 050		Submitted plan per Condition on 5/19/2011 Submitted Hard Copies to Dawn Owens for submission to the City and County on 5/19/2011. Based on comments from the CEC resubmitted on 6/8/2011. Verbal approval received on Vis-1 approval around 6/15/2011.						Contra Costa County	Jake Albers
CONS	VIS-1b	Treat the surfaces of all project structures and buildings visible to the public as specified in the condition.	Notify the CPM that the surface treatment of all listed structures and buildings has been completed and is ready for inspection and submit electronic color photographs taken from the same KOPs.	Prior to start of commerical operation	12/23/11	KIEWIT	Email from Christine Stora of the CEC dated 3/15/13 conditionally accepting the surface treatments.									Raja Ponniah
OPS	VIS-1c	Ensure proper treatment maintenance for the life of the project.	Provide a status report regarding surface treatment maintenance in the ACR which specifies the items in the condition	Annually	Include in the ACR	NRG			Reports submitted annually.							Dan Leach
CONS	VIS-2a	Develop a landscaping plan which would Provide landscaping that reduces the visibility of the power plant structures and complies with local policies and	Submit landscaping plan to the CPM for review and approval and simultaneously to CCC for review and comment.	At least 90 days	12/1/12	GenOn	2/25/13 Submittal 150								Contra Costa County	Stephen L. Erickson
CONS	VIS-2b	ordinances  Provide landscaping that reduces the visibility of the power plant structures and compiles with local policies and ordinances.	Simultaneously notify the CPM and CCC after the completion of the landscaping that the site is ready for inspection.	Within 7 days after completing landscaping	3/1/13	GenOn	Submitted 150		3/12/2014: DJH contacting Zion to make repairs prior to scheduling an inspection.						Contra Costa County	Stephen L. Erickson
OPS	VIS-2c	Maintain landscaping, including any needed irrigation and annual or semi annual debris removal for the life of the project	Report landscaping maintence activities, including replacement of dead of dying vegetation for the previous year of operation in the ACR	Annually	Include in the ACR	NRG			Reports submitted annually.							Dan Leach
CÓNS	VIS-3a	Design and install all permanent exterior lighting such that (a) lamps and reflectors are not visible from beyond the project site, including any off-site security buffer areas; (b) lighting does not cause excessive reflected glare; (c) direct lighting does not lituralized the inplit	Contact the CPM to discuss the documentation required in the lighting mitigation plan. The project owner shall not order any exterior lighting unt receiving CPM approval of the lighting mitigation plan.	any permanent exterior lighting	2/1/13	KIEWIT	3/26/2012 Submittal 096		The following participated on the call on 3/7/12: Scott Kennedy, Tharu Nadarajah, Greg Zullig, Kelly Zullig (all PKS), David Frandsen (GenOn), David Flores and Christine Stora (CEC) Drawing documentation to follow.		3/7/2012	3/7/2012 Verified in MCR No. 21				Tharu Nadarajah
CONS	VIS-3b	Prepare a lighting mitigation plan that includes the specific info set forth in the condition.	Submit to the CPM for review and approval and simultaneously to the Contra Costa County for review and comment a lighting mitigation plan.	At least 60 days prior to ordering any permanent exterior lighting	3/1/13	KIEWIT	3/26/2012 Submittal 096 4/16/12 Submittal 098				4/16/2012	5/3/2012 Verified in MCR No. 21			Contra Costa County	Tharu Nadarajah
CONS	VIS-3c	Notify the CPM that the permanent exterior lighting has been completed and is ready for inspection.	Set up an inspection appointment.	Prior to start of commercial operation	12/29/11	KIEWIT	David Flores of the CEC performed the inspection with Raja on 4/2/13									Raja Ponniah

Color Code Key: To CEC or Agency Pre-Const Approved by CEC

Sort Code	Cond. #	Description of Project Owner's Responsibilities	Verification/Action/Submittal Required by Project Owner	Timeframe	Date Due to CEC CPM	Lead Party	Date sent to CEC, CBO or agency	CEC Log # and Status	Comments	Date Submitted to GenOn	Date sent to CEC, CBO or agency2	Approved	СРМ	СВО	Other	Responsible Party
CONS	VIS-3d	Notify the CPM of any complaints re: lighting.	Submit a complaint resolution form to the CPM record each lighting complaint and document resolution of that complaint.	Within 48 hours after receiving a complaint	As required	KIEWIT- During Construction GenOn -			No Complaints							Raja Ponniah Randy Dixon
PC-1	WASTE-1a	Comply with BAACMD Regulation 11, rule 2 req for management and disposal of asbestos contain material removed during project demolition.	Provide to the CPM copies of the BAAQMD notification materials, acknowledgment letter and job number assigned by the BAAQMD for review and approval	No less than 10 day prior to commencement of project related demolition	1/7/11	K&G	1/24/2011 Submittal 028		Approved 1/31/2011 No Paperwork		1/24/2011	1/31/2011 Verified MCR No. 5 2/11/2011			BAAQMD	Raja Ponniah
CONS	WASTE-1b	Manage asbestos waste during demolition to comply with BAAQMD regulation 11, rule 2	Provide summary report(s) to the CPM on asbestos waste management via MCR to include items specified w/in the condition	Monthly	Include in MCR	K&G					Monthly 10th Busness day of each month	Currently No noted issues with any Monthly report			BAAQMD	Raja Ponniah
PC-1	WASTE-2	Complete a lead-based paint survey of all structures to be demolished and ensure that project related demolition debris contain lead based paint is properly managed and disposed of in accordance with all applicable LORS	Verification: At least 30 days prior to the start of project-related demolition, the project owner shall submit to the CPM for review and approval a copy of the lead-based paint survey conducted for the project site. The project manager shall also provide to the CPM a description of the procedures to be employed unifor demolition to ensure that feed-based paint debris and wastes are managed in accordance with all applicable LORS.	At least 30 days prior to the start of project-related demolition	1/16/11	GenOn	1/5/2011 Submittal 025	2011-0137	Approved 1/31/2011 No Paperwork		1/5/2011	1/31/2011 Verified in MCR No. 21				Kirk Emmons
PC-1	WASTE-3	Provide the resume of a Registered PE or Geologist, who shall be available for consultation during site characterization (if needed), excavation and grading activities.	Submit resume to CPM for approval. Provide to the CPM a copy of the contract with the approved professional Engineer/Geologist prior to start of project related demolition	At least 30 days prior to site mobilization	1/16/11	KIEWIT	11/24/2010 Submittal 017	2010-1730	Approved 1/18/2011	12/1/2010	11/24/2010	1/18/2011 Verified in MCR No. 21				Raja Ponniah
cons	WASTE-4	If potentially contaminated soil is identified during site characterization, excavation, or grading at either the proposed site or linear facilities, as evidenced by discoloration, odor, detection by handfied instruments, or other signs, the Professional Engineer or Professional Geologist shall inspect the site, determine the need for sampling to confirm the nature and extent of contamination, and provide a written report to the project owner, representatives of DTSC, and the CPM stating the recommended course of action.	Submit any final reports filed by the Professional Engineer or Professional Geologist to the CPM. Project owner must notify the CPM within 24 hours of any orders issued to halt construction.	Within 5 days of their receipt	As required	KIEWIT	4/15/2011 Submittal 046 4/26/2011 10/14/2011 11/12/2011 Submittal 078 12/14/2011 Submittal 081 4/2/71/2 Submittal 100 5/18/2012 Submittal 104 5/2/31/2 Submittal 106 5/2/5/2 Submittal 106 5/2/5/2 Submittal 106 5/2/5/2 Submittal 107 6/05/2012		Oily diri - East side Oily diri Middle of Power Block, 11/23/2011 addril oil on East Side. Dec. 14 DTSC correspondence	4/15/11, 4/26/11, 10/14/11, 11/23/11, 12/14/12, 5/18/12, 6/5/2012	4/15/11, 4/26/11, 10/14/11, 11/23/11, 12/14/11, 5/18/12, 6/5/2012	Verified as accepted per Email notice from CEC MS. C Stora on 9/4/2012				Gene Amrhein
PC-1	WASTE-5a	Comply with all applicable provisions of the city of Antioch's Construction and Demotition Debris Recycling Ordinance No. 1018-C-S., including preparation of a Construction and Demotition Debris Recycling Ordinance Weste Management Plan for all wastes generated during project demotition and construction activities.	At least 45 days prior to the start of project-related demolition, the project owner shall submit to the city a draft Construction and Demolition Debris Recycling Ordinance Waste Management Plan for review and comment. Submit to the CPM for review and approval the draft Waste Management Plan and any comments on the plan provided by the city	Not less than 15 days prior to the start of project- related demolition	4/16/13	KIEWIT	12/02/2010 Submittal 013 to City 12/03/2010 to CEC Resubmit to CEC 12/21/2010 Submittal 19 Submittal 023	2010-1784 2010-1927	Approved 1/31/2011 No Papenwork	11/18/2010	12/2/2010	1/31/2011 Verified MCR No.5 2/11/2011			City of Antioch Engineering Department	Raja Ponniah
CONS	WASTE-5b	Require all project contractors and subcontractors to adhere to the city's waste diversion requirements and provide to the project owner adequate documentation of the types and volumes of wastes generated, how the wastes were managed, and volumes of wastes diverted	Submit documentation to the city of Antioch, with copies to the CPM, demonstrating compliance with th diversion program requirements. The required documentation shall include a final completed Waste Management Plan (as set forth by the city ordinance) and all necessary receipts or records of measurement from entities receiving project wastes.	Not later than 30 days after completion of project construction	1/28/12	KIEWIT	Loaded recycle receipts to the City of Antioch FTP site on 6/26/2013, and set an email to Julie Haas-Wajdowicz asking for confirmation.		Submittal # 171		8/21/2013				City of Antioch Engineering Department	Raja Ponniah
CONS	WASTE-5c	Comply with all applicable provisions of the city of Antioch's Construction and Demolition Debris Recycling Ordinance No. 1018- C-S	Provide documentation to the CPM that the project has satisfactorily complied with the city of Antioch Ordinance No. 1018-C-S	Prior to start of project Operation	12/23/11	KIEWIT	Submittal 166 sent to CEC on 6/26/2013		Submittal # 171		8/21/2013					Raja Ponniah
PC-1	WASTE-6a	Obtain a hazardous waste generator identification number from the United States Environmental Protection Agency prior to generating any hazardous waste during construction.	Keep a copy of the identification number on file at the project site and provide the number to the CPM.	Prior to start of construction	5/1/13	K&M	11/16/2010 Submittal 013 Submittal 054	2010-1665	Approved 7/22/2011		11/16/2010	CEC Acceptance 11/18/2010by J Caswell Re- Verified By Email from C Stora on 9/18/12	Approved			Raja Ponniah
CONS	WASTE-6b	Obtain a hazardous waste generator identification number from the United States Environmental Protection Agency prior to generating any hazardous waste during operations.	Keep a copy of the identification number on file at the project site and provide the number to the CPM.	At least 30 days prior to commercial operation.	1/22/12	NRG	11/16/10		Approved 7/22/2011							Stephen L. Erickson Diane Griffin
СОММ	WASTE-7a	Prepare an Operation Waste Management Plan for all wastes generated during operation of the facility	Submit the plan to the CPM for review and approval. The plan shall contain, at a minimum the items in the condition, submit any required revisions to the CPM within 20 days of notification from the CPM that revisions are necessary.	No less than 30 days prior to the start of project operation	11/23/11	GenOn	Submittal 152 sent to the CEC on 3/2/13				3/2/2013				-	Diane Griffin
OPS	WASTE-7b	Update the Operation Waste Management Plan as necessary to address current waste generation and management practices.	Document in each ACR the actual volume of wastes generated and the waste management methods used during the year; provide a comparison of the actual waste generation and management methods used to those proposed in the original Operation Waste Management Plan	Annually	Include in the ACR	NRG			Reports submitted annually.							David Frandsen
OPS	WASTE-8	Ensure that all spills or releases of hazardous substances, hazardous materials, or hazardous waste are documented and cleaned up and that wastes generated from the release/spill are propenly managed and disposed of, in accordance with all applicable federal, state, and local requirements. Document management of all unauthorized releases and spills of hazardous substances, hazardous materials, or hazardous wastes that occur on the project property or related linear facilities as specified in the condition	Provided to the CPM unauthorized release/spill documentation	Within 30 days of the date the release was discovered.	As required	NRG										David Frandsen

7/21/2022 19 of 20

Color Code Key: To CEC or Agency Pre-Const Approved by CEC

										-						
Sort Code	Cond. #	Description of Project Owner's Responsibilities	Verification/Action/Submittal Required by Project Owner	Timeframe	Date Due to CEC CPM	Lead Party	Date sent to CEC, CBO or agency	CEC Log # and Status	Comments	Date Submitted to GenOn	Date sent to CEC, CBO or agency2	Approved	СРМ	СВО	Other	Responsible Party
OPS	WASTE-9	Notify the CPM of any impending waste management-related enforcement action by any local, state, or federal authority taken or proposed to be taken against the project tistelf, or against any waste hauler or disposal facility or treatment operator with which the owner contracts that may be related to management of project wastes	Notify the CPM in writing and provide a description and timeline for steps to be taken to address the action.	Within 10 days of becoming aware of an impending enforcement action	As required	NRG										David Frandsen
PC-1	WASTE-10	Ensure that the Marsh Landing Generating Station site is properly characterized so as to be able to identify hexardous wastes present at the project site. The project owner shall work closely with PGSE and Ensure that PGSE below any and all directives issued by the California EPA Department of Tools Substances Control (DTSC) to characterize, assess, and remediate the project site. No soil excavation or grading shall commence until the CPM gives approval	Provide the CPM for review and approval all project-related plans, results, and assessments provided by PG&E to DTSC and all obtainable project-related written correspondence between DTSC and PG&E	At least thirty (30) days prior to the start of any soil excavation or grading	2/23/11	GenOn	11/29/2010 Submittal 018 Submittal 024 Submittal 038 6/28/2011 Submittal 052 Submittal 053 Submittal 054	2010-1738 returned 12/3/2010 2011- 0144	Pending DTSC approval of plan letter. Additional correspondence provided 1/5/2011 (Not plan letter.) Approved 27/7/2010 Addintl sent 6/28/2011 Approved Corrective Measures Completion Report and Final Revision 7/27/2011		11/29/2010	2/7/2011 Verified MCR No.6 3/14/2011				Stephen L. Erickson
PC-2	WORKER SAFETY-1	Submit a copy of the Project Construction Safety and Health Program containing the following construction plans: PPE, Exposure Monitoring, IIPP,EAP, and FPP, provide a copy of a letter to the CPM from the CCF fire Protection District stating the fire department's comments on the Construction Fire Prevention Plan and Emergency Action Plan.	The Safety Program, PPE, IIPP, and Exposure Monitoring Program shall be submitted to the CEC CPM for review and approval; the EAP and FPP shall be submitted to the CCC Fire Protection District for review and comment prior to submittal to the CPM for approval.	At least 30 days prior to start of construction	4/1/13	KIEWIT	1/11/2011 Submittal 026	2011-0111	Approved (No Paperwork Given)	11/19/2010	1/11/2011	2/7/2011 Verified MCR No.6 3/14/2011			Contra Costa County Fire Protection District	Raja Ponniah
COMM	WORKER SAFETY-2	Prepare and submit an O&M Safety & Health Plan containing: an IIPP, EAP, HMMP, FPP, and PPE.	The Operations IIPP, EAP, PPE shall be submitted to the CEC CPM for review and comment; the EAP and FPP shall also be submitted to the CCC Fire Protection District for review and comment. Provide a copy of a letter to the CPM from the CCC Fire Protection District stating the fire department's comments on the Operations Fire Prevention Plan and Emergency Action Plan.	At least 30 days prior to first fire or commissioning	9/7/12	GenOn	10/9/12 Submittal 132 10/10/12 Submittal 133								Contra Costa County Fire Protection District	Margie Hansen Diane Griffin
PC-1	WORKER SAFETY-3a	Provide a site Construction Safety Supervisor (CSS) who, by way of training and/or experience, is knowledgeable of power plant construction activities and relevant laws, ordinances, regulations, and standards is capable of identifying workplace hazards relating to the construction activities; and has authority to take apoptopriate action to assure compliance and mitigate hazard	Submit to the CPM the name and contact information for the Construction Safety Supervisor (CSS). The contact information of any replacement CSS shall be submitted to the CPM within one business day.	At least 30 days prior to the start of construction	3/20/11	KIEWIT	11/18/2010 Submittal 13 Kiewit Submittal 015		CEC approval per email from J Caswell on 11/16/10		11/18/2010	2/4/2011 Verified MCR No.6 3/14/2011				Raja Ponniah
CONS	WORKER SAFETY-3b	The CSS shall prepare and submit a monthly safety inspection that includes the info specified in the verification language of the condition.	Submit required info to the CPM.	Monthly	Include in MCR	KIEWIT			CEC approval per email from J Caswell on 11/16/10		Monthly 10th Busness day of each month	Currently No noted issues with any Monthly report				Raja Ponniah
PC-2	WORKER SAFETY-4	Make payments to the CBO for the services of a Safety Monitor (in addition to the other services provided by the CBO). Safety monitor shall be responsible for verifying that the construction safety supervisor implements all required Cal/OSHA and CEC safety requirements.	Provide proof of agreement to fund the safety monitor services to the CPM for review and approval.	Prior to the start of construction	4/1/13	GenOn	1/31/2011 Submittal 031	2011-0220	Provided CBO letter confirming service were covered by GenOn 1/31/2011 Approved 4/2/2011	1/31/2011	1/21/2011	2/4/2011 Verified MCR No.6 3/14/2011				Chuck Hicklin
PC-1	WORKER SAFETY-5a	Ensure that a portable automatic external defibrillator (AED) is located on site during <u>demolition &amp; construction</u> , and shall implement a program to ensure that workers are properly trained in its use and that the equipment is properly maintained and functioning at all times.	Submit to the CPM proof that a portable automatic external defibrillator (AED) exists on site and a copy of the training and maintenance program for review and approval.	At least 30 days prior to the start of construction	12/2/10	KIEWIT	11/24/2010 Submittal 013 and 017 Kiewit		CEC approval per email from J Caswell on 11/16/10	11/30/2010	11/24/2010	2/4/2011 Verified MCR No.6 3/14/2011				Raja Ponniah
CONS	WORKER SAFETY-8	The project owner shall submit the fire protection drawings and specifications for the Battery Energy Storage System (BESS) to the Contra Costa County Fire Protection. District for review and comment, and to the Delegate Chief Building Official (DCBO) for plan check and inspection, and to the CPM for review and approval.	Verification: At least sixty (60) days prior to the start of construction of the BESS project, the project owner shall provide the complete set of BESS fire protection drawings and specifications to the Contra Costa County fire Protection District for review and comment, and to the DESO for prish nether approval and construction inspection, and to the CPM for review and approval.	Prior to the start of construction		KIEWIT									Ameneded February 2019	

7/21/2022 20 of 20