DOCKETED				
Docket Number:	17-MISC-01			
Project Title:	California Offshore Renewable Energy			
TN #:	243115			
Document Title:	Presentation - Workshop for AB 525 Wind Energy Goals			
Description:	<ul> <li>Presentation on Offshore Wind Energy Development off the</li> <li>California Coast: Maximum Feasible Capacity and Megawatt</li> <li>Planning Goals for 2030 and 2045</li> </ul>			
Filer:	susan fleming			
Organization:	California Energy Commission			
Submitter Role:	Commission Staff			
Submission Date:	5/17/2022 3:28:28 PM			
Docketed Date:	5/17/2022			



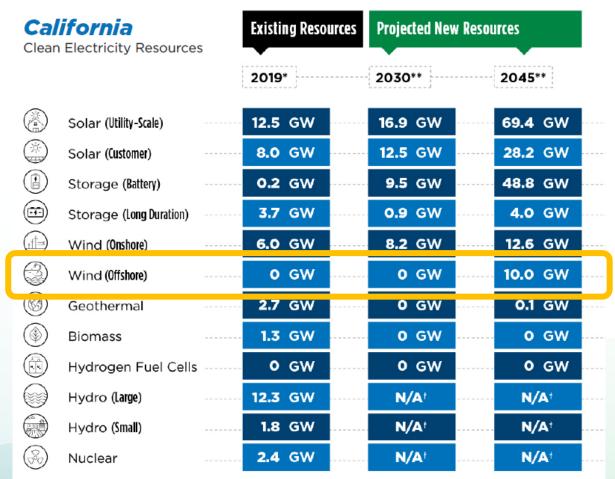
### Offshore Wind Energy Development off the California Coast: Maximum Feasible Capacity and Megawatt Planning Goals for 2030 and 2045

Presenter: Rhetta deMesa, Siting, Transmission and Environmental Protection Division Date: May 18, 2022

# California's Climate and Clean Energy Policies

Offshore wind energy can advance California's progress toward its statutory renewable energy and climate mandates.

- Raise GHG emissions reduction targets to 40% below 1990 levels by 2030 (SB 32, 2016)
- Require all retail electricity to come from eligible renewable energy resources and zero-carbon resources by 2045 (SB 100, 2018)
- Increase the 2030 Renewables Portfolio Standard goal to 60% (SB 100, 2018)





- Advance climate and energy goals
- Diversify energy portfolio
- Realize environmental, economic, and workforce development benefits
- Contribute to grid reliability
- Advance workforce training opportunities
- Ensure protection of coastal and marine ecosystems
- Consider impacts to ocean users & communities.



# **Assembly Bill 525 Strategic Plan Priorities**

- Emphasize near-term actions to accommodate jobs and economic development
- Strive for compatibility with harbor tenants and ocean users
- Ensure benefits compliment other local industries
- Improve port infrastructure to support land-based work for local workforce
- Consult with labor organizations and apprenticeship programs.



# **Assembly Bill 525 Strategic Plan Timeline**

### June 1, 2022

Evaluate and quantify maximum feasible capacity and establish megawatt planning goals for 2030 and 2045

### December 31, 2022

 Complete and submit a preliminary assessment of economic benefits as they relate to seaport investments and workforce development needs
 Complete and submit a permitting roadmap

### June 30, 2023

Develop a strategic plan for offshore wind off the California coast in federal waters

### **Strategic Plan Chapters:**

- 1. Identification of sea space
- 2. Economic and workforce development and identification of port space and infrastructure
- 3. Transmission planning
- 4. Permitting
- 5. Potential impacts on coastal resources, fisheries, Native American and Indigenous peoples, and national defense, and strategies for addressing them



## **Offshore Wind Technology Overview**

#### Spar-Buoy

- Cylindrical vertical platform with large draft
- Improved stability from ballast in lower part of platform
- Deep draft can limit port access

#### Catenary

Commonly used with spar, semi-submersible, barge platforms
Line forms a characteristic "S" shape between the platform and seafloor
Each line segmented into light synthetic rope and heavy chain
Line 3-5 times water depth resulting in largest physical footprint
Installation relatively simple

#### Anchor point

#### Drag-embedded

- Function similar to boating anchors
- Require cohesive sandy sediment with adequate soil layering and depth, no bedrock
   Simple to install and remove

### **Tension Leg Platform (TLP)**

Tension in mooring lines and submerged buoyancy tank results in high stability
High vertical loads due to tension

- Instability during assembly

### Taut - leg

- Commonly used with TLP
   Lines pretensioned until taut and terminate at an angle with the seabed
   Tension results in large amount of force acting on anchors from wave action
- Synthetic or wire ropes with higher elasticity required

### Piled (or drilled and grouted)

- Permanently piled or drilled and grouted into seabed
- Require cohesive sediment without rocks
- or boulders at the installation site
- High vertical load capacity and siting precision
- More complex installation compared to other anchor types

### Semi-Submersible

Combines elements of other technologies
Distributes buoyancy widely at the surface to achieve high stability
Wider subsea platform results in higher exposure to wind and sea conditions

### Semi-taut

- Most commonly used on semi-submersible platforms
  Compromise between catenary and taut leg in relation to stability and forcing
- Requires synthetic fibers, chains, or wire moorings
   Intermediate benthic footprint



#### Suction caisson

- Embedded into seabed by negative
- pressure
- Require equal depth of
- non-consolidated clay and/or sands - Technology and installation well understood from oil and gas

### Gravity anchor

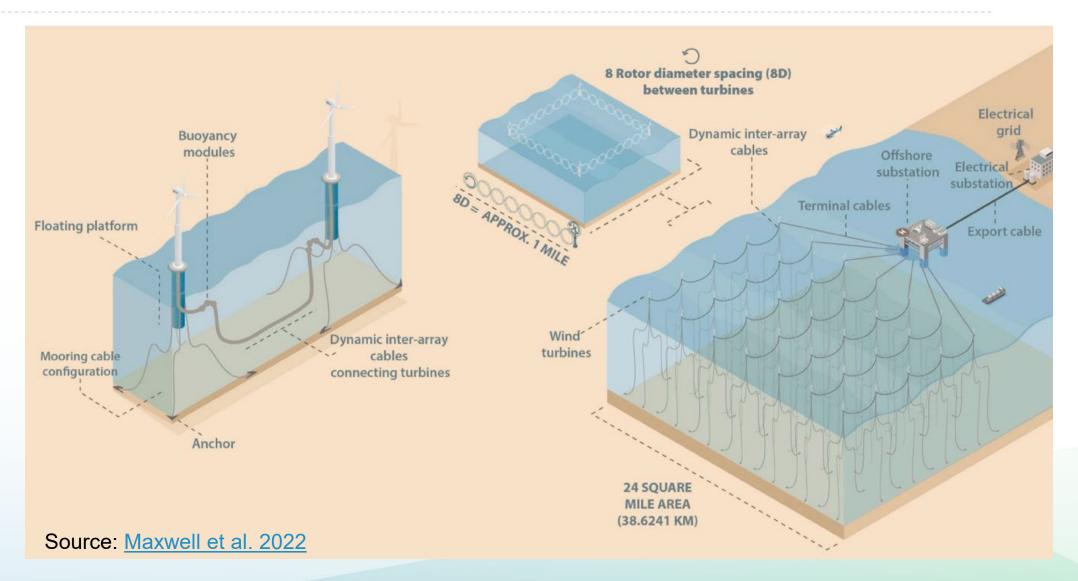
- Deadweight anchor
- Suitable for rocky or sandy soils
- with high bearing capcity
- Can be reused or repurposed

installation

- May not require a crane for

Source: Maxwell et al. 2022

# Example of a Floating Offshore Wind Energy Development





## June 1, 2022, Requirement

- Evaluate and quantify the maximum feasible capacity of offshore wind to achieve reliability, ratepayer, employment, and decarbonization benefits
- Establish megawatt offshore wind planning goals for 2030 and 2045

# **Defining Maximum Feasible Capacity**

• CEC's governing regulations define "feasible" as:

"Capable of being accomplished in a successful manner within a reasonable period of time, taking into account economic, environmental, legal, social, and technological factors."

• Totality of the AB 525 legislative findings.



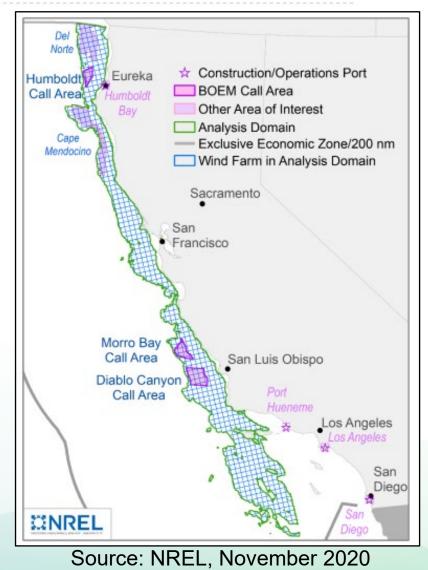
## Achieving Reliability, Ratepayer, Employment, and Decarbonization Benefits

Reliability	<ul> <li>Complementary generation profile to other renewables</li> <li>Variability a potential challenge to grid integration</li> <li>Considerations from CPUC's Integrated Resource Plan (IRP)</li> </ul>
Ratepayer	<ul> <li>A projected 44% decline in levelized cost of energy, on average, due to technology innovation, economies of scale, and industry learnings</li> <li>Considerations from CPUC's IRP and the California Independent System Operator's 2021-2022 Transmission Planning Process</li> </ul>
Employment	<ul> <li>Increased in-state manufacturing substantially increases employment and economic benefits</li> <li>Industry recommendation that 8 gigawatts over the next 10-years likely to encourage investments in manufacturing and supply chain</li> </ul>
Decarbonization	<ul> <li>Expands the diversity of the renewable energy portfolio</li> <li>Potential reduction of need for gas-fired power plants in evening hours</li> <li>Considerations from SB 100 and CPUC's IRP</li> </ul>

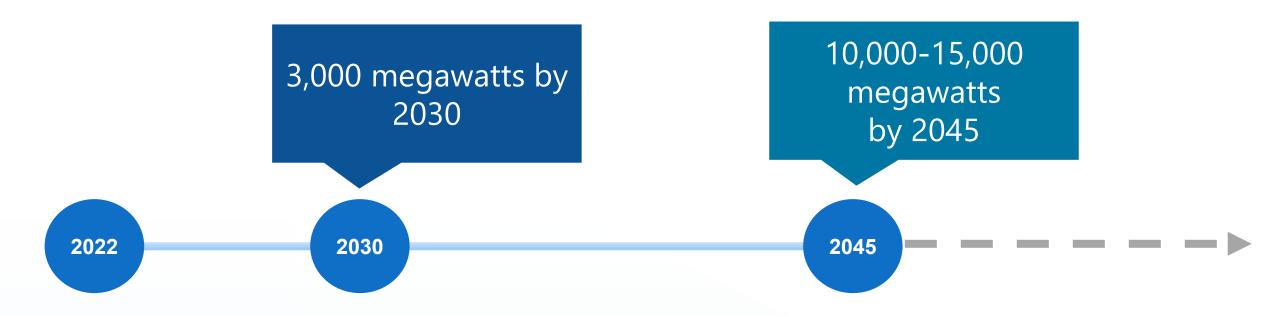


## **Maximum Feasible Capacity Report Findings**

- References 21,800 megawatts (21.8 GW) of technically feasible offshore wind potential
- Does not represent the quantification of maximum feasible capacity for offshore wind; it is the total capacity that has been studied in existing reports
- Sets a reference point for AB 525 strategic plan evaluations of:
  - Sea space
  - Impacts
  - Transmission
  - Waterfront facilities and port infrastructure
  - Workforce and supply chain







Preliminary planning goals do not fully account for impacts on coastal resources and ocean users.

## Required Factors for Establishing Megawatt Offshore Wind Planning Goals

- 1. Findings from the Joint Agency 2021 SB100 Report
- 2. Need to initiate long-term transmission and infrastructure planning
- 3. Need for renewable energy to accommodate California's shifting peak load
- 4. Generation profile of offshore wind off the coast of California
- 5. Potential impacts on coastal resources, fisheries, Native American and Indigenous peoples, and national defense and strategies to address them
- 6. Potential to attract supply chain manufacturing for components in the Pacific region
- 7. Need for economies of scale to reduce costs of floating offshore wind
- 8. NREL finding that California has 200 GW of offshore wind technical power potential
- 9. Need to develop skilled and trained offshore wind workforce
- 10. Availability of federal tax incentives
- 11. Opportunity for California to participate in federal offshore wind megawatt goals
- 12. Executive actions from the Governor

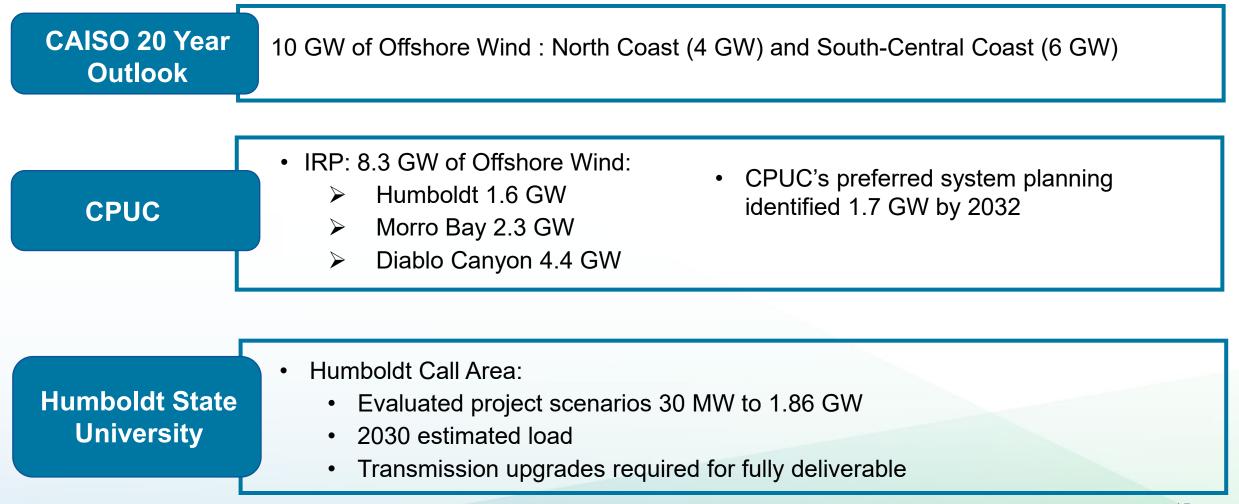
# 1. Findings from the 2021 Joint Agency SB 100 Report

## Key Findings:

- Includes 10 GW of OSW in 2045
- Need for sustained record setting build rates of new renewable and zero-carbon resources
- Diversifying resource portfolio could save \$1 billion in total resource cost
- Additional work is needed to understand the potential of emerging technologies including offshore wind

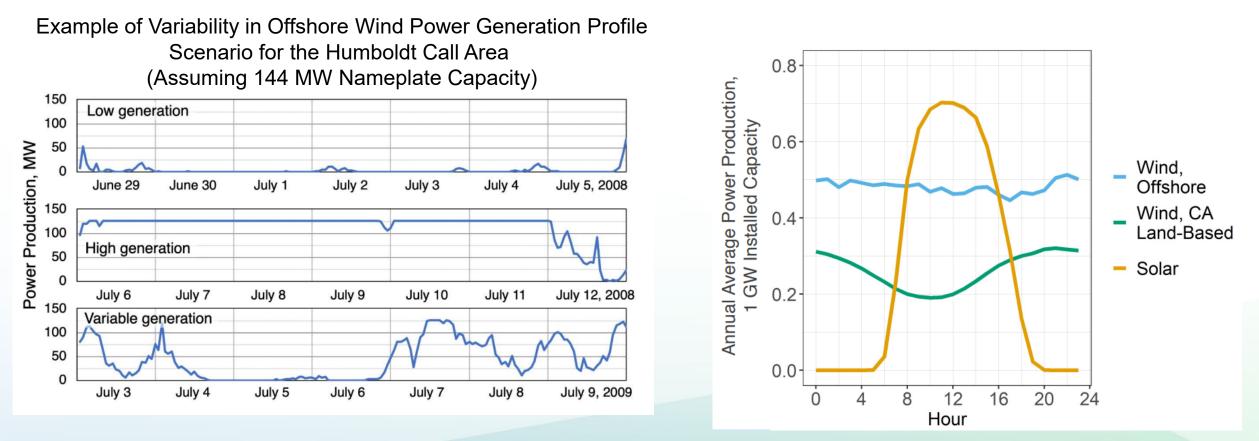
<b>California</b> Clean Electricity Resources			Existing Resources			Projected New Resources			
			2019	*		2030**		2045**	
	Solar (Utility-Scale)		12.5	GW		<b>16.9</b> GW		<b>69.4</b> GW	
	Solar (Customer)		8.0	GW		12.5 GW		28.2 GW	
Ì	Storage (Battery)		0.2	GW		<b>9.5</b> GW		48.8 GW	
	Storage (Long Duration)		3.7	GW		<b>0.9</b> GW		<b>4.0</b> GW	
	Wind ( <b>Onshore</b> )		6.0	GW		8.2 GW		12.6 GW	
٢	Wind (Offshore)		0	GW		<b>0</b> GW		10.0 GW	
(S)	Geothermal		2.7	GW		<b>0</b> GW		0.1 GW	
٢	Biomass		1.3	GW		<b>0</b> GW		<b>o</b> gw	
	Hydrogen Fuel Cells		0	GW		<b>0</b> GW		<b>0</b> GW	
$\bigcirc$	Hydro (Large)		12.3	GW		N/A <sup>†</sup>		<b>N/A</b> †	
	Hydro (Small)		1.8	GW		<b>N/A</b> †		<b>N/A</b> †	
S	Nuclear		2.4	GW		<b>N/A</b> †		<b>N/A</b> †	







# On average offshore wind complements solar both daily and seasonally but can be variable.



### Source: Schatz Energy Research Center

## 5. Potential Impacts to Consider and Address (con't)

		nd Energy Gateway		nt by bayesed of basiss 🔍
Get Started	Explore	Create	Community	Workspace
What is the California D Wind Energy Galewo	Gatew intern	fatore Renewates Wind Energy ay assembles geospatial ation on ocean wind resources, scal and natural resources, ocean	A State	2 tor
Wastern (do)	commission in the second	ential and recreational uses and unity values. This information will entity areas off of California that		
Non-Statistics		tertially suitable for wind anergy from such rows		- Cart
California Mar Coastal Ener	ne & Californ gy Coastal	ile Marine & Management Natural	to the second	fornia Marina Ishing and Ifficial Uses
Fe	atured Items	BOEM C	alifornia Off-Shore Wind	Coll Areas
West Tarage, Nay Proceeding Links and Internation		The map is compared		
6	Doversional the Fact She & Get Involved	🥡 📼	an Tray and p	
	BOE	M 🎯 🧔	California Diergy Commission	

- Requires the CEC to consider potential impacts to:
  - Coastal resources
  - Fisheries
  - Native American and Indigenous peoples
  - National defense
- And strategies to address those impacts



## Establishing Offshore Wind Planning Goals Factors 6-12

- 6. Need to develop a skilled and trained offshore wind workforce
- 7. Potential to attract supply chain manufacturing for components in the Pacific region
- 8. Need for economies of scale to reduce costs of floating offshore wind
- 9. Availability of federal tax incentives

10. NREL finding that California has 200 GW of offshore wind technical power potential

11. Opportunity for California to participate in federal offshore wind megawatt goals

12. Executive actions from the Governor



## Maximum Feasible Capacity and Offshore Wind Megawatt Planning Goals

Preliminary Planning Goal	Preliminary Nameplate Capacity (Proposed)
Maximum feasible capacity of offshore wind to achieve reliability, ratepayer, employment, and decarbonization benefits	Maximum <i>feasible</i> capacity to be determined in strategic plan, but nearly 21,800 megawatts (21.8 GW) of studied technical potential is the current reference point for AB 525 strategic plan
Offshore wind megawatt planning goal for 2030	3,000 megawatts
Offshore wind megawatt planning goal for 2045	10,000-15,000 megawatts

Preliminary planning goals do not fully account for factors including impacts on coastal resources and ocean users.



## Public Comments from the March 3, 2022 Workshop

- Provided a range for suggested planning goals, starting at 3 GW in 2030 and scaling to between 10-18 GW by 2045.
- Emphasized the importance of the planning goals in sending market signals necessary to drive investments
- Suggested goals should be robust enough to drive economies of scale
- Recommended goals align with environmentally and socially responsible offshore wind development – avoid, minimize, or mitigate adverse impacts



- Overall supportive of proposed planning goals
- Expand definition of maximum feasible capacity
- Establish maximum feasible capacity following the sea space analysis
- Increase 2045 planning goal to 20 GW or higher



## **Next Steps for Draft Report**

Milestone	Key Dates
First Public Workshop	March 3, 2022
Release Draft Report	May 6, 2022
Written Comments on Draft Report Due	May 16, 2022
Public Workshop on Draft Report	May 18, 2022
Draft Report Revisions from Feedback	May 18-23, 2022
Consideration at CEC Business Meeting	May 24, 2022

# **AB 525 Interim Requirements Next Steps**

Next Steps	Starting June 1, 2022	June - October, 2022	October - December, 2022
Establish State Agency Technical Working Groups Continue Work on December Interim Requirements	Focus on Additional AB 525 Requirements: Sea Space/Impacts Analysis Transmission Ports/Waterfront Facilities Workforce	Ongoing Outreach and Workshops Including Stakeholder Meetings and State Agency Technical Working Group Meetings	Finalize Interim Requirements: Preliminary Economic Assessment and Permitting Roadmap
	·@•		



## **Thank You**

