DOCKETED	
Docket Number:	19-IEPR-04
Project Title:	Transportation
TN #:	228787-43
Document Title:	Multiple California government and nonprofit agencies - Electric Vehicle Charger Selection Guide - Updated January 2018
Description:	N/A
Filer:	Wendell Krell
Organization:	California Energy Commission
Submitter Role:	Commission Staff
Submission Date:	6/19/2019 9:22:42 AM
Docketed Date:	6/19/2019

Electric Vehicle Charger Selection Guide

Updated January, 2018

Minor Update













Acknowledgments

This guide was made possible through the generous support of many organizations. Funding was provided by California Energy Commission grants CEC-ARV-14-046 and CEC-ARV-14-058, as well as financial support from the City of Mount Shasta and the Siskiyou County Economic Development Council. Without hard work from the following representatives of the Redwood Coast Energy Authority, the Schatz Energy Research Center, the Local Government Commission/Civic Spark, and the Siskiyou County Economic Development Council, this guide would not exist:

Redwood Cost Energy Authority:

- Dana Boudreau
- Pierce Schwalb
- Lori Biondini
- Allison Campbell
- Lexie Fischer
- Matthew Marshall
- Ben Winker

Local Government Commission/Civic Spark

• Amanda Le

Schatz Energy Research Center

- Jerome Carman
- Andrew Harris
- Greg Chapman
- Kristen Radecsky
- Jim Zoellick

Siskiyou County Economic Development Council

• Logan Smith

Disclaimers

This report was collaboratively prepared by multiple California government and non-profit agencies as an account of work sponsored by an agency of the State of California. No agency thereof, nor any of their employees, makes any warranty, express or implied, or assumes any legal liability or responsibility for the accuracy, completeness, or usefulness of any information, apparatus, product, or process disclosed, or represents that its use would not infringe privately owned rights. Reference herein to any specific commercial product, process, or service by trade name, trademark, manufacturer, or otherwise does not necessarily constitute or imply its endorsement, recommendation, or favoring by any agency thereof. The views and opinions of authors expressed herein do not necessarily state or reflect those of any agency thereof.

LEGAL NOTICE: This document was prepared as a result of work sponsored by the California Energy Commission. It does not necessarily represent the views of the Energy Commission, its employees, or the State of California. The Commission, the State of California, its employees, contractors, and subcontractors make no warranty, express or implied, and assume no legal liability for the information in this document; nor does any party represent that the use of this information will not infringe upon privately owned rights.

Public License

This report is licensed under the Creative Commons Attribution-ShareAlike 4.0 International (CC BY-SA 4.0) license. Any entity is free to share (copy and redistribute the material in any medium or format) and adapt (remix, transform, and build upon the material for any purpose, even commercially) under the following terms: Attribution, ShareAlike, and No Additional Restrictions.

1 Introduction

This guide was funded under multiple grants from the California Energy Commission (CEC). The goal of this guide is to help site hosts and others learn about, evaluate and compare the features of EV charging equipment (available as of November, 2017) to assist them in selecting a charger for their application.

Section 2 in this guide provides an overview of Electric Vehicle Charger (EVC) equipment, how it works, and considerations when making a purchase. Section 3 includes a table of EVC features available from a variety of commercially available products in the United States. Information on EVC features was collected by sending specification sheets of predetermined criteria to EVC manufacturers with a request for an email response with completed specifications for currently available AC charger models¹. Additional information, including that for DC chargers¹, was collected using publically available technical specifications. As funding allows, the information in this guide will be updated periodically to include new models and specifications as product offerings evolve.

2 Selecting an Electric Vehicle Charger: Making Choices

While there are many different EVCs to choose from, answering a few questions about what you need in an EVC can make the decision easier:

- 1. What type of charging do you want to provide?
- 2. Do you want a networked charger or a stand-alone charger?
- 3. Do you wish to require payment for access to an EVC? What costs of ownership are you willing to incur?

The following sections provide information to help answer these questions, as well as providing some approximate costs associated with installing EVCs.

2.1 Types of EV Charging

Chargers are generally classified in terms of the power they can provide, designated as "levels":

- Level 1 AC charging uses a standard 120 volt AC electric circuit.
- Level 2 AC charging uses a 208/240 volt AC electric circuit.
- Direct-current fast charger (DCFC), sometimes referred to as a Level 3 DC charging, uses a 3-phase 480 volt AC electric circuit but delivers direct current (DC) to the vehicle.

There are two analogous terms used to describe equipment that charges electric vehicles:

- Electric Vehicle Supply Equipment (EVSE)
- Electric Vehicle Charger (EVC)

This guide uses "Electric Vehicle Charger," or EVC, as it describes the function more clearly and also aligns with terminology used in the California Building Code.

See the end of this guide for a glossary of common electric vehicle charging terms.

¹ AC refers to chargers that provide alternating current (AC) voltage charging. DC refers to chargers that provide direct current (DC) voltage charging. See Section 2.1 for more information.

The charge times will vary depending on the charger, the on-board vehicle charging equipment, and the vehicle's battery capacity. The different charging levels serve different consumer needs: DCFCs best suit long-distance trips where time is a premium, while slower chargers work best at locations where people will be parked for long periods. The charging pyramid (Figure 1) illustrates charging levels, typical vehicle dwell times, and approximate cost.

	Т	he Charging Pyramid		
	Power Level	Vehicle Dwell Time	Cost to Charge	
	DC Fast Charging	Travel 20 min	\$\$\$\$	
	High Power AC	Public 0.5 - 3 hours	\$\$\$	
	Mid Power AC	Workplace 4 - 8 hours	\$\$	
	Low Power AC	Residential 8 - 10 hours	\$	
Low Po	wer AC	Mid-High Power AC	DC Fas	t Charging
(Lev	el 1)	(Level 2)	([DCFC)
 120 Volts AC, 12-16 A 2-5 miles of range per hour of charge Typical EVC cost: a few hundred dollars Typical installation cost: \$0 		 208/240 Volts AC, up to 80 Amps 10-20 miles of range per hour of charge Typical EVC cost: \$500 - \$8,000 Typical installation cost: \$600 - \$13,000 per charger 	 60-80 miles of charge Typical EVC \$40,000 Typical inst \$8,000 - \$5 	0,000 per charger

Charging pyramid courtesy of: Zero-Emission Vehicles in California: COMMUNITY READINESS GUIDEBOOK, accessible at http://opr.ca.gov/docs/ZEV_Guidebook.pdf.

- Costs estimates from two sources: Department of Energy Office of Energy Efficiency and Renewable Energy Fact of the Week #910, and Agenbroad, Josh and Ben Holland. "Pulling Back the Veil on EV Charging Station Costs", Rocky Mountain Institute, April 29, 2014.

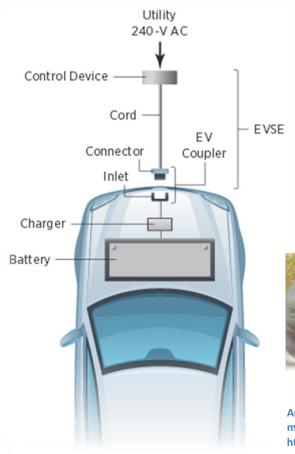
Voltage and amperage ratings based on technical specifications of SAE J1772 and CHAdeMO standards.
 Figure 1: Comparison of charging levels, time, and typical installation cost

Chargers are also classified by the kind of connector on the charging cord. There are currently two competing standards sold in the United States: SAE J1772, developed by SAE International, and CHAdeMO, developed by an organization of the same name. The connector inlets can be seen in Figure 2. The SAE J1772 standard covers both AC (J1772) and DC (J1772-CCS)² charging, while the CHAdeMO connector is only used for DCFC charging. Tesla also has a proprietary connector for their charging

² CCS stands for Combined Charging System.

stations exclusively available to Tesla drivers, and is not covered here. In the US as of the release of this guide, CHAdeMO charging comprises the largest share of DCFC stations, while J1772 is the main standard for Level 1 and Level 2 charging, with a smaller share of DCFC charging. The SAE J1772 standard is expected to dominate the U.S. market in the future.

It is important to note that not every car will be able to take advantage of an EVC's full power output. For example, many vehicles are not compatible with DC fast charging and therefore do not have DCFC charging ports. In addition, for all charging levels, the limiting component can either be the vehicle onboard equipment or the EVC. While all external charging devices are commonly called "chargers" (including in this guide), Level 2 chargers merely provide an electric current – the actual "charger" that manages energy flow into the battery is located inside the vehicle, as shown in Figure 2. Different vehicles allow different Level 2 charging rates depending on their internal charger. Older models and PHEVs may only be capable of about 3 kW of charging capacity, while many other PEVs can charge at approximately 7 kW and still others can charge at rates as high as 19 kW.





CHAdeMO DC receptacle (left) and J1772 AC standard receptacle (right). Source used with permission from: https://images.nrel.gov



SAE J1772 (left) and SAE J1772-CCS (right). Source used with permission from Michael Hicks / Flickr "mulad" / CC-BY-2.0.

AC (Level 2) charging schematic. In this diagram, EVSE means the same as EVC. Source used with permission from: http://www.afdc.energy.gov/pdfs/51227.pdf

Figure 2: EVC schematic and connector inlet image

One of the largest factors in determining the type of charging to provide is cost. While maintenance and accessory costs can be significant (and will be explored in more detail in Section 2.3), equipment and

installation are the largest cost components, and vary the most between different level chargers. Level 2 charging equipment, the most common for public charging, ranges from \$500 to \$8,000³, depending on features. Incentives can help reduce the upfront cost; for example, the EV infrastructure federal tax credit for an EVC in 2016 is 30% up to \$1,000 for residential consumers and up to \$30,000 for businesses. Some states provide EVC and battery-only electric vehicle (BEV) incentives: Oregon has an EVC tax credit for 50% of the project cost up to \$750. Other options include credits or incentives for organizations, alternative energy sources, and leased facilities.

Installation costs are highly variable: the type of site host, wiring, number of circuits and EVC units being installed, and trenching are all key factors unique to each installation. The need for and cost of other components, such as EVC parking spot signs and wheel stops, will vary depending on local requirements. Overall, the installation costs for a Level 2 station could range from \$600 - \$13,000 per charger³. With more expensive equipment and more demanding electric service requirements, DCFC charging stations typical cost substantially more to purchase and install compared to a Level 2 station.

2.2 Stand-Alone vs. Networked Chargers

A service network provides oversight and services to support one or more EVCs. Services are available to EV drivers as well as site hosts or network administrators, with different fee structures aimed at each. The simplest EVCs, frequently referred to as stand-alone or "dumb" chargers, do not have network access – they are essentially electrical outlets with circuitry to enable communication and safe charging with the vehicle, as outlined in Figure 3. Without network access, stand-alone chargers cannot process payment, and are generally reserved for residential or fleet applications.

An EVC network adds a variety of capabilities. For drivers, services may include payment options, realtime station location and availability information, and options such as reservations, messaging, and

summary reports. Site host services include payment management, customer support, station status, data reporting, and typically access to a network "dashboard".

EVC selection is a balance between the preferred ownership model and realistic availability of services at the desired location. Stand-alone chargers

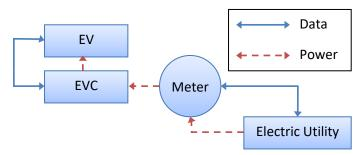


Figure 3: EVC Stand-alone ("dumb-charger") configuration

have lower installation costs, simpler designs, and no recurring fees for features such as payment processing and cloud connectivity. They may also be the only viable option in locations with poor cell reception, or at low-use sites where network fees would likely exceed the cost of allowing free access.

³ Costs estimates from two sources: Department of Energy Office of Energy Efficiency and Renewable Energy Fact of the Week #910, and Agenbroad, Josh and Ben Holland. "Pulling Back the Veil on EV Charging Station Costs", Rocky Mountain Institute, April 29, 2014.

Conversely, networked EVCs allow for payment options, notification of charging station status, and provide remote diagnostic capabilities.

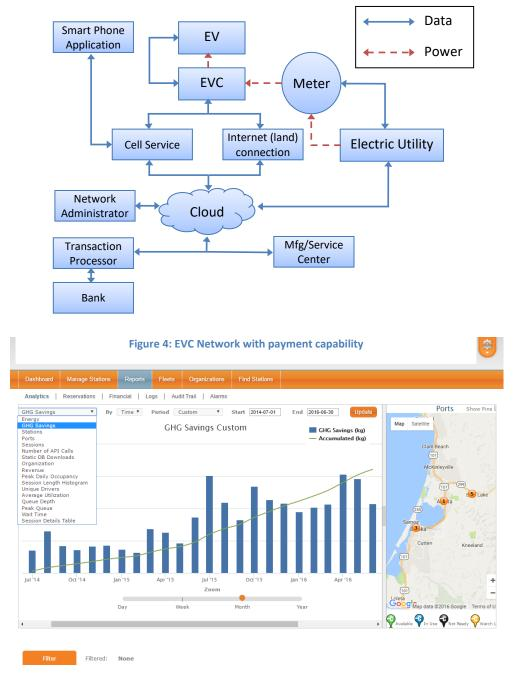
For those who wish to install a networked charger, service networks generally fall into two categories from the perspective of the vehicle owner using the EVC:

- Subscription-only access: users subscribe to the service network, which typically requires an initial
 deposit and periodic deposits to keep a payment account active. Users then connect their vehicles
 and use a dedicated RFID card or smart phone app to initiate a charging session and complete an
 electronic payment transaction. These services may include a subscription fee, charging session
 fees, incremental fee based on the amount of electricity consumed, or some combination of the
 above fees.
- Open access: these service networks provide a dedicated subscription, but also accept universal payment methods such as credit cards. In California, all publically available charging stations must be open access: California Health and Safety Code Section 44268.2 states that public charging station customers "shall not be required to pay a subscription fee in order to use the station, and shall not be required to obtain membership in any club, association, or organization as a condition of using the station." The specification tables in Section of this guide explicitly state which charging stations are open access.

Networked chargers include several components beyond conventional charging hardware to enable the interchange of money and data, as well as data connections beyond the electric utility (Figure 4). These additional components/connections include:

- Communication: cell service or Internet connection provides access for data exchange.
- Network administrator: dedicated staff to routinely monitor station status, issue repair requests, track station usage, and maintain onsite hardware and software.
- Manufacturer or Network Service Center: central hub or operations center for all networked charging stations to provide customer support, manage data communication and reporting, monitor station status, and perform remote diagnosis and system updates.
- Transaction processor: Third-party group to manage financial transactions between EVC customers and financial institutions.
- Bank: financial institute that manages customer funds and releases payment for charging sessions and subscription account deposits.

Networks also provide a variety of customer dashboards for site hosts to monitor their site and obtain information about station status, usage patterns, revenue, greenhouse gas savings, and other details, as illustrated in Figure 5. Typically the EVC owner pays a re-occurring fee for the network service.





From a site host point of view, unless it is a workplace installation or similar ownership model, a charging station is primarily operated through a network management team and associated software. Most EVCs are connected by default to a manufacturer's service network that provides diagnostic and customer support for a fee. The site offerings and user experience will vary depending on location, cell or network access, and more. There are also cases in which the service network and site host both manage and maintain the charging station network.

One additional thing to consider with regard to networked EVCs is whether or not the EVCs are compliant with Open Charge Point Protocol (OCPP). OCPP-compliant hardware and software is designed to function together regardless of manufacturer. Typically, this allows EVC site hosts to mix and match charging stations, while choosing the network provider of their choice without issues of interoperability and compatibility between various chargers and the network. However, some OCPP-compliant products are not fully interchangeable – such as hardware that is technically OCPP-compliant, but only functions with the software provided by the manufacturer. Section 3 of this guide identifies truly interchangeable OCPP products with the "Cross-Vendor Hardware/Software Compatibility" specification.

2.3 Owner and Customer Payment

For many, the most important criterion in selecting an EVC is cost. While the equipment costs are generally straightforward, ongoing operational costs can be more complicated. Depending on the complexity of the network and business model, site owners may face multiple fees for different network components. For example, a location may include a monthly cell service fee, monthly utility meter fee, electric bill, and service network subscription. Some networks may bundle these fees into a per-charging session fee, either as a flat rate or as a portion of the total session cost. While not every charger will have the same fees, any installation will incur some of the costs below:

Owner energy costs

All EVCs require the owner to purchase electricity. This includes both the per-kWh charge for electricity directly used by the charger, and potential demand charges if the charger increases your peak demand.

High-cost scenario: The lowest power chargers rated at 2kW – they are unlikely to incur a demand charge, but could potentially use up to 48 kWh per day. DC fast chargers typically require 25kW and up, potentially use thousands of kWh in a day, and are more likely to incur demand charges.

Owner networking fees

If you wish to purchase a smart charger, most require subscription fees to access the network. Network subscriptions are typically on an annual or multi-year basis.

High-cost scenario: While prices will vary depending on the network, typical charges are between \$250-\$300/charging port/year. A bank of 5 dual-port chargers could cost approximately \$3,000/ year.

Owner credit card processing fees

While most charger networks include a subscription-based payment process (similar to a "gas card" card lock service), most smart chargers will still accept credit cards (and the subsequent processing fees) in order to be accessible to the largest portion of the market. Some networks will handle all financial transactions for you, paying the processing fees themselves – and generally offsetting the cost in the network fee structure. If the network does not cover processing fees, the EVC owner will be responsible – such fees are typically a small percentage of the total transaction value.

High-cost scenario: Revenues from charger transactions will be reduced by a few percent.

Owner maintenance costs

Though actual charger upkeep can be minimal depending on the complexity of the equipment, repairing broken chargers could prove costly if not under warranty. For most, the warranty price will be the majority of the maintenance cost. Warranty pricing will differ based on the equipment and terms of coverage - some provide renewable warranties, others are fixed-term. Some manufacturers will include the warranty price in the equipment cost.

Furthermore, general maintenance costs should be considered. These include basic cleaning, damage repair, etc. An average cost of \$400 per EVC per year is often assumed.⁴

High-cost scenario: Annual extended warranties for DC fast chargers can cost over \$800/charger/year. Less powerful chargers may have a fixed length warranty for half as much, but will leave you responsible for repair charges after the term is over. In addition, \$400/charger/year for general maintenance.

Customer payment

For those looking to generate revenue from an EVC, most networks allow EVC owners to set their own pricing. Pricing is typically based on the amount of energy charged (similar to a utility bill), the time spent using the charger (similar to a parking meter), or as a flat per-charging-session fee. The fee structure you choose will have consequences for the driver. For example, a flat per-session fee will benefit those who can charge the most energy per session – either with longer charge sessions or with fast charger capability. Time-based fees benefit those who charge at a fast rate. Service networks may also support custom pricing strategies, such as including a time-based "parking meter" rate in addition to the charging fees to encourage people to move their vehicles once charging is complete. Customer payment typically involves using an RFID card obtained through registering with a network, or a credit card.

3 EV Charger Specifications

Once you've determined your specific EVC needs, you need to investigate the available EVC feature options. Key criteria to consider are:

- 1. Theft deterrence features
- 2. User payment options
- 3. Commercial maturity
- 4. Standard warranty length
- 5. Power rating (in kW) available per plug
- 6. Dual plug with high power capability option

Prioritization of equipment features will also differ depending on the EVC owner and/or EVC location. Furthermore, these criteria are not the only important criteria. The specification tables in Section 3.1 of

⁴ Chittenden County RPC. Electric Vehicle Charging Station Guidebook: Planning for Installation and Operation. June, 2014

this guide breaks down different categories based on Hardware (electrical and mechanical), Management Software, Payment System, and Manufacturer Information. An explanation of the parameters that are covered in the specification tables is presented below:

- Hardware Electrical
 - *Number Charging Ports/Type*: The number of EVs that can charge simultaneously and the connector type (e.g. J1772, CHAdeMO, see Figure 2 for examples)
 - Input Power: Power circuit required to support the charger
 - *Output Power*: Maximum power deliverable to an electric vehicle. Given as a kW rating and as an estimated miles of range added per hour of charging time.
 - *Cross Vendor Software Compatibility*: Can this charger use other manufacturer's software?
 - Operating Conditions: Temperature and humidity operating limits⁵
- Hardware Mechanical
 - *Mounting*: Either pedestal or wall.
 - Pedestal: Hard-wired to a permanent pole or box. Typically mounted on a sidewalk or a concrete base.
 - Wall: Either hard-wired or temporarily wired to an existing wall. Typically includes a mounting plate.
 - *Cable*: Cable management strategy (e.g. coil, retractable, etc.).
 - *Number of Charging Ports/Type*: The number of EVs that can charge simultaneously, and the connector type (e.g. J1772, CHAdeMO).
 - *Theft*: Systems available to prevent theft or vandalism.
 - Power Input Ratings: Power circuit required to support charger.
 - *Operating Conditions*: Temperature and humidity operating limits.
- Management software:
 - Network capable: Can charger utilize network management software?
 - Remote management: Can charger information and settings be accessed remotely?
 - Cross Vendor Hardware Compatibility: Can other chargers use this software?
 - Network protocol: Protocol for communication between EVC and network.
 - *Demand Response Capability*: Ability to adjust power output in response to grid demand.
 - Data reporting: Available data generated by charger.

⁵ Not usually an issue outside of extreme climates.

- Payment System:
 - Open Access: Can any customer charge (yes) or is a service subscription required (no)?
 - *Customer payment*: Possible customer payment methods.
 - *Price Setting Option*: Potential fee structures the owner can set.
 - *Owner payment*: Expected network and maintenance fees paid by station owner.
- Manufacturer/Certification Information:
 - Listings: Product testing certifications (e.g. UL, ETL, etc.).
 - Accessibility Features: Device features intended to increase access for handicapped users.
 - *First Entry to EVSE Market*: Date of first product the manufacturer released to the EVSE market.
 - Installation Rating: Product installation certifications (e.g. NEMA).

3.1 EVC Specification Tables

These tables give an overview of the various charging station equipment available as of November, 2016. Exact pricing and warranty will differ depending on the exact submodel and accessories included. While we have made every effort to ensure the information in these tables is accurate, they should not be considered a final authority on EVC specifications. For pricing and other detailed information, contact a sales representative. For images of the chargers, see Section 6.

	Hardware – Electrical									
				Out	put Power	Cross Vendor Software				
Manufacturer	Model	# Charging Ports/Type	Input Power	kW	miles range / hrs charging*	Compatibility	Operating conditions			
			Leve	1 2 EVC						
AeroVironment	TurboDock	1/J1772	208/240VAC; 16A	3.8 kW	13 miles range/hour	N/A	-40°F to 122°F			
Blink	PE-30Kice	1/J1772	208/240VAC; 30A	7.2 kW	24 miles range/hour	No	-22°F to 122°F			
BTC Power	Chargion	1-2/J1772	208/240VAC; 16A, 30A, 40A options	3.3 – 9.6 kW	11-32 miles range/hour	Greenlots SKY/OCPP compliant	-22°F to 122°F 90% RH non-condensing			
ChargePoint	CT4000	1-2/J1772	208/240VAC; 40A circuit	7.2 kW (max)	24 miles range/hour	No	-22°F to 122°F 95% RH non-condensing			
Clipper Creek	LCS / HCS / CS	1/J1772	208/240 VAC	2.88 – 19.2 kW	9.6-64 miles range/hour	CS models can use <u>Liberty</u> <u>Plugins</u> control system	Unknown			
Efacec	Public	2/J1772	208/240 VAC 30 A / each output	7.2 kW	24 miles range/hour	Greenlots SKY OCPPv1.2, 1.5 and 1.6 compliant	-13°F to 122°F or -31°F to 122°F			
eMotorWerks	JuiceBox	1/J1772	100-250 VAC; 40A-70A max	10 – 18 kW	33-60 miles range/hour	No	-40°F to 149°F			
EV Box	BusinessLine	1-2/J1772	1- or 3-phase, 230V – 400V, 16A and 32A	3.7 – 22 kW	12-73 miles range/hour	Greenlots SKY OCPPv1.2, 1.5 and 1.6 compliant	-22°F to 122°F 95% RH non-condensing			
EVoCharge	30A EVoReel EVSE/iEVSE	1-2/J1772	208/240VAC; 40A	7.2 kW	24 miles range/hour	Customer can configure with any OCPP network	-22°F to 122°F 95% RH non-condensing			
EVSE LLC	AutoCoil	1-2/J1772	208/240VAC; 30A	7.2 kW	24 miles range/hour	Greenlots SKY/OCPP compliant	-22°F to 122°F 95% RH non-condensing			
Juice Bar	Mini Bar	1-2/J1772, 1-2/120V connections	208/240VAC; 40A	7.2 kW	24 miles range/hour	Greenlots SKY/OCPP compliant	-22°F to 122°F			
Millbank	PowerGen	1/J1772	208/240VAC	7.2 kW	24 miles range/hour	N/A	-22°F to 122°F			
OPConnect	Mark II	1-2/J1772	208/240VAC; 30A per port	7.2 kW	24 miles range/hour	Yes	-22°F to 140°F 95% RH non-condensing			

	Hardware – Electrical, continued								
				Out	out Power	Cross Vendor Software			
Manufacturer	Model	# Charging Ports/Type	Input Power	kW	miles range / hrs charging*	Compatibility	Operating conditions		
	Level 2 EVC								
Schneider	EVlink Level 2	1-2/J1772	208/240VAC, 40A, 2 Pole Circuit Breaker	7.2 kW	24 miles range/hour	Chargepoint network (Level 2 only)	-22°F to 122°F 95% RH non-condensing		
SemaConnect	ChargePro™	1/J1772	208/240VAC; 30A	7.2 kW	24 miles range/hour	No	-22°F to 122°F 95% RH non-condensing		
Shorepower Technologies	ePump	1-4/J1772	240VAC per connection port; up to 30A	7.2 kW	24 miles range/hour	Uses OPConnect software network	-4°F to 140°F		
Siemens	VersiCharge	1/J1772	208/240VAC; 40A circuit	1.8 – 7.2 kW	6-24 miles range/hour	Greenlots SKY OCPPv1.2, 1.5 and 1.6 compliant	-22°F to 122°F 95% RH non-condensing		
Telefonix	PowerPost	1/J1772	208/240VAC; 20A circuit	3.4 kW	11 miles range/hour	N/A	-22°F to 122°F		
			DCF	C EVC					
ABB	Terra 53 CJ	1/CHAdeMO + 1/SAE CCS	480 VAC, 75A	50 kW	167 miles range/hour	Yes, OCPP compliant	-31°F to 122°F		
ChargePoint	CPE200	1/CHAdeMO + 1/SAE CCS	480 VAC, 63A	50 kW	167 miles range/hour	No	-35°F to 120°F 95% RH non-condensing		
EV Box	BusinessLine	1-2/J1772	3-phase, 400V, 32A	3.7 – 22 kW	12-73 miles range/hour	Greenlots SKY OCPPv1.2, 1.5 and 1.6 compliant	-22°F to 122°F 95% RH non-condensing		
Schneider	EVlink DC Fast	1/CHAdeMO or 1/CHAdeMO + 1/SAE CCS	480VAC, 79A	50 kW max	167 miles range/hour	Greenlots (DC Fast only)	-22°F to 122°F 95% RH non-condensing		

* - based on 30 kWh/100 mile fuel efficiency for standard 2016 Nissan Leaf, as reported at <u>www.fueleconomy.gov</u>. Reflects optimal driving conditions.

	Hardware – Mechanical									
Manufacturer	Model	Mounting	Cable Management	# Charging Ports/Type	Theft Deterrence	Power Rating input(s)	Operating conditions			
Level 2 EVC										
AeroVironment	TuboDock	Wall or Pedestal	Coil Rack	1/J1772	Not specified	208/240VAC; 16A	-40°F to 122°F			
Blink	PE-30Kice	Wall or Pedestal	Coil Rack	1/J1772	Not specified	208/240VAC; 30A	-22°F to 122°F			
BTC Power	Chargion	Wall or Pedestal	Coil Rack or Cord Retractor	1-2/J1772	Not specified	208/240VAC; 16A, 30A, 40A options	-22°F to 122°F 90% RH non- condensing			
ChargePoint (charger by Leviton)	CT4000	Wall or Pedestal	Cable Hanger	1-2/J1772	Locking charger holster	208/240VAC; 40A circuit	-22°F to 122°F 95% RH non- condensing			
Clipper Creek	LCS / HCS / CS	Wall or Pedestal	Cable Wrap, retractable coils available	1/J1772	Lockable connector, HCS allows key-based access	208/240 VAC	Unknown			
Efacec	Public	Wall or Pedestal	Coil Rack	2/J1772	Bolted to wall or pole mount	208/240 VAC 30 A / each output	-13°F to 122°F or -31°F to 122°F			
eMotorWerks	JuiceBox	Wall or Pedestal	Cable hangers, coil racks available	1/J1772	Optional locking bracket	100-250 VAC; 40A-70A max	-40°F to 149°F			
EV Box	BusinessLine	Wall or Pedestal	Cable Hanger	1-2/J1772	Bolted to wall or pole mount	1-phase, 230V, 16A	-22°F to 122°F 95% RH non- condensing			
EVoCharge	30A EVoReel EVSE/iEVSE	Wall or Pedestal	Retractable Reel with auto-rewind & lock features. Wall or Ceiling Mounted.	1-2/J1772	Tamper proof mounting fasteners	208/240VAC; 40A	-22°F to 122°F 95% RH non- condensing			
EVSE LLC	AutoCoil	Wall or Pedestal	Retractable cable	1-2/J1772	Not specified	208/240VAC; 30A	-22°F to 122°F 95% RH non- condensing			
Juice Bar	Mini Bar	Wall or Pedestal	Coil and optional overhead cord management system	1-2/J1772, 1- 2/120 V connections	2 key secure lock for internal components	208/240VAC; 40A	-22°F to 122°F			
Millbank	PowerGen	Wall or Pedestal	Cable wrap (wall) or storage (pedestal)	1/J1772	Pedestal has lockable component cabinet	208/240VAC	-22°F to 122°F			

	Hardware – Mechanical, continued									
Manufacturer	Model	Mounting	Cable Management	# Charging Ports/Type	Theft Deterrence	Power Rating input(s)	Operating conditions			
Level 2 EVC										
OPConnect	Mark II	Wall or Pedestal	Coil Rack	1-2/J1772	Integrated surveillance camera	208/240VAC; 30A per port	-22°F to 140°F 95% RH non- condensing			
Schneider	EVlink Level 2	Wall or Pedestal	Coil Rack	1-2/J1772	Not specified	208/240VAC, 40A, 2 Pole Circuit Breaker	-22°F to 122°F 95% RH non- condensing			
SemaConnect	ChargePro™	Wall or Pedestal	Coil Rack	1/J1772	Not specified	208/240VAC; 30A	-22°F to 122°F 95% RH non- condensing			
Shorepower Technologies	ePump	Pedestal	Coil Rack	1-4/J1772	Overcurrent & GFCI protection; car-to-cord safety detection; locking cord and access doors (optional)	240VAC per connection port; up to 30A	-4°F to 140°F			
Siemens	VersiCharge	Pedestal	Cable Wrap	1/J1772	Charger locks to pedestal mount	208/240VAC; 40A circuit	-22°F to 122°F 95% RH non- condensing			
Telefonix	PowerPost	Wall or Pedestal	Retractable Cord Reel	1/J1772	Not specified	208/240VAC; 20A circuit	-22°F to 122°F			
			Ĺ	OCFC EVC						
ABB	Terra 53 CJ	Pedestal	Cable Hanger	1/CHAdeMO + 1/SAE CCS	Not specified	480 VAC, 75A	-31°F to 122°F			
ChargePoint	CPE200	Pedestal	Cable Hanger	1/CHAdeMO + 1/SAE CCS	Not specified	480 VAC, 63A	-35°F to 120°F 95% RH non- condensing			
EV Box	BusinessLine	Wall or Pedestal	Cable Hanger	1-2/J1772	Bolted to wall or pole mount	3-phase, 400V, 32A	-22°F to 122°F 95% RH non- condensing			
Schneider	EVlink DC Fast	Pedestal	Coil Rack	1/CHAdeMO or 1/CHAdeMO + 1/SAE CCS	Not specified	480VAC, 79A	-22°F to 122°F 95% RH non- condensing			

			Manag	ement Software						
Manufacturer	Model	Network-capable	Remote Management	Cross Vendor Hardware Compatibility	Network Protocol	Demand response capability	Data Reporting			
	Level 2 EVC									
AeroVironment	TurboDock	No	Yes; Bluetooth enabled	N/A	N/A	N/A	N/A			
Blink	PE-30Kice	Yes	Yes	No	Proprietary	Yes	Yes			
BTC Power	Chargion	Yes	Yes	Yes	ОСРР	Yes	Energy use, session duration, user cost. By transaction or monthly.			
ChargePoint	CT4000	Yes	Yes	Yes	ОСРР	Not specified	Energy use, session duration, user cost. By transaction.			
Clipper Creek	LCS / HCS / CS	CS only	CS only	N/A	N/A	N/A	N/A			
Efacec	Public	Yes	Yes	N/A	OCPP	Yes, automated through OpenADR	Energy use, session duration, payment details, customer cost. By transaction.			
eMotorWerks	JuiceBox	Yes	Yes	Clipper Creek & AeroVironment compatible	OpenADR compliant	Capable (Optional)	Energy use, TOU scheduling, charging history, payment information			
EV Box	BusinessLine	Yes	Yes	N/A	ОСРР	Yes, automated through OpenADR	Energy use, session duration, payment details, customer cost. By transaction.			
EVoCharge	30A EVoReel EVSE/iEVSE	Yes, not mandatory	Yes via any OCPP Network	N/A	ОСРР	Capable (Optional)	Yes via any OCPP Network			
EVSE LLC	AutoCoil	Yes	Yes	N/A	ОСРР	Yes	Energy use, session duration, payment details, customer cost. By transaction.			
Juice Bar	Mini Bar	Yes, not mandatory	Yes	N/A	ОСРР	Not specified	Usage data by session			
Millbank	PowerGen	No	N/A	N/A	N/A	N/A	N/A			
OPConnect	Mark II	Yes	Yes	Yes	OCPP/OpenADR	Yes	Energy use			
Schneider	EVlink Level 2	Yes, not mandatory	Yes	N/A	ОСРР	Yes	Energy use, session duration, customer cost, gasoline and GHG savings. By transaction.			
SemaConnect	ChargePro™	Yes, not mandatory	Yes	Not Specified	OCPP (unconfirmed)	Yes	Yes			
Shorepower Technologies	ePump	Yes, not mandatory	Yes	Yes	OpenADR 2.0b	Yes, OpenADR 2.0b	Energy use			

	Management Software, continued								
Manufacturer	Model	Network-capable	Remote Management	Cross Vendor Hardware Compatibility	Network Protocol	Demand response capability	Data Reporting		
			L	evel 2 EVC.					
Siemens	VersiCharge	Yes	Yes	N/A	ОСРР	Yes, automated through OpenADR	Energy use, session duration, payment details, customer cost. By transaction.		
Telefonix	PowerPost	No	N/A	N/A	N/A	N/A	N/A		
				DCFC EVC					
ABB	Terra 53 CJ	Yes	Yes	Yes	ОСРР	Add-on available	Yes		
ChargePoint	CPE200	Yes	Yes	Yes	ОСРР	Not specified	Energy use, session duration, customer cost, gasoline and GHG savings. By transaction.		
EV Box	BusinessLine	Yes	Yes	N/A	ОСРР	Yes, automated through OpenADR	Energy use, session duration, payment details, customer cost. By transaction.		
Schneider	EVlink DC Fast	Yes, not mandatory	Yes	N/A	ОСРР	Yes	Energy use, session duration, payment details, customer cost. By transaction.		

	Payment System								
Manufacturer	Model	Open Access	Customer Payment	Price Setting Option	Owner Payment				
Level 2 EVC									
AeroVironment	TurboDock	Yes	N/A	N/A	N/A				
Blink	PE-30Kice	Yes	Blink InCard, mobile app, and "800" number	Set by Blink network	Not Specified				
BTC Power	Chargion	Yes	RFID or credit card	Price by duration, energy, or session. Time-variable pricing available.	Network fees, subscription plans available				
ChargePoint	CT4000	Yes	Chargepoint or RFID card, "800" number	Price by duration, energy, or session. Time and user-variable pricing available.	Chargepoint network plan, fees by port. Various subscriptions lengths.				
Clipper Creek	LCS / HCS / CS	Yes	Requires external device	N/A	CS may require Liberty Plugin subscription				
Efacec	Public	Yes	RFID, mobile app, and call center	Price by duration, energy, or session. Time and user-variable pricing available.	Hardware maintenance and warranty bundled pricing available				
eMotorWerks	JuiceBox	Yes	Can integrate into existing billing systems, iOS and Android mobile app ready	Price by duration, energy, or session. Flexible pricing available.	Choice of free network or yearly subscription				
EV Box	BusinessLine	Yes	RFID, mobile app, and call center	Price by duration, energy, or session. Time and user-variable pricing available.	Hardware maintenance and warranty bundled pricing available				
EVoCharge	30A EVoReel EVSE/iEVSE	Yes	RFID and mobile app, optional magnetic stripe/chip based card, Google Wallet/Apple Pay	Price by duration, energy, or session. Time and user-variable pricing available.	Monthly and annual network options				
EVSE LLC	AutoCoil	Yes	RFID and mobile app, optional magnetic stripe/chip based card	Price by duration, energy, or session. Time and user-variable pricing available.	Network fees, subscription plans available				
Juice Bar	Mini Bar	Yes	QR scan, mobile app, and "800" number available 24/7	Price by duration, energy, or session. Time and user-variable pricing available.	Some network fees, multi-year subscription discounts available				
Millbank	PowerGen	Yes	N/A	N/A	N/A				
OPConnect	Mark II	Yes	Major credit cards, OPConnect card, Wright Express Fleet Card®, phone number or email based PIN, mobile app	Flexible	Network fees will vary				
Schneider	EVlink Level 2	Yes	RFID, PayPal	Price by duration, energy, or session. Time and user-variable pricing available.	1, 2, and 3 year subscription plans				

	Payment System, continued								
Manufacturer	Model	Open Access	Customer Payment	Price Setting Option	Owner Payment				
	Level 2 EVC								
SemaConnect	ChargePro™	Yes	SemaConnect Pass, mobile app, and "800" number	Price by energy or duration. Time and user-variable pricing available.	Monthly network fee, available in multi-year packages				
Shorepower Technologies	ePump	Yes	Major credit cards, user cards, and RFIDs	Price by duration	Annual network fee, 15% transaction fee				
Siemens	VersiCharge	Yes	Mobile app and call center	Price by duration, energy, or session. Time and user-variable pricing available.	Hardware maintenance and warranty bundled pricing available				
Telefonix	PowerPost	Yes	N/A	N/A	N/A				
			DCFC EVC						
ABB	Terra 53 CJ	Yes	Major credit cards, credit card smart phone apps	User-variable pricing available.	Service and maintenance packages available.				
ChargePoint	CT4000, CPE200	Yes	Chargepoint or RFID card, "800" number	Price by duration, energy, or session. Time and user-variable pricing available.	Chargepoint network plan; \$280/port/year, various subscriptions lengths.				
EV Box	BusinessLine	Yes	RFID, mobile app, and call center	Price by duration, energy, or session. Time and user-variable pricing available.	Hardware maintenance and warranty bundled pricing available				
Schneider	EVlink DC Fast	Yes	RFID, PayPal	Price by duration, energy, or session. Time and user-variable pricing available.	1, 2, and 3 year subscription plans				

	Manufacturer/Certification Information									
Manufacturer	Model	Listings	Accessibility Features	First Entry to EVSE Market	Installation Rating					
Level 2 EVC										
AeroVironment	TurboDock	UL and cUL	Insertion force: Not listed Control height: 48"	2011	NEMA 3R					
Blink	PE-30Kice	NEC 625, UL and ULc to 2594	Insertion force: 45N <f<80n Control height: 48" – 60"</f<80n 	2012	Outdoor Rated, NEMA 3R					
BTC Power	Chargion	NEC 625 UL 2231, UL2594	Insertion force: 45N <f<80n Control height: < 54"</f<80n 	2013	NEMA 3R					
ChargePoint	CT4000	UL, cUL, NEC Article 625	Insertion force: Not listed Control height: < 48"	2009	Not Specified					
Clipper Creek	LCS / HCS / CS	UL, cUL, ETL, cETL	Insertion force: 45N <f<80n Control height: Variable</f<80n 	2006	NEMA 4R					
Efacec	Public	UL, SAE 1772	Insertion force: 45N <f<80n Control height: < 54"</f<80n 	2011	Not Specified					
eMotorWerks	JuiceBox	CE, NEMA, SAE	Insertion force: 45N <f<80n Control height: Variable</f<80n 	2010	Outdoor rated					
EV Box	BusinessLine	SAE 1772	Insertion force: 45N <f<80n Control height: Variable</f<80n 	2010	Not Specified					
EVoCharge	30A EVoReel EVSE/iEVSE	UL/cUL & ETL/cETL	Insertion force: 45N <f<80n Control height: > 54"</f<80n 	2009	Outdoor Rated, NEMA 3R					
EVSE LLC	AutoCoil	NEC 625, UL 2231&2594, CAN/CSA 22.2	Insertion force: 45N <f<80n Control height: < 54"</f<80n 	2009	NEMA 3R					
Juice Bar	Mini Bar	ETL, UL 2231, UL2594, CSA C22.2 No. 280-13	Insertion force: 45N <f<80n Control height: < 54"</f<80n 	2009	Not Specified					
Millbank	PowerGen	Unknown	Insertion force: Unknown Control height: < 48"	2011	NEMA 3R (pedestal) or NEMA 4R (wall mount)					
OPConnect	Mark II	UL 2594, 2231	Insertion force: 45N <f<80n Control height: <54"</f<80n 	2009	NEMA 3S per 250-1997					
Schneider	EVlink	NEC 625, SAE J1772, UL, CSA 22.2	Insertion force: 45N <f<80n Control height: < 54"</f<80n 	2011	NEMA 3R					
SemaConnect	ChargePro™	NEC 625 UL 2231, UL2594	Insertion force: 45N <f<80n Control height: < 54"</f<80n 	2008	NEMA 3R					
Shorepower Technologies	ePump	ETL & ETI	Insertion force: Unknown Control height: < 48"	2004	Not Specified					

	Manufacturer/Certification Information, continued								
Manufacturer	Model	Listings	Accessibility Features	First Entry to EVSE Market	Installation Rating				
Siemens	VersiCharge	UL, SAE J1772, NEC 625	Insertion force: 45N <f<80n Control height: Variable</f<80n 	2011	NEMA 4R				
Telefonix	PowerPost	SAE J1772, UL, NEMA	Insertion force: 45N <f<80n Control height: <54"</f<80n 	2011	UL50 and UL50E Type 3R				
			DCFC EVC						
ABB	Terra 53 CJ	C UL us, IEC 61000 class B	Not specified	Not specified	NEMA 3R				
ChargePoint	CPE200	UL, cUL, NEC Article 625	Insertion force: 45N <f<80n Control height: < 54"</f<80n 	2009	Not Specified				
EV Box	BusinessLine	SAE 1772	Insertion force: 45N <f<80n Control height: Variable</f<80n 	2010	Not Specified				
Schneider	EVlink	cULus, CHAdeMO, SAEJ1772 (DC Fast)	Insertion force: Unknown Control height: < 54"	2011	NEMA 3R				

3.2 Manufacturer Information Gaps

We have endeavored to include as many EVC manufacturers and network providers as possible in this guide. When available technical specifications were insufficient, we contacted the manufacturer to request additional information. The following manufacturers have not responded to our requests for information as of March 2017:

- ABB
- ShorePower
- SemaConnect

4 Glossary

Charging Ports/Type: The number of cars that can charge simultaneously on a single charger and the type of connector(s) (e.g. CHAdeMO, J1772) available.

Accessibility Features: Charger features to facilitate greater access to potential users. As standards for electric vehicle chargers under the ADA do not extend beyond the height of operable parts, we focus on the operable part (control) height, and the insertion force required to insert a charger connector.

ADA title 24 2017 compliance (ADA): Americans with Disabilities Act EVC regulations. New scoping provisions in effect January 2017 ensure requirements such as van and general accessibility dimensions, parking designation, and path of travel are in accordance with the 2016 California Building Code. (2)

BEV: Battery-only electric vehicle. A vehicle whose only power source is an onboard battery.

Cable management: Method to physically store charging cable, typically a rack for cable coils or a retractable cable device.

Cable Hangar: A cable management method that anchors the cable to the charger such that the cable hangs above the ground.

Cable Wrap: A cable management method where the charging cord is intended to wrap around the physical charger.

CAT5: Common computer networking cable, typically used to connect internet-based devices.

CEC: <u>California Energy Commission</u>, a California State agency.

CHAdeMO: CHArge de MOve (CHAdeMO). An association as well as the eponymous DCFC EV fast charging process that requires a CHAdeMO charging socket on the EV. This is different from the Level 2 SAE J1772 charging sockets common to most public chargers in the US.

Charging ports: Number of charging plugs, or ports, per EVC. Multiple ports per station allows for more charging ability with adjacent parking spots. EVCs may be wall-mounted, pedestal, or overhead, supporting different configurations and access. "Dual head" refers to two charging ports per EVC.

Coil Rack: A cable management method where a physical rack is provided to coil the cable.

Commercial maturity: Is the hardware or software manufacturer a major market participant with an established customer base and several product releases? This is a qualitative metric for general consideration and subject to interpretation. The specification tables attempt to capture this with the date of entry into the EVSE market.

Connector: PEV input receptacle for charging. Level 1 and Level 2 charging is based on the Society of Automotive Engineers (SAE) International standard, or SAE J1772 standard. PEVs equipped with DCFC charging may use the CHAdeMO connector, developed in coordination with Tokyo Electric Power Company, or the SAE Combo plug.

Cross vendor compatibility: The ability for EVC hardware to operate using networks from a different manufacturer (cross vendor software compatibility) or the ability for network software to operate on hardware produced by a different manufacturer (cross vendor hardware compatibility).

Customer payment methods (Customer Payment): Payment and subscription methods for customers. Magnetic strip: located on the back of a credit or debit card and can be swiped through a reader. RFID: Radio Frequency Identification device uses a copper coil antenna and a chip to store small amounts of data that can be accessed by a reader within close proximity using radio waves. Club card: existing EVC manufacturer or network RFID card. Mobile device: smartphone may contain wireless RFID chips, which allows a smartphone or plastic key ring to communicate with nearby devices without a cable.

Data reporting: Usage and service data recorded by networked EVSE and available for reporting.

Demand Charges: A charge levied by utility companies based upon the customer's maximum power draw during a given period, usually one month. Typically only applies to large electricity consumers.

Demand Response Capability: The ability of EVCs to adjust power output based on local grid demand. Exact implementation will vary, but is typically coordinated between a service network provider and electric utility.

Energy use and data reporting (Data Reporting): Method for recording EVC energy usage and data.

EVC: Electric vehicle charger. Generally referred to outside of this guide as EVSE.

EVSE: Electric vehicle supply equipment. The common literature acronym for electric vehicle chargers.

First Entry to EVSE Market: The year in which a manufacturer first released an EVSE product.

Input Power: Power input, specified based on supply voltage and amperage.

Installation Rating: Installation certifications. NEMA: National Electrical Manufacturers Association; ratings typically establish durability and weather protection for outdoor installations.

J1772: An electric vehicle charging standard established by SAE International (formerly the Society of Automotive Engineers). Establishes charger connector shape, standard for Level 2 chargers in the US.

kWh: An energy unit equivalent to drawing one kilowatt of power for one hour.

Level 1: A charging process using a cord that plugs into a standard 120 volt outlet, usually taking between 8-20 hours to fully charge a PEV with a standard battery capacity.

Level 2: A charging process using a 240 volt electric circuit, which usually takes 4-8 hours to fully charge a PEV with a standard battery capacity. Level 2 is the most common type of public charging in California.

Level 3: DC fast charging is often referred to as Level 3 because it charges at a substantially faster rate than Level 2 AC charging. Level 2 AC charging and DC fast charging are currently the common modes of commercial charging. However, according to SAE, Level 3 charging can be either AC or DC. Level 3 AC is defined as > 20kW.

Listings: Manufacturer certifications by either independent safety certification laboratories, such as UL or ETL, or national standards, such as the National Electric Code (NEC).

Manufacturer: The company responsible for manufacturing the charger or network software described in the specification tables.

Model: The specific model of charger examined in the specification tables. For this guide, models have been selected to give a general idea of the capabilities of the chargers produced by that manufacturer.

Mounting: The physical mounting for the charger unit, i.e. wall-mounted or pedestal-mounted.

Network-capable: Capable of being a part of a network service.

Network protocol: Protocol for communication between EVC site host and an EVC network, such as the Open Charge Point Protocol (OCPP)

Network Service: An infrastructure system of public EVCs. There are a variety of providers, administrators, and manufacturers who offer services.

OCPP: Open Charge Point Protocol (OCPP), an international open communication standard. OCPPcompliant hardware and software is designed to function together regardless of manufacturer. This allows EVC site hosts to mix and match charging stations and choose the network provider of their choice without issues of interoperability and compatibility. (3)

Open Access: A charger that can be available for any customer to use, with or without a network subscription

Operating Conditions: The temperature and humidity requirements for a charger to operate normally.

Output Power: Power output provided to vehicle from the charger.

Owner Payment: Payment and subscription methods for site owners/operators.

Pedestal: Pedestal EVCs include a pole, box, or similar structure to provide free-standing installation. These typically are mounted on a sidewalk or small concrete foundation, similar to other street-based utility equipment. Pedestal EVCs are hard-wired.

PEV: Plug-in electric vehicle. A vehicle requiring battery electric power to operate that can be externally charged. Both battery-only (BEV) and plug-in hybrid (PHEV) vehicles are available.

PHEV: Plug-in hybrid electric vehicle. A plug-in electric vehicle that also carries a backup gasoline enginegenerator. **Power rating input(s):** Power input, specified based on supply voltage and amperage.

Pricing schedules: Pricing schedule for EVCs. Variable pricing: site host offers varying price points at different locations or points-of-sale.

Price Setting Option: The different price schemes a charger is capable of supporting, i.e. dollars/kWh, dollars/hour, etc.

Range/Hour: A measurement of charger power specifying the amount of driving range added per hour of time spent charging.

RCEA: Redwood Coast Energy Authority.

Remote Management Capability: EVC can be controlled through a device not physically attached to the station. It is important for communication and control, and can be implemented to improve safety and productivity.

ROEV Compliant: Meets standards currently in development by Roaming for EV Charging (ROEV) association to allow drivers to access multiple network services with a single account. The association represents ChargePoint, Blink, and NRG EVgo networks and works with Nissan, BMW, Audi, and Honda. (4)

SAE CCS: Society of Automotive Engineers Combined Charging System. It is a fast charging method for EVs delivering high-voltage current via a specific combination plug. The plug socket is an AC connector with a DC option.

Session fees: EVC charging fees for customer. Typically determined by site host. Important to consider surcharges and commissions.

Theft Deterrence: Features to prevent EVC theft and vandalism.

5 References

- California Energy Commission. (2015) Agreement ARV-14-046. <u>http://www.energy.ca.gov/business_meetings/2015_packets/2015-04-08/Item_09f_ARV-14-046_Redwood_Coast_Energy_Authority.pdf</u>. Accessed October 31, 2016.
- Corelis, Dennis J. (2016). Access California: New Regulations for Electric Vehicle Charging Stations. Presentation of behalf of Division of the State Architect, archived by Electric Vehicle Charging Association.
 www.evassociation.org/uploads/5/8/0/5/58052251/EVC update 30 march 2016 eprin prese

www.evassociation.org/uploads/5/8/0/5/58052251/EVC_update_30_march_2016_epri_presen tation.pptx. Accessed October 31, 2016.

- Open Charge Alliance. (2016). Open Charge Alliance Factsheet. <u>http://www.openchargealliance.org/uploads/files/Factsheet_OCPP_1.6_2016.pdf</u>. Accessed October 31, 2016.
- 4. Roaming for EV Charging (ROEV). (2016). *How Public EV Charging Works*. <u>http://roev.org/How-</u> <u>It-Works/Overview</u>. Accessed October 31, 2016.

6 Product Photos

This section shows the general appearance of some of the EVC models described in this guide.

ABB (P1)	AeroVironment	Blink, single port	BTC Power	BTC Power
	TurboDock (P2)	(P3)	Chargion EVP,	Chargion EVP,
			single port (P4)	dual port (P5)
ChargePoint CT 4000 (P8P6)	ChargePoint CPE200 (P9P7)	ClipperCreek LCS (P8)	ClipperCreek HCS (P9)	ClipperCreek CS (P10)
	PC PART Provide and Part of Pa			
Efacec Public Charger (P11)	eMotorWerks JuiceBox (P12)	EV Box Business (P13)	EVSE LLC AutoCoil (P14)	EvoCharge, EVoReel (P15)



Stations not to scale: please see manufacturing specifications for physical dimensions. Image credits are given in section 6.1. Current models may vary from those shown here.

6.1 Photo credits

- P1. Terra 53 CJ multi-standard DC charger, by ABB. <u>https://library.e.abb.com/public/671325739d8346e58c32d3893b998a7e/4EVC204301-LFUS-</u> <u>RevD_Terra53CJ.pdf</u>.
- P2. TuboDock, by AeroVironment. <u>http://store.evsolutions.com/turbodock-ev-charging-stations-</u> <u>c42.aspx</u>.
- P3. Blink Level 2 Pedestal Charger by Blink. <u>http://www.blinknetwork.com/file/18762/CCGI_Blink_EVSE-L2AC-G1_OwnersManual-</u> Commercial 2.2%5B1%5D.pdf.
- P4. Level 2 Commerical EV Charging Station by BTCPower. <u>http://www.btcpower.com/products-and-applications/Level-2-Commercial-EV-Charging-Station/</u>.
- P5. BTCPower Dual Pedestal by BTCPower. <u>http://www.thebluebook.com/iProView/813090/national-car-charging-</u> <u>llc/subcontractors//images/564078_-electric-vehicle-charging-stations/866745_btcpower-</u> <u>dual-pedestal.html</u>.
- P6. CT4000 Family by ChargePoint. https://www.chargepoint.com/products/commercial/ct4000/.
- P7. ChargePoint Express 200 by ChargePoint. http://www.chargepoint.com/products/commercial/cpe200/.
- P8. LCS-30 by ClipperCreek. <u>https://store.clippercreek.com/all-products/lcs-30-24-amp-ev-charging-station</u>.
- P9. HCS-40 by ClipperCreek. <u>https://store.clippercreek.com/all-products/hcs-40-hcs-40p-ev-charging-station</u>.
- P10. CS-40 by ClipperCreek. <u>https://store.clippercreek.com/all-products/cs-40-32-amp-ev-charging-station</u>.
- P11. Public Charger by Efacec. http://electricmobility.efacec.com/ev-public-charger/.
- P12. JuiceBox Pro 40C, by eMotorWerks. <u>https://emotorwerks.com/store-juicebox-ev-charging-</u> <u>stations/commercial-juicebox-evse/1634-juicebox-pro-40c-commercial-use-40-amp-wi-fi-evse-</u> <u>with-24-foot-cable/category_pathway-38</u>.
- P13. BusinessLine, by EV Box. http://www.ev-box.com/products/businessline/.
- P14. 3704 AutoCoil EV Charger, by EVSE LLC. http://evsellc.com/download/AutoCoil_crop_6_9_15.pdf.
- P15. EVoReel Charging Station by EVoCharge. <u>https://www.evocharge.com/uploaded/Product_Page_1.jpg</u>.
- P16. Pedestal Mount EVoReel Charging Station by EVoCharge. https://www.evocharge.com/uploaded/Product_Page_2.jpg.
- P17. Double Pedestal by GE Industrial Solutions. <u>http://apps.geindustrial.com/publibrary/checkout/DET-834?TNR=Cross%20Reference%7CDET-834%7CPDF&filename=DET-834.pdf</u>.
- P18. Mini Bar[™] Double by Juice Bar. <u>http://www.juicebarev.com/products/electric-car-charging-</u> stations-mini-bar-double.

- P19. PowerGen, by Millbank. <u>http://milbankworks.com/blog/wp-</u> <u>content/uploads/2013/03/CPEV0111JSW1_Pedestal_2-2013_Web.pdf</u>.
- P20. Mark II, by OPConnect. http://www.opconnect.com/press/ev-charging-stations-solutions/.
- P21. EV230PDRR by Schneider Electric. <u>http://download.schneider-</u> <u>electric.com/files?p_Reference=0100CT1501_SEC-</u> <u>05&p_EnDocType=Catalog&p_File_Id=5024286529&p_File_Name=0100CT1501_SEC-05.pdf</u>.
- P22. DC Quick Charging by Schneider Electric. <u>http://download.schneider-</u> <u>electric.com/files?p_Reference=0100CT1501_SEC-</u> <u>05&p_EnDocType=Catalog&p_File_Id=5024286529&p_File_Name=0100CT1501_SEC-05.pdf</u>.
- P23. ChargePro Charging Station, by SemaConnect. <u>http://sweets.construction.com/Manufacturer/SEMACONNECT--INC--</u> <u>NST153424/products/ChargePro-Charging-Station-NST63552-P</u>.
- P24. Tower model S2211 by Shorepower Technologies. http://www.shorepower.com/docs/Shorepower_EVSE_Product_Datasheet.pdf.
- P25. Siemens VersiCharge[™], by Siemens. <u>https://www.downloads.siemens.com/download-</u> <u>center/Download.aspx?pos=download&fct=getasset&id1=BTLV_41755</u>.
- P26. Level 2 PowerPost[®] EVSE, by Telefonix. <u>http://www.powerpostevse.com/assets/l2-powerpost-manual.pdf</u>.