
DOCKETED	
Docket Number:	19-IEPR-04
Project Title:	Transportation
TN #:	228787-36
Document Title:	NREL - Demand-Side Scenarios - July 26, 2018
Description:	N/A
Filer:	Wendell Krell
Organization:	California Energy Commission
Submitter Role:	Commission Staff
Submission Date:	6/19/2019 9:22:42 AM
Docketed Date:	6/19/2019



The Electrification Futures Study:

Demand-Side Scenarios

Webinar July 26, 2018 NREL/PR-6A20-72096

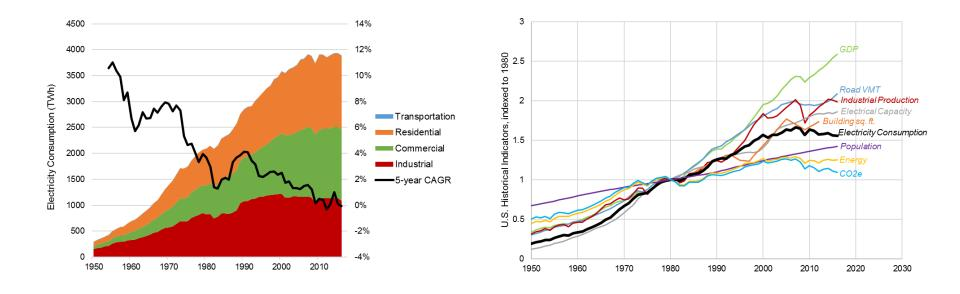


nrel.gov/EFS

Electricity is integral to our daily lives—

and increasingly so

Yet total growth in electricity demand has slowed



While U.S. population, GDP, and end-use services have all **increased** and changed in complex ways



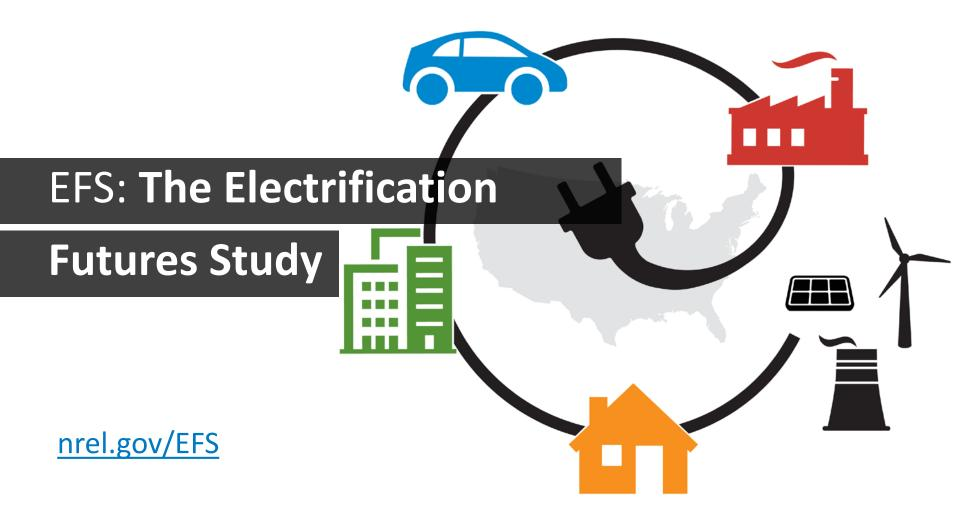
But **greater** electrification may be on the horizon



- Development of **advanced electric technologies** has driven adoption in key sectors especially in vehicles, but also for businesses and homes
- Local policies and economic incentives support electrification to reduce emissions, improve air quality, and increase energy security
- Electric utilities are carefully watching to see if electrification has the potential to **increase sales and revenues**

So how do we plan for **widespread electrification**?





NREL-led collaboration, multi-year study

Collaborators from:

- EPRI
- Evolved Energy Research
- Northern Arizona University
- Oak Ridge National Laboratory
- Lawrence Berkeley National Laboratory
- U.S. Department of Energy



- Strategic Energy Analysis
- Transportation and Hydrogen Systems
- Buildings and Thermal Systems

+ Technical Review Committee of 19 experts from industry and consultants, labs, government, NGOs

Answering **crucial questions** about:

Technologies

What electric technologies are available now, and how might they **advance**?

Consumption

How might electrification impact electricity **demand** and **use patterns**?

System Change

How would the electricity system need to **transform** to meet changes in demand?

Flexibility

What role might demand-side flexibility play to support reliable operations?



Impacts

What are the potential costs, benefits, and impacts of widespread electrification?

Progress to date

Technology cost and performance (December 2017)

Demand-side adoption scenarios (June 2018)

dsgrid model documentation (coming soon)

Supply-side evolution scenarios (2019)

Impacts of electrification (2019)

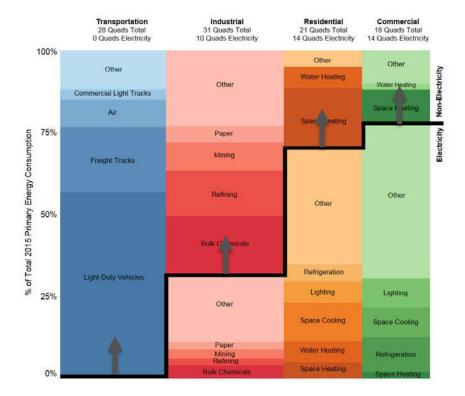
Electricity system operations (~2020)

Value of demand-side flexibility (~2020)

Note: Future work scope is tentative

Scope and definitions

- **Electrification**: the shift from any non-electric source of energy to electricity at the point of final consumption
 - Direct electric technologies only
 - Not exploring new sources of demand
 - Isolating electrification from other changes
- **Contiguous U.S. energy system**, including transportation, residential and commercial buildings, industry
 - Sectors cover 74% of primary energy in 2015 (79% of energy-related CO₂)
 - Excludes air, petroleum refining and mining, CHP, outdoor cooking
- Focus on 2050, but transition modeled as well



Technology Cost and Performance Data Report (December 2017)

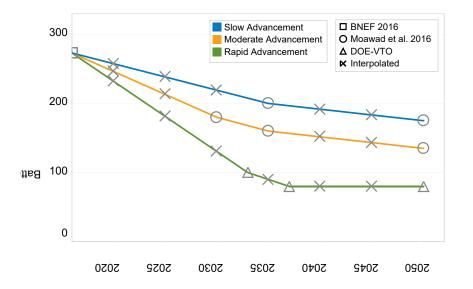
https://www.nrel.gov/docs/fy18osti/70485.pdf

CINREL Electrification Futures Study: End-Use Electric Technology Cost and Performance Projections through 2050

Palge Jadun, Colin McMillan, Daniel Steinberg, Matteo Muratori, Laura Vimmerstedt, and Trieu Mai



Foundational technology data

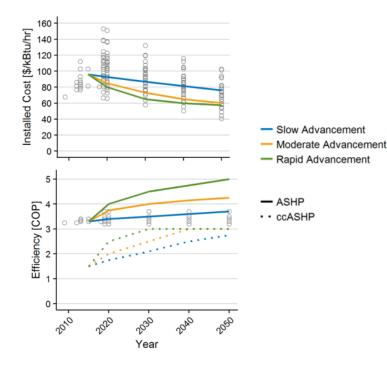


- Three technology advancement trajectories (slow, moderate, rapid) for buildings and transportation technologies
- Literature-based summary of industrial electrotechnologies

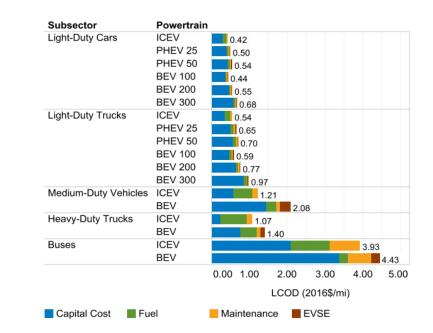
Key Technologies:

- Light-duty and heavy-duty vehicles, buses (multiple range PHEVs and BEVs)
- Air-source heat pumps (including cold-climate ASHPs)
- Heat pump water heaters

Used in EFS modeling and available for download



Commercial ASHPs installed cost and efficiency projections



Levelized cost of driving (2020 Moderate)

Demand-Side Scenarios Report

(June 2018)

https://www.nrel.gov/docs/fy18osti/71500.pdf

INREL

Electrification Futures Study:

Scenarios of Electric Technology Adoption and Power Consumption for the United States

Trieu Mai, Paige Jadun, Jeffrey Logan, Colin McMillan, Matteo Muratori, Daniel Steinberg, Laura Vimmerstedt, Ryan Jones, Benjamin Haley, and Brent Nelson



Looking at the **demand side**



OBJECTIVES

Characterize **changes to end-use sectors** under futures with increasing levels of electrification

Quantify how electrification impacts **total electricity demand** and **consumption profiles**



APPROACH

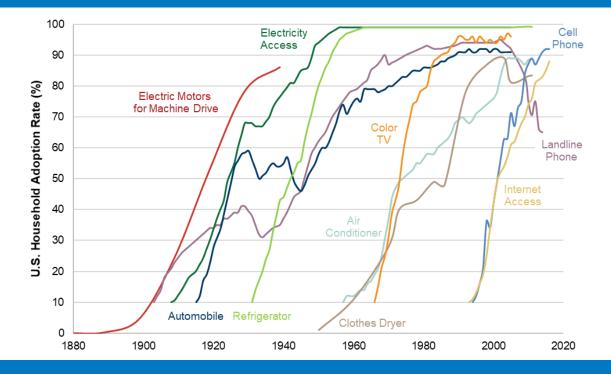
Expert judgment adoption projections and consumer choice modeling Bottom-up stock and energy accounting model (EnergyPATHWAYS)



USES

Provides data for evaluating **future electricity supply scenarios** Gives researchers and decision-makers **data and context** to plan for an electrified energy system

Technology adoption and energy transitions generally follow characteristic **S-curve shape**



invention \rightarrow innovation \rightarrow niche market \rightarrow pervasive diffusion \rightarrow saturation \rightarrow senescence

Method in brief: Electrification follows a similar trend

Reference Medium High 100% 80% Sales Share 60% 40% 20% 0% 300 Million Vehicles 250 200 150 100 50 4000 **Billion Miles** 3000 2000 1000 0 2050 2017 2050 2017 2050 2017 Other Hybrid Electric Conventional Gasoline Plug-In Hybrid Electric Conventional Diese Battery Electric

Example for light-duty vehicles

Sales shares determined from a combination of expert judgment based on current trends & consumer choice models (e.g., NREL ADOPT model for LDVs)

EnergyPATHWAYS model used for stock rollover and detailed energy accounting

Principles: technology-rich assessment, bottom-up accounting, cross-sectoral breadth, national scope with state-level detail





- **Reference**: Least incremental change (~AEO2017)
- Medium: Widespread electrification among low-hanging fruit opportunities
- **High**: Transformational electrification
 - focus of this presentation
- + end-use technology advancement sensitivities

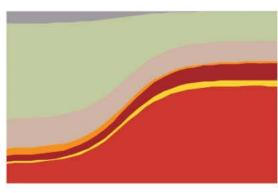
Scenarios designed for assessment of isolated impacts of electrification Scenarios are not forecasts or predictions









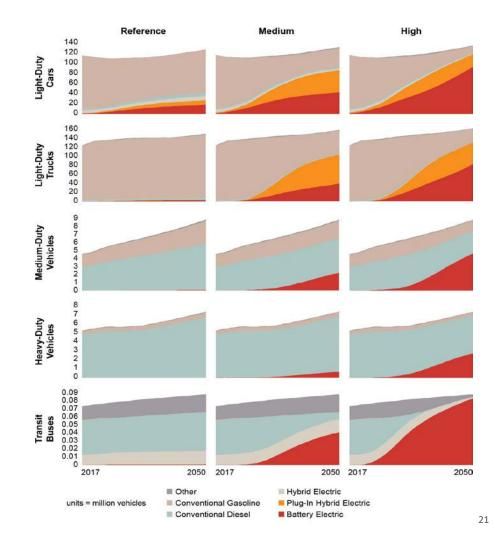


Transportation sector

- Significant opportunities exist for electric vehicles, in part because electricity currently provides <1% of total transportation energy needs
- Light-duty plug-in electric cars and trucks drive the greatest overall electrification impact in all scenarios
- But **electric freight trucks** can play a major role, particularly for short-haul applications and in more transformational scenarios
- Transit buses are prime candidates for electrification

Transportation sector **details**

- 2050 U.S. transportation fleet (High scenario):
 - **240 million** light-duty plug-in electric vehicles
 - **7 million** medium- and heavy-duty plug-in electric trucks
 - 80 thousand battery electric transit buses
- Together these deliver up to 76% of miles traveled from electricity in 2050
- 138,000 DCFC stations (447,000 plugs) and 10 million non-residential L2 plugs for light-duty vehicles

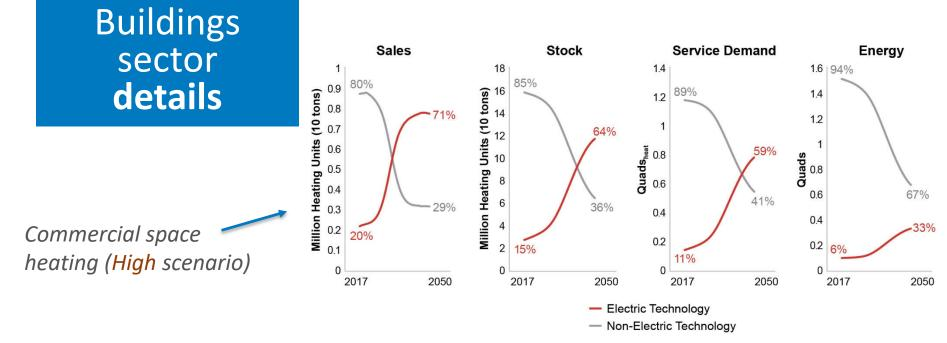


Key questions in transportation electrification

- Will **battery costs** continue to decline, and will battery **performance** continue to improve?
- How might consumer preference—range anxiety, acceleration, automation—and technology development evolve?
- Will **EVSE infrastructure** enable or impede electrification?
- How will ownership models—for vehicles and chargers—evolve and impact utility planning? How might utility-controlled charging and vehicle-to-grid services affect energy use and adoption?



- Electricity already powers a significant share of buildings end-use services
- Electrification opportunities in buildings are most significant for space and water heating
- Air-source heat pumps are the key buildings electrification technologies



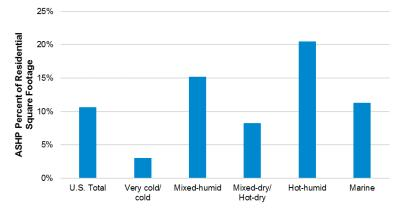
- Electric equipment provides up to 61% of space heating, 52% of water heating, and 94% of cooking services in the combined commercial and residential building sectors by 2050 (High scenario)
- Would require dramatic change in appliance manufacturing and installations (170 million heat pumps in 2050*)

*Heat pumps include ASHPs and geothermal heat pumps (sales shares of geothermal heat pumps reach 3% by 2050 for commercial space heating in the High scenario)

Key questions in buildings electrification

- Will advancements in **cold-climate** heat pumps be sufficient to enable widespread adoption?
- Will new technologies facilitate electrification in retrofits and new buildings?
- How might **challenges** to buildings electrification—cultural acceptance, familiarity, landlord-tenant issues—be overcome?
- How might value streams through "smart" and "grid-connected" appliances affect consumer adoption?

Non-uniform adoption of ASHPs in commercial buildings (2012)

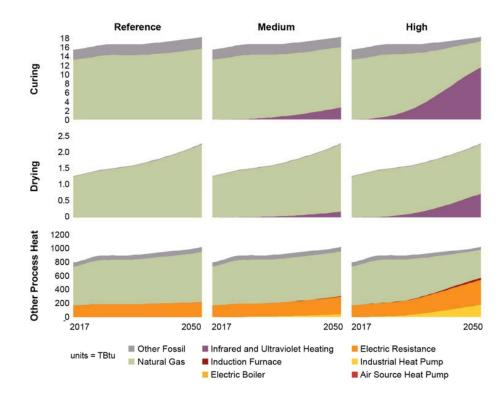


Industrial sector

- Industry experienced early electrification and sustained growth, but electricity consumption has been flat since ~1990
- Heterogeneity of industries prevents broad generalizations
- Limited industrial data create challenges for assessing electrification opportunities
- We focus on industrial process heating

Industrial sector details

- Industrial electrification is more muted compared to other sectors
- Most-significant growth for electrotechnologies with productivity benefits: improved product quality, higher throughput, reduced scrap and labor costs
- In the High scenario, electrotechnologies provide 63% of curing needs, 32% of drying services, 56% of other process heating



Key questions in industrial electrification

- Will **productivity benefits** from electrotechnologies overcome potentially higher costs and other adoption barriers, especially when energy costs comprise a small share of total costs?
- Can cost-effective technologies for **high-temperature** applications be developed?
- How might the interplay between long equipment lifetimes and manufacturers' profit-driven decisions impact the technology transition rate?

More data and research are needed!



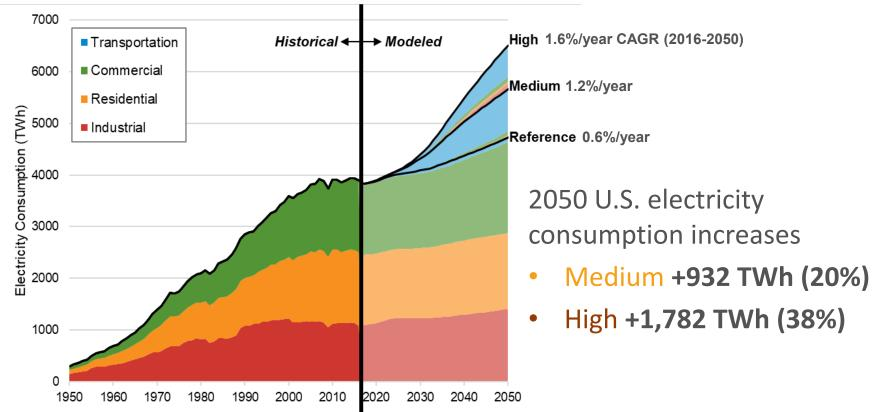
2050 Medium

2050 High

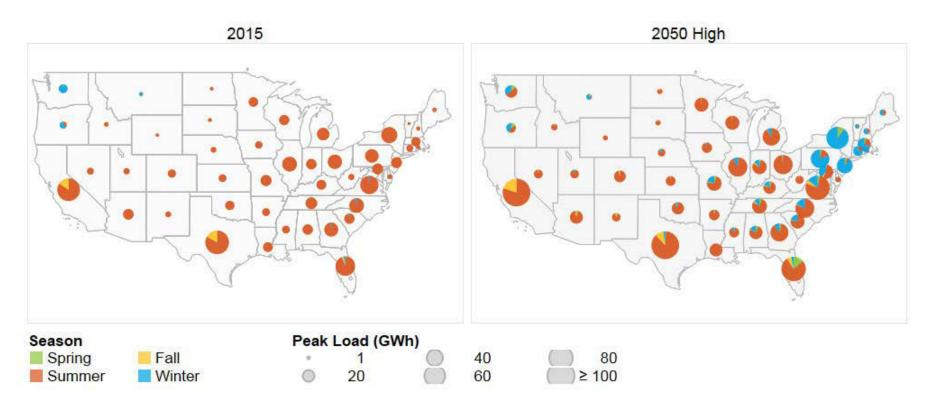




Vehicle electrification dominates incremental growth in **annual** consumption

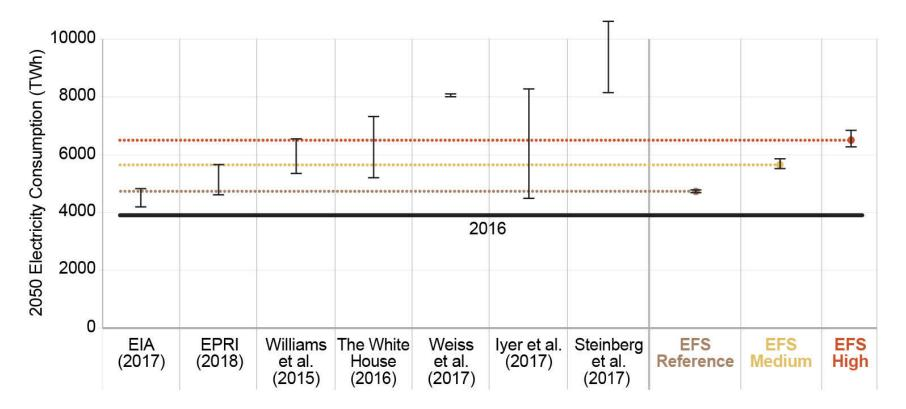


However, electric space heating more significantly changes the timing and magnitude of **peak demand**

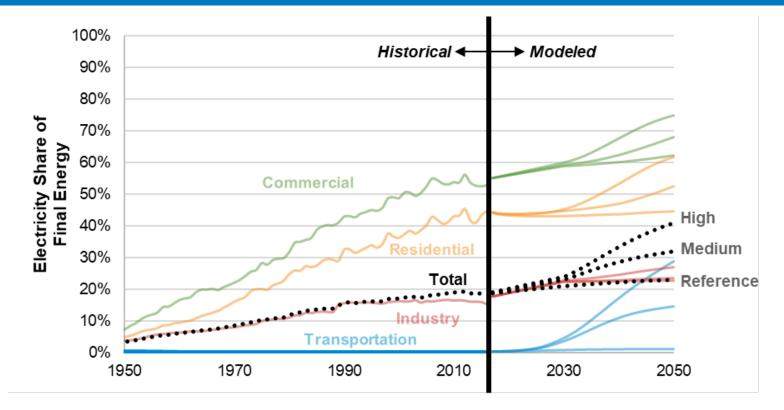


Note: Summer = June-August, Fall = September-November, Winter = December-February, Spring = March-May

Electrification in **Medium** scenario is loosely consistent with that from favorable "economic" conditions; **High** is closer to transformational scenarios



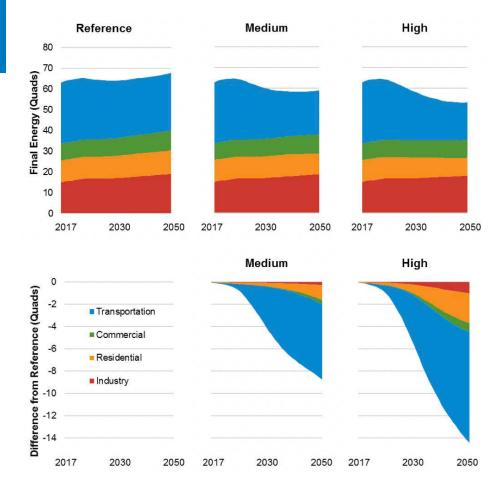
Electricity share of final energy **doubles** from 2016 to 2050 under the High scenario



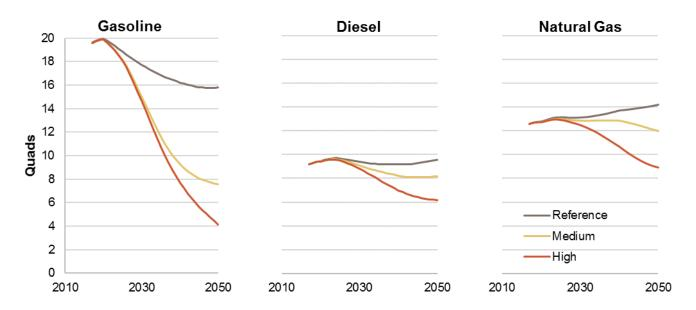
Note: Sector definitions and scope differ slightly between Historical and Modeled data

Electrification leads to energy savings

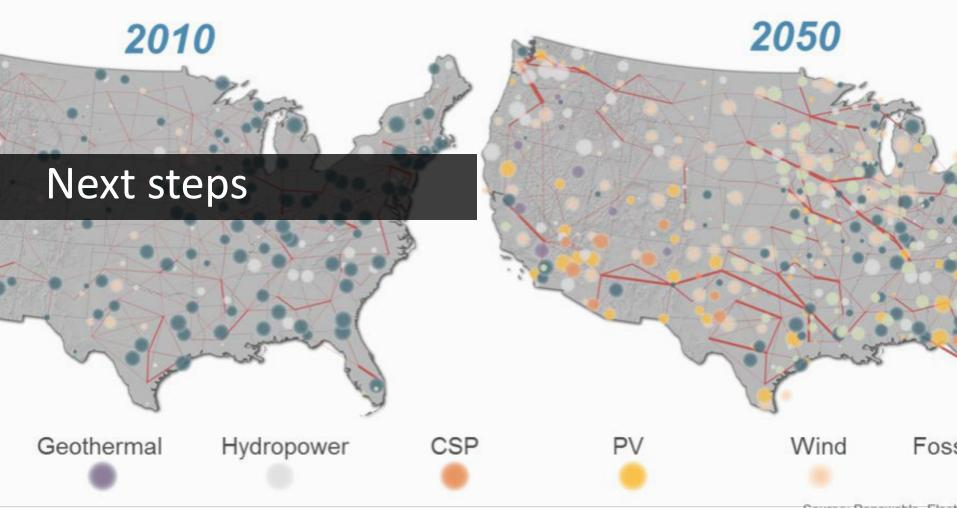
- Greater efficiency of electric technologies yields reductions in final energy consumption by up to 21% (High scenario), relative to the Reference
- Technology improvements could lead to even greater savings
- Impacts to *primary* energy will depend on generation mix



Estimated **fuel use** reductions



- Domestic onsite fuel use reductions: 74% gasoline, 35% diesel, 37% natural gas in 2050 (High scenario)
- Expands opportunities for greater fuel use for power generation, fuel exports



Source: Renewable Elect

Forthcoming EFS reports

Technology cost and performance (December 2017)

Demand-side adoption scenarios (June 2018)

dsgrid model documentation (coming soon)

Supply-side evolution scenarios (2019)

Impacts of electrification (2019)

Electricity system operations (~2020)

Value of demand-side flexibility (~2020)

Note: Future work scope is tentative



Thank you trieu.mai@nrel.gov

www.nrel.gov/efs

NREL is a national laboratory of the U.S. Department of Energy, Office of Energy Efficiency and Renewable Energy, operated by the Alliance for Sustainable Energy, LLC.

