DOCKETED				
Docket Number:	17-IEPR-03			
<b>Project Title:</b>	Electricity and Natural Gas Demand Forecast			
TN #:	220503			
Document Title:	California Energy Demand 2018-2028 Preliminary Electricity and Natural Gas Baseline Forecast			
Description:	8.3.17: Presentation by Chris Kavalec of CEC			
Filer:	Raquel Kravitz			
Organization:	California Energy Commission			
Submitter Role:	Commission Staff			
Submission Date:	8/2/2017 8:37:09 AM			
Docketed Date:	8/2/2017			



### California Energy Demand 2018-2028 Preliminary Electricity and Natural Gas Baseline Forecast

August 3, 2017

Chris Kavalec Energy Assessments Division Chris.Kavalec@energy.ca.gov (916) 654-5184

1



## **Presentation Summary**

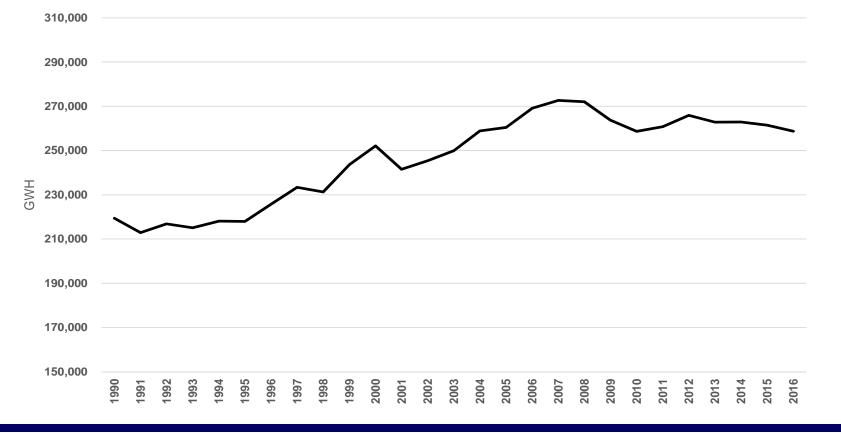
- Recent Trends: Statewide Sales
- Methods and Inputs
- Summary of Statewide Results
- Next Steps/Revised Forecast



# **Recent Trends: Statewide** Sales

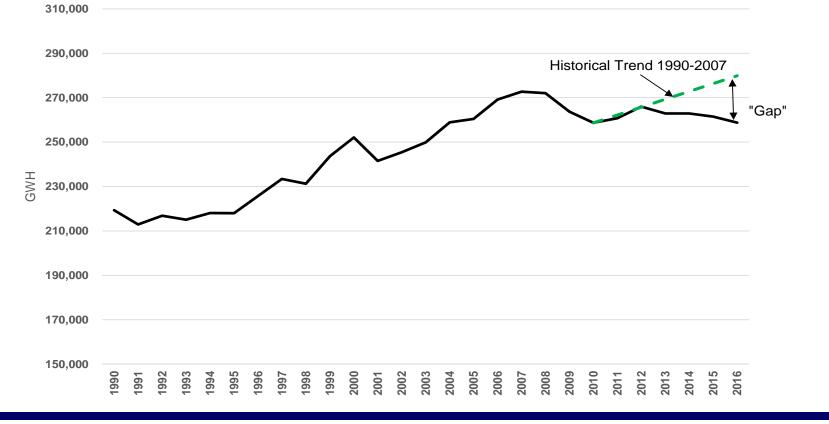


### Statewide Historical Electricity Sales Flat or Declining Since 2012





### Statewide Historical Electricity Sales 2012-2016 versus historical trend





## What Explains Sales "Gap"?

- Self-generation, particularly behind-themeter solar photovoltaic
  - Residential PV "boom" begins in 2012
- Intensified energy efficiency efforts and market transformation
- Rate increases 2012-2016
- Lower population growth



# California Energy Demand 2018-2018 Preliminary Baseline Forecast (*CED 2017 Preliminary*): Methods and Inputs



## **Electricity Planning Areas**

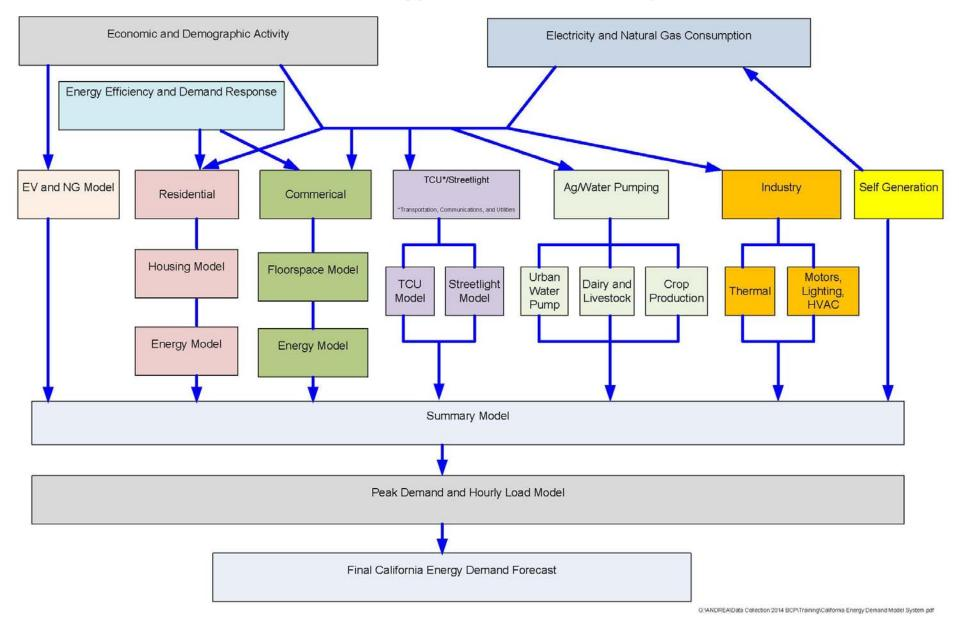
- Pacific Gas and Electric (PG&E)
- Southern California Edison (SCE)
- San Diego Gas & Electric (SDG&E)
- Northern California Non-California ISO (NCNC)
- Los Angeles Department of Water and Power (LADWP)
- Imperial Irrigation District (IID)
- Burbank/Glendale (BUGL)
- Valley Electric Association (VEA)



## Natural Gas Planning Areas

- Pacific Gas and Electric Company (PG&E)
- Southern California Gas Company (SoCal Gas)
- San Diego Gas & Electric (SDG&E)
- Other

#### California Energy Demand Model System





## **Three Baseline Demand Cases**

- High Demand Case: Higher economic and demographic growth, higher climate change impacts, EV high case, lower electricity rates, less self-generation
- Low Demand Case: Lower economic and demographic growth, no climate change impacts, EV low case, higher electricity rates, more self-generation
- Mid Demand Case: Assumptions in between the high and low demand cases



## **Economic Assumptions**

- High Demand Case: Moody's *Custom High* Scenario
- Mid Demand Case: Moody's *Baseline* Scenario
- Low Demand Case: Moody's *Lower Long-Term Growth* Scenario
- Overall, little difference in drivers for mid case vs. *CEDU 2016* mid



## Comparison of Economic Assumptions by Demand Case

#### Average Annual % Growth, 2015-2027

<u>Variable</u>	<u>High</u>	Mid	Low	<u>CEDU 2016 Mid</u>
Personal Income	3.12	2.82	2.59	2.92
Commercial				
Employment	1.23	1.13	1.04	1.14
Manufacturing				
Output	3.29	3.00	2.72	2.69
Population	0.82	0.82	0.82	0.87
Households	1.31	1.00	1.00	1.11



## **Energy Efficiency**

- *CED 2017 Preliminary* incorporates 2016-2017 utility program savings (IOU and POU)
- *CED 2017 Preliminary* incorporates 2016 Title 24 building standards updates
- Additional achievable energy efficiency (AAEE) under development (IOU and POU)
- Efficiency savings beyond AAEE being developed by Efficiency Division in support of SB 350



## Key Assumptions/Inputs Discussed in Upcoming Presentations

- Electricity Rates
- Light-duty electric vehicles
- Self-generation



## **Other Assumptions/Inputs**

- Impact of climate change
- Other transportation electrification, including and high-speed rail
- Load-modifying demand response
- Natural gas rates

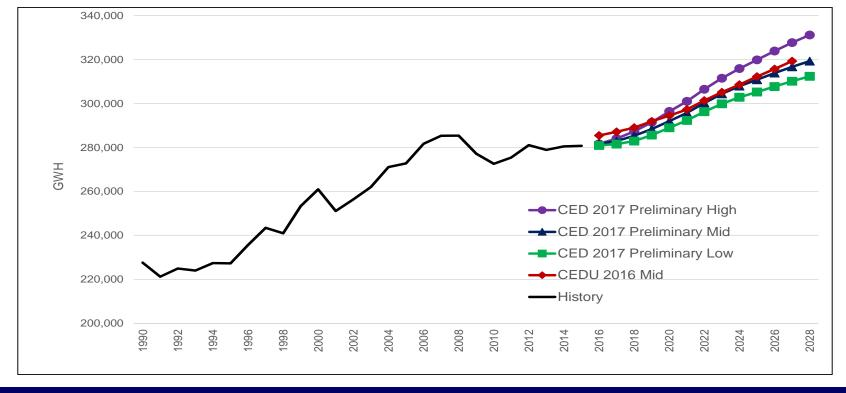


# **CED 2017 Preliminary: Summary of Statewide Results**



### Statewide Baseline Electricity Consumption

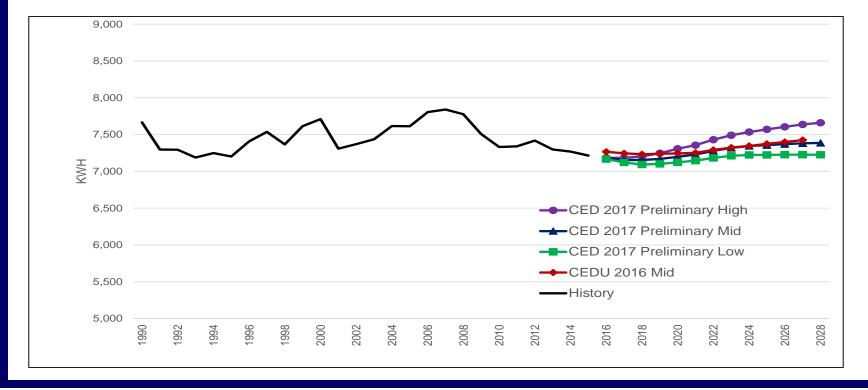
#### CED 2017 Preliminary mid case around 2,500 GWh lower than CEDU 2016 in 2027





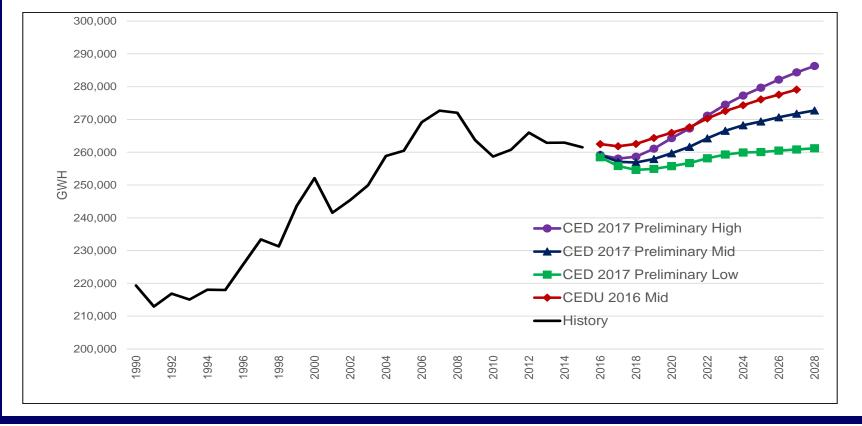
## Statewide Baseline Electricity Consumption per Capita

Begins to increase later in the forecast period because of EVs and decaying program savings



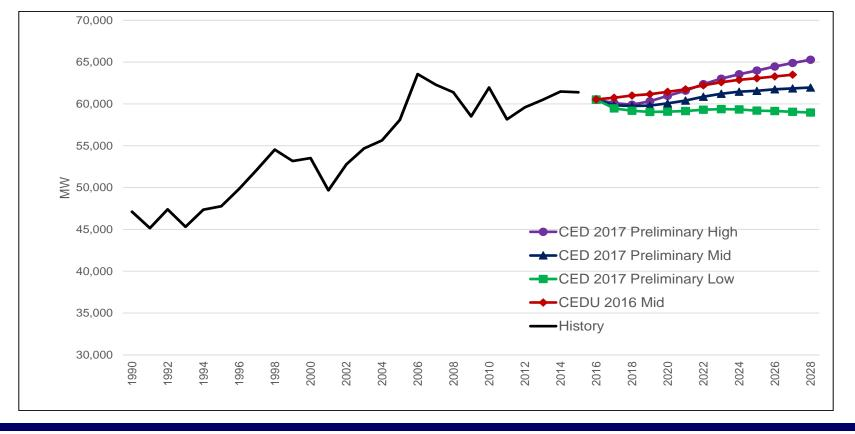


### **Statewide Baseline Electricity Sales** Increase in self-generation keeps *CED 2017 Preliminary* mid case well below *CEDU 2016* mid





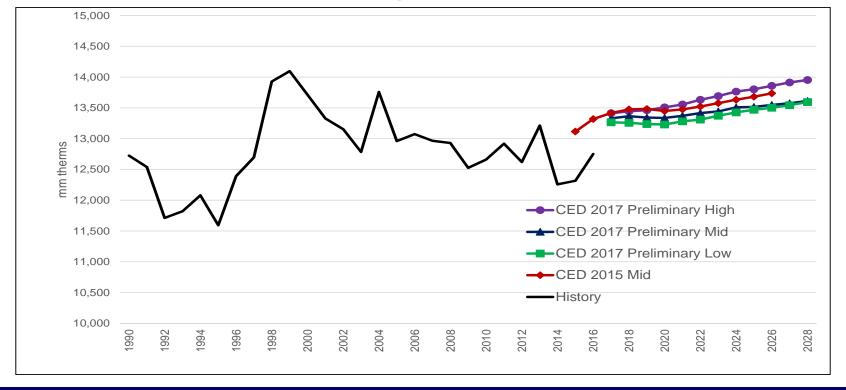
### **Statewide Baseline Noncoincident Peak** *CED 2017 Preliminary* mid case around 1,600 MW lower than *CEDU 2016* by 2027





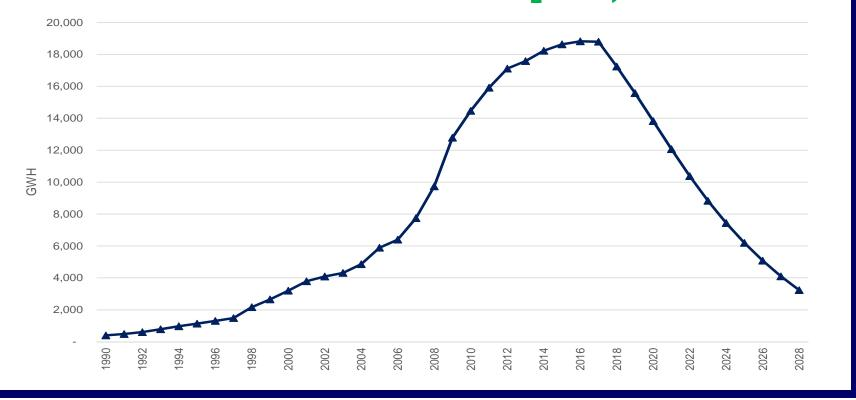
### Statewide Baseline End-User Natural Gas Demand

**Transition from actual historical to "normal"** weather creates significant jump in 2017





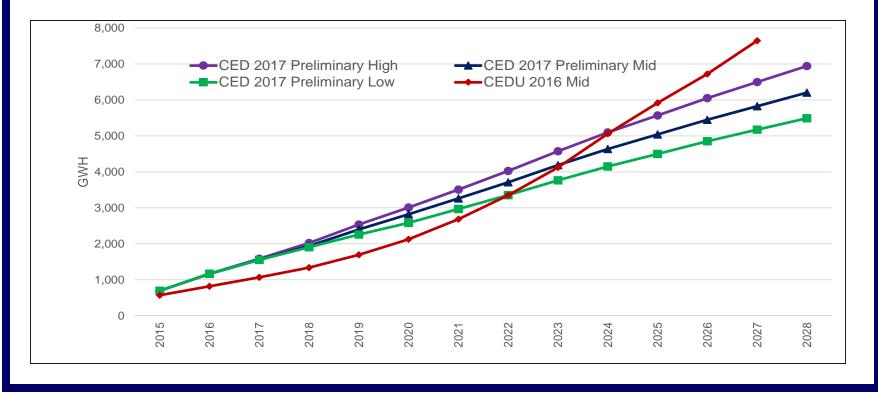
### Statewide Baseline Committed Efficiency Program Savings Reaches almost 19,000 GWH in 2017 (6.5% reduction in consumption)





### Statewide Light-Duty Electric Vehicle Consumption

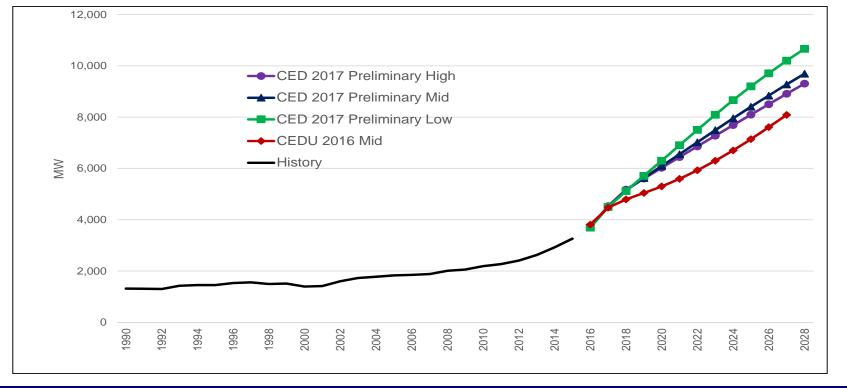
#### Around 1.7 million vehicles on the road in the CED 2017 Preliminary mid case in 2028





### Statewide Self-Generation Peak Impacts

#### CED 2017 Preliminary mid case around 1,200 MW higher than CEDU 2016 in 2027





## **Next Steps/Revised Forecast**



## **Efficiency and Self-Generation**

- With CPUC, develop AAEE estimates for IOUs, including 8760 load impacts for hourly load forecasting model
- Develop AAEE estimates for as many POUs as possible
- If feasible, incorporate other efficiency savings provided by the Efficiency Division
- Develop "uncommitted" PV impacts attributable to 2019 T24/ZNE



## **Light-Duty Electric Vehicles**

- DAWG meeting and other discussions dedicated to EV forecast methodologies and scenario development
- Involve JASC, including CARB, in establishing final EV scenarios
- Refine and improve EV usage estimates
- Complete work on EV charging profiles for incorporation into hourly load forecasting model



## **Hourly Load Forecasting Model**

- Complete 2017 version of model to project 8760 consumption loads for PG&E, SCE, and SDG&E TAC areas
- Incorporate hourly impacts of AAEE, EVs, PV, and residential time-of-use pricing for "net consumption" 8760 loads
- Account for "peak shift" in developing projected IOU annual peaks for revised forecast



## **Comments/Questions?**