DOCKETED		
<b>Docket Number:</b>	93-AFC-02C	
Project Title:	Compliance - Application for Certification SMUD's Proctor & Gamble Cogeneration Project	
TN #:	203734	
<b>Document Title:</b>	Data Response, Set 1B (Response to Emailed Cultural Resources Data Request)	
Description:	Addition of an Auxiliary Boiler and Associated Facilities, Procter & Gamble Project	
Filer:	Dale Rundquist	
Organization:	Sacramento Cogeneration Authority	
<b>Submitter Role:</b>	Applicant	
Submission Date:	2/24/2015 1:15:46 PM	
<b>Docketed Date:</b>	2/24/2015	

# Addition of an Auxiliary Boiler and Associated Facilities, Procter & Gamble Project

(93-AFC-2C)

Data Response, Set 1B (Response to Emailed Cultural Resources Data Request)

Submitted to the

**California Energy Commission** 

Submitted by

**Sacramento Cogeneration Authority** 

February 24, 2015

With Assistance from
CH2MHILL
2485 Natomas Park Drive
Suite 600
Sacramento, CA 95833

# Contents

Figure 12-11 Ceiling above Boiler 1B

Section	Pag	е
Introduction	1	
Cultural Resources (12)2		
Figures		
Figure 12-1	Location of Boiler 1B	
Figure 12-2	Boiler 1B	
Figure 12-3N	Boiler Room - North Elevation	
Figure 12-3S	Boiler Room - South Elevation	
Figure 12-3E	Boiler Room - East Elevation	
Figure 12-3W	Boiler Room - West Elevation	
Figure 12-4	Roll-up Door to be Removed	
Figure 12-5	Inside Entry Door	
Figure 12-6	Inside Entry Door & Left-side of Roll-up Door	
Figure 12-7	Boiler Work Area	
Figure 12-8	Boiler Work Area	
Figure 12-9	Ceiling above Boiler 1B	
Figure 12-10	Ceiling above Boiler 1B	

## Introduction

Attached are the Sacramento Cogeneration Authority's (SCA) responses to the California Energy Commission (CEC) Staff's Cultural Resources data requests emailed on February 5, 2015 for the SCA Procter & Gamble Petition to Amend (93-AFC-2C).

Graphics are numbered in reference to the data request number. For example, the first figure used in response to Data Request 12 is Figure 12-1, and so on.

FEBRUARY 24, 2015 1 INTRODUCTION

### **Cultural Resources**

### Data Request:

12. Cultural staff needs to see photographs of the "Old Boiler House" at the old Campbell's Soup facility. The photographs will need to be all elevations of the building, the roll-up door, the interior and the roof. Photographs will need to include all areas where work will be required to remove the Boiler 1B as outlined in the Data Response to Data Requests 5 and 6, found on pages 3 and 4 of the Data Responses.

Or could a site visit be arranged at the old Campbell Soup facility so staff could see the above information firsthand?

Response: An aerial photograph showing the location of the building in which Boiler 1B is located at the former Campbell Soup facility is provided as Figure 12-1. A photo of Boiler 1B inside the building, in its current location, is provided as Figure 12-2. Photos showing the building elevation are provided as Figure 12-3N (north elevation), Figure 12-3S (south elevation), Figure 12-3E (east elevation), and Figure 12-3W (west elevation). Figure 12-4 shows the exterior of the roll-up door and side entrance door that will be removed. Figure 12-5 and 12-6 are interior photos of the entrance door and adjacent roll-up door. Figures 12-7 and 12-8 are photos of the working area around the boiler. Figures 12-9 through 12-11 are photos of the ceiling area above Boiler 1B.

After reviewing these photos, please let us know if you would like us to arrange a site visit.

FEBRUARY 24, 2015 2 CULTURAL RESOURCES



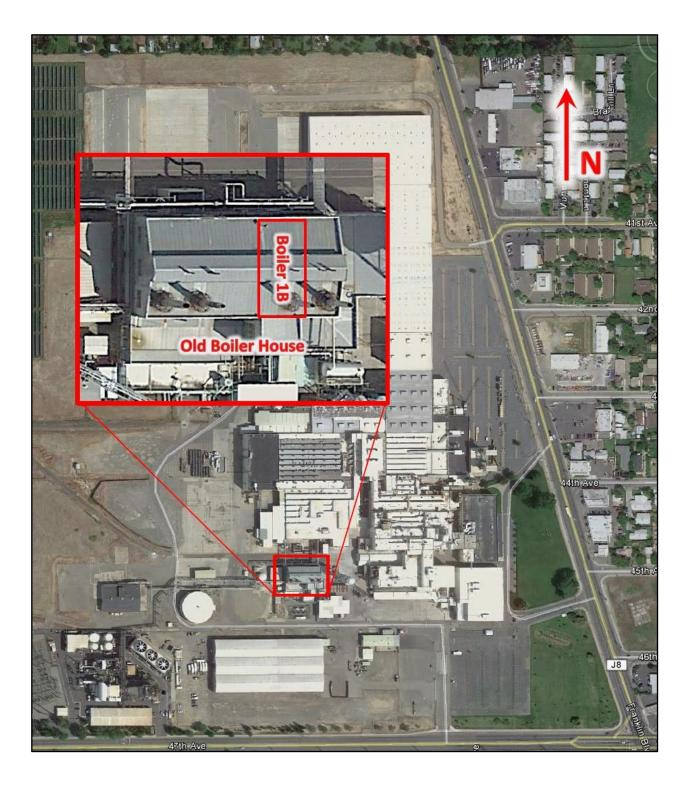


Figure 12-1. Location of Boiler 1B




Figure 12-2. Boiler 1B



Figure 12-3N. Boiler Room - North Elevation



Figure 12-3S. Boiler Room - South Elevation



Figure 12-3E. Boiler Room - East Elevation



Figure 12-3W. Boiler Room - West Elevation




Figure 12-4. Roll-up Door to be Removed



Figure 12-5. Inside Entry Door




Figure 12-6. Inside Entry Door & Left-side Roll-up Door




Figure 12-7. Boiler Work Area




Figure 12-8. Boiler Work Area




Figure 12-9. Ceiling Above Boiler IB




Figure 12-10. Ceiling Above Boiler




Figure 12-11. Ceiling Above Boiler IB