DOCKETED			
Docket Number:	17-IEPR-03		
Project Title:	Electricity and Natural Gas Demand Forecast		
TN #:	220516		
Document Title:	Presentation - 2016 Electric Vehicle Geographic Forecast Methodology		
Description:	8.3.17 Presentation by Scott Shepard of Navigant		
Filer:	Raquel Kravitz		
Organization:	Navigant		
Submitter Role:	Public		
Submission Date:	8/2/2017 12:58:15 PM		
Docketed Date:	8/2/2017		

2016 ELECTRIC VEHICLE GEOGRAPHIC FORECAST METHODOLOGY

NATIONAL SALES FORECAST AND SUB-NATIONAL DISAGGREGATION METHOD

Scott Shepard

AUGUST 3, 2017



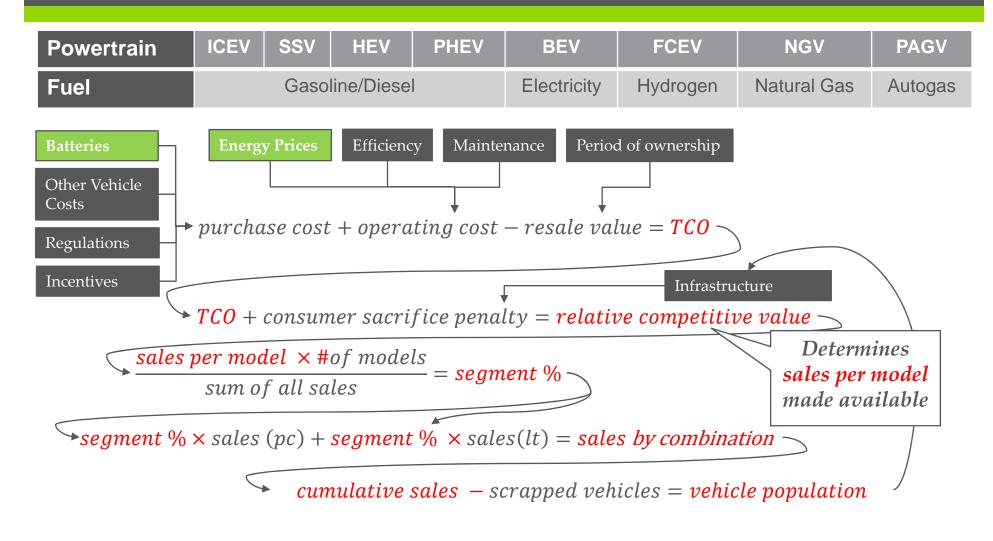
AGENDA

- 1. Technology Competition Model
- 2. State Disaggregation

TECHNOLOGY COMPETITION MODEL

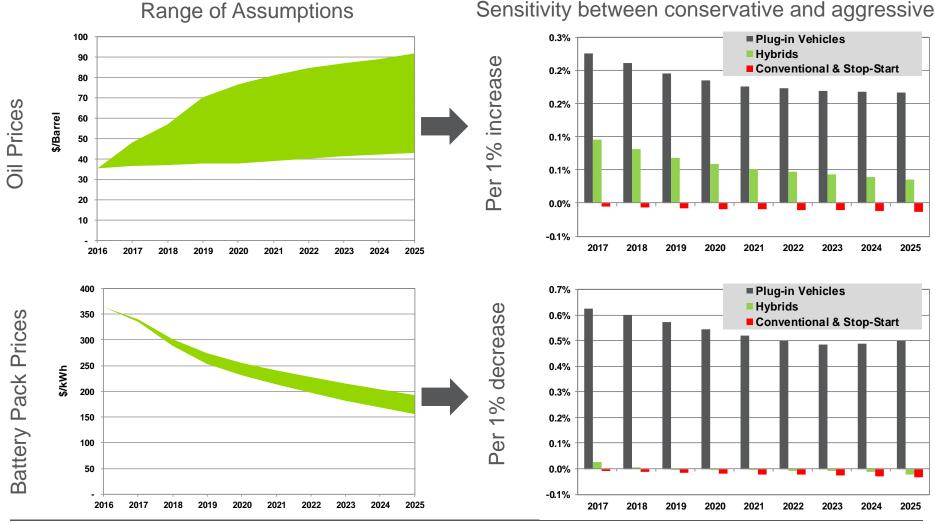
12 POWERTRAIN-FUEL COMBINATIONS

IN TWO SEGMENTS: PASSENGER CAR (PC) AND LIGHT TRUCK (LT)



3 / ©2017 NAVIGANT CONSULTING, INC. ALL RIGHTS RESERVED

TECHNOLOGY COMPETITION MODEL MAJOR UNCERTAINTY PARAMETERS AND SENSITIVITIES



Sensitivity between conservative and aggressive

/ ©2017 NAVIGANT CONSULTING, INC. ALL RIGHTS RESERVED 4

NAVIGANT

TECHNOLOGY COMPETITION MODEL

OTHER MAJOR UNCERTAINTY PARAMETERS

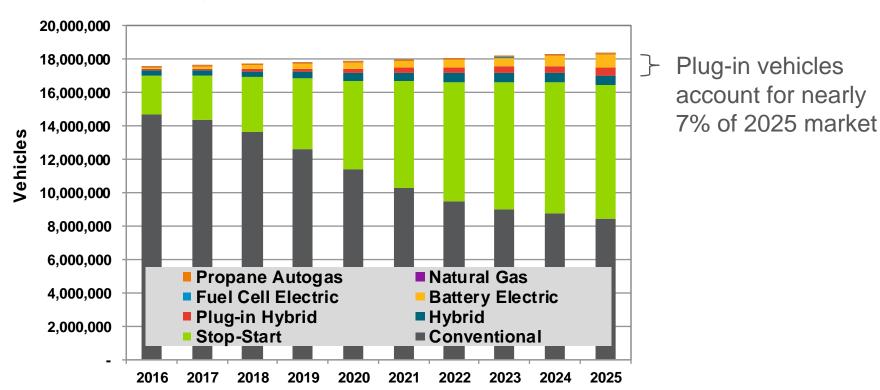
Parameter	Possible deviation from assumption	Impact of possible change	Sensitivity of possible change
Federal Tax Credits	Low	Total Cost of Ownership	High
Sub-National Stakeholder Interventions	High	Total Cost of Ownership	Low (at national level) High (where enacted)
Fuel Efficiency and Emissions Regulations	Medium	Total Cost of Ownership Vehicle Availability	High
Automaker Support and Vehicle Availability Timeline	High	Vehicle Availability	High
Automated Vehicle System Deployments	High	Overall market	Low

5 / ©2017 NAVIGANT CONSULTING, INC. ALL RIGHTS RESERVED



TECHNOLOGY COMPETITION MODEL

PLUG-IN VEHICLE SALES GROW FROM 160,000 IN 2016 TO OVER 1.24 MILLION BY 2025



Vehicle Sales by Powertrain, United States: 2016-2025

(Source: Navigant Research)



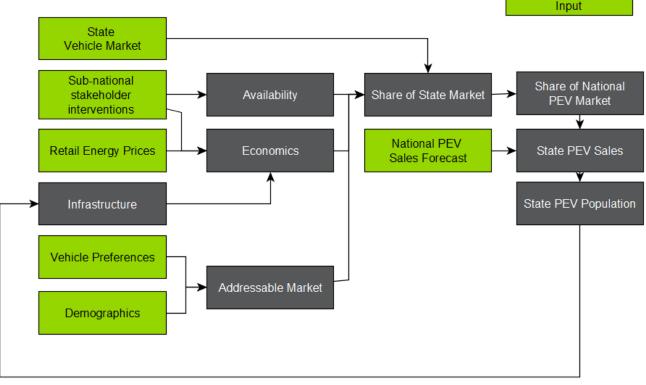
STATE LEVEL DISAGGREGATION

CONSUMER VEHICLE PREFERENCES AND DEMOGRAPHICS INTRODUCED

Attributes particular to California relative to other states:

- Aggressive stakeholder interventions
- Low vehicle capability requirements
- High vehicle availability and consumer awareness

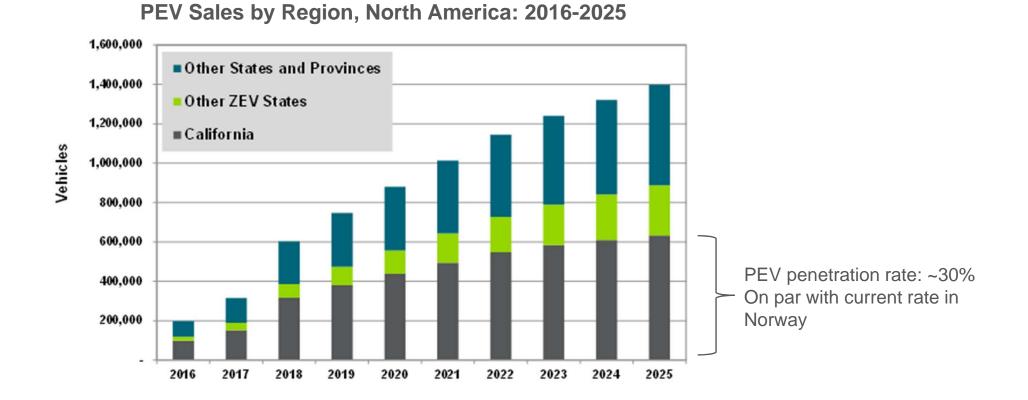
Mid-stream Calculation





STATE LEVEL DISAGGREGATION

CALIFORNIA CONTINUES TO ACCOUNT FOR VAST MAJORITY OF THE NORTH AMERICAN MARKET



8



Q&A

9 / ©2017 NAVIGANT CONSULTING, INC. ALL RIGHTS RESERVED

